













Product Catalog

Experience a safer and more open world

ASSA ABLOY Applications Key Systems

Corbin

Table of Contents


Designing Master Key Systems 3
Key Wizard [®] 4
How to Order Cylinders 5
Cylinder and Key Stamping 6
Temporary Access 7
Conventional Cylinders 8
Interchangeable Core14
Security17
Master Ring 19
Pyramid21
Bump Resistant Cylinders 28
Key Blanks 29
Keyways 31
Mortise Cylinder Cams
Cylinder Accessories
Plug Diameters/Quick Codes 44
Service Equipment
Policies and Procedures 50
How to Establish Key Systems 51

Applications

To provide the desired level of security, even the finest architectural hardware requires a properly designed and maintained master key system.

The keying system is the "software" of a building's security. As shown in the schematic below, it turns each hardware product into an access control device.

The choice of cylinder mechanism must be planned together with the keying system. The variety of mechanisms available from Corbin Russwin offers the right balance of security, convenience and expansion capability for every job.



www.corbinrusswin.com

Experience a safer and more open world Key Systems.2

Designing Master Key Systems

Cylinders and Keys

Key Systems

Step 1

- Determine the type of locking system
- Conventional "open & restricted keyways" Not contract controlled
- Patented locking system
 - A notice of acceptance will be required between Corbin Russwin and Owner
 - Factory-based system
 - Key blank distribution restrictions are in place
- Security (secondary locking mechanisms, example: Pyramid Security)
- High security (same as Security plus UL437 – example; Pyramid High Security)
- Standalone access control locking devices (at door wiring, example; Access 800)
- To facilitate multiple users through common doors
- Integrated locking systems (hard wired into access control systems)

Step 2

Establish the level of the master key system. The higher the level the less secure.

- Level two "Simple Master Key system" Change key, and master key only
- Level three "Grand Master Key system" Change key, master key, and Grand Master Key
- Level four "Great Grand Master Key system"
 - Change key, master key, Grand Master Key, and Great Grand Master Key
- Levels higher than four are not recommended for security reasons
 - With more levels, additional master pins in each chamber of the cylinder would be required, and with the additional master pins the possibility of unauthorized key interchanges could occur

See pages 50-52 on How to Establish Key Systems.

Step 3

Establish key hierarchy, key issuing policies and procedures, and administrative disciplines.

- Who, if anyone is authorized to carry the top master key?
- Who carries master keys and change keys? Does every employee receive a key?
- What disciplinary action(s) is being put in place for violations?
 - Fines or Deposits
- > Lost keys Copyright @ 2001-2020, ASSA ABLOY Access and Egress Hardware Group, Inc. All rights reserved. Reproduction in whole or in part without the express written permission of ASSA ABLOY Access and Egress Hardware Group, Inc. is prohibited. Patent pending and/or patent www.assaabloydss.com/patents

- > Keys not returned
- Will there be a key receipt required? > Where will that be kept?
- Who is the systems administrator? - Authorized to purchase
 - Responsible for Key Control Administration
- Who is the Key Control Administrator? - Maintain key control software &
- all transactions

Step 4

System Layout

- Helpful Hints
 - KISS "Keep It Simple System" Do not use the term sub-master (not unless it's level 6 and higher)
- Lowest level possible
- Key to the building security objectives NOT to the people
 - Determine if the system is to be designed for Security or Convenience
- No cross keying, especially with patented locking systems and higher
- Key alike within master key groups as much as possible
- Avoid top-heavy systems (example; few change keys used under masters)
- Has the right function of lockset been selected?
 - Storeroom vs. Classroom vs. Entry
 - Single cylinder vs. double cylinder > If double cylinder, how is the
 - inside cylinder to be keyed?
- Provide adequate guantity of keys
- Top Level Master keys: Quantity should be limited to absolute minimum required.
- Master keys: Quantity should also be limited to only amount required.
- Change keys per key set and/or per keyed alike sets
- Special operating keys
- > Control keys: A Control key is as important as a top level Master key in a removable core system and quantities should therefore be limited to minimum required.

Separate the internal departments into sectors, example are:

- Perimeter
- Including all exterior doors, roof surfaces, gates and fences, and adjacent buildings.
- Operations
 - Sensitive areas crucial to daily operations, such as plant engineering, security and mechanical operations.
- Management
 - Areas that are vital for daily business activities, primarily human resources,

administration, executive offices, IT, sales, and accounting.

- Services
 - Areas that provide employees and visitors with services, such as restrooms, medical treatment areas, housekeeping, food service, retail (unless it's a leased outside source).
- Unique Applications
 - Door openings requiring access control hardware where key override is required, or any other special application which would be unique.
- Tenants
- Any tenants that are not part of the building.

Step 5

Servicing & Maintenance

- In-house or outside locksmith
 - Ensure proper training
- Establish key cutting log -
- Establish service request procedures
- Service equipment - Key kit
 - Code cutter that complies with systems depths & spacing specifications
 - Locksmithing tools, fixtures & accessories
- Establish stock levels & requirements to avoid misuse of multi-section key blanks
 - Additional cylinders ready for emergencies
 - Additional key blanks (of all keyways)
- Who or where are the key blanks going to be kept?
- Who is authorized to cut keys? What form of work order will be used to authorize cutting of keys?
 - Who will sign the work order?
 - What records will be kept & where?
- What type of reports will be required?
 - Overdue keys
 - _ Miss-cut keys
 - > Who receives the reports?
- Once a key has been cut, what instructions are given to the recipient? Key receipt recommended
- Ensure that all transactions are recorded by the Key Control Administrator
- ENFORCEMENT FROM THE START! SUPPORT AND BACK THOSE WHO ARE RESPONSIBLE FOR MAINTAINING AND SERVICING THE SYSTEM.

RGSSWIR ASSA ABLOY Key Wizard® Key Systems

Key Management Software

Advantages

A key management software program is essential for any type of organization. Keeping track of the key holders in a master key system is critical for maintaining key control and ensuring the security and integrity of the system. *Key Wizard* by Corbin Russwin was designed to provide a user-friendly tool for facility end users to track detailed information concerning their keying system. It offers improvements over existing key management software by utilizing clutter-free and easily navigated screens. This system uses a Microsoft® Outlook[®] type of layout.

Key control for a facility is maintained by adopting a complete system of policies, procedures, record keeping and specialized products. A comprehensive key management software program is one aspect of a complete key control system.

Key Wizard by Corbin Russwin provides the facility with accurate information concerning keys, key holders, hardware locations, master key systems, overdue keys and maintenance service schedules, all of which can be customized.



Features:

- Free technical support and free software upgrades for one year
- Customized query, report and search capability
- Comprehensive hardware listings for door locations
- Displays key holder photos and signatures for verification
- Clear, easy to read screens
- Automatic reminders for maintenance, back-ups and overdue keys
- Network and standalone versions available
- Accurate key symbol sorting
- Audit trail tracks changes made to keyholders
- Printing of door number labels to ensure proper cylinder installation
- Key authorization tracking

- Customized key receipts and authorization forms
- Tracking of loaned keys and key deposits
- Stores maintenance service history records
- Can manage multiple end users and multiple key systems for most manufacturers
- Importing of key systems, keyholders and locations
- Exporting of key systems and locations
- Global key search across multiple master key systems
- Multi-level password protection
- Download of key bittings to ITL9700 Code machine
- Pinning Calculators

Computer System Requirements:

- 500 MHz processor or greater
- Windows 98, 2000, ME, NT, XP, Vista, 7, or 10
- 64 MB RAM
- 70 MB hard disk space

Demo Version

Demo versions are available. Demos can be downloaded from the Corbin Russwin website at **http://www.corbinrusswin.com or www.keywizard.net**

How to Order:

All *Key Wizard* programs are licensed specifically to each facility end user. Special online ordering procedures apply. The following information is required for each system:

End User Facility Name End User Contact Individual Mailing Address Phone Number

Key Wizard Technical Support:

1-800-610-1706

ASSA ABLOY

How to Order Cylinders

Numbering Scheme Overview

Key Systems

C	R10	0	(0	_		118	-	A	\01	-	6	-	L4	_	Fir	nish x O	ptions*
	Cylinder T	уре	N	/ Iechan	nism		Function			Le	ngth			Ca	m		Pins	Keywa
CR10 CR11 CR12 CR13 CR14 CR15 CR16 CR20 CR21 CR22 CR23 CR24 CR25 CR26 CR27 CR28 CR27 CR28 CR29 CR30 CR33 CR35 CR36 CR37 CR42 CR46 CR47 CR46 CR47 CR46 CR47 CR80 CR85 CR86 CR87 CR230 CR37 CR230 CR30 CR30 CR37 CR22 CR24 CR47 CR42 CR46 CR47 CR46 CR47 CR46 CR47 CR46 CR47 CR46 CR47 CR46 CR47 CR46 CR47 CR46 CR47 CR46 CR47 CR46 CR47 CR46 CR47 CR46 CR47 CR47 CR47 CR47 CR47 CR47 CR47 CR47	Mortise Flex Head N Concealed Mortise Thumbturn Dummy Mc Access 3 M Access 3 M Knob/Lever Continenta Competitor Access 3 Co Knob/Lever Competitor Access 3 KI Access 3 Co KIL - AS Access 3 Co KIL - AS Access 3 Co KIL - AS Access 3 Ri Access 3 Ri Access 3 Ri Access 3 Ri Access 3 Ri Access 3 DI DL3200 - A Access 3 DI DL3200 - A Access 3 DI DL3200 - A Access 3 DI DL3200 - A Access 3 IC Access 3 IC Access 3 IC Access 3 IC	Shell Mortise ortise - AP ortise - AS ortise - AHS I Knob Knob/Lever mpetitor KkylL - AP K/KIL - AP K/KIL - AP K/KIL - AHS ompetitor mpetitor mpetitor Rim m - AP m - AS m - AHS Jication .3200 2200/ P .2200/ S .2200/ HS ly (LFIC) Core - AP Core - AHS	1 Se 2 Py 3 IC 4 SI 6 M 7 LF 8 IC 9 IC	tandard ecurity yramid 2 Pyram FIC Hou fIC Hou 4aster R FIC Hou 2 Comp ylinder 5 Securi ylinder	hid (LFIC) using Ring using blete (LFIC) ity	1 H 3 C 6 O 7 P 8 U	andard otel lassroom bsolete rossbar ED6 rramid Secu L IC Housing ccess 3	1 1 1 1 1 1 1 1 2 2 2 2 2 2 2 2 2 2 2 2 2	00 18 14 38 12 34 20 14 12 234 30 14 234 30 14 312 334 34 20 14 334 20 14 334 20 14 334 20 14 334 20 14 334 20 14 20 14 34 20 14 20 14 20 14 20 14 20 14 20 14 20 14 20 14 20 14 20 14 20 14 20 14 20 14 20 14 20 14 20 20 14 20 20 14 20 20 14 20 20 14 20 20 20 14 20 20 20 20 20 20 20 20 20 20	1" (25r 1-1/4" 1-1/4" 1-3/4" 2" (51 2-1/4" 2-3/4" 3" (76 3-1/4" 3-1/4" 3-3/4" ise Cyli 1-1/4" 1-3/4" 2-1/2" 1-3/4" 2-1/2" failpiect 5/8" (1 1-1/4" 1-3/4" 2-1/2" failpiect 5/8" (1 1-1/4" 1-3/8" 1-7/8" 1-7/8" 2" (51 2" (51) 3-1/2") 3-1/2"	(29 mm) (32 mm) (35 mm) (38 mm) (38 mm) (44 mm) (57 mm) (64 mm) (64 mm) (70 mm) (83 mm) (83 mm) (35 mm) (35 mm) (34 mm) (57 mm) (64 mm) (57 mm) (64 mm) (32 mm) (32 mm) (32 mm) (35 mm) (48 mm) 48 mm)	IC IC vertical IC IC	A01 A02 A03 A04 A05 A06 A07 A61 A62 A63 A64 A65 A92 A93	MR Straig Large MF Old MR 0 locks mai 5/93 Exit Grip Obsolete Corbin® 0	ite® MS Series <i>ite</i> 4070 Cloverlea Series Cloverlea de after 5 ght Short Short Cloverleaf de prior to Trim 01, 0	af- /93 - o 02 <s: 5 and</s: 	6 Standar 7	d 752 852 981 A DH N X Z Access : Pyramid

*For cylinder options, see pages 43-44

Finish						
Description	Specify					
Bright Brass	605					
Satin Brass	606					
Bright Bronze	611					
Satin Bronze	612					
Dark Oxidized Satin Bronze, Oil Rubbed	613					
Dark Oxidized Satin Bronze, Equivalent	613E					
Bright Nickel Plated	618					
Satin Nickel Plated	619					
Flat Black Coated	622					
Bright Chromium Plated	625					
Satin Chromium Plated	626					
Bright Stainless Steel	629					
Satin Stainless Steel	630					
Black Oxidized Bronze, Oil Rubbed	722					
Black Suede Powder Coat	BSP					
White Suede Powder Coat	WSP					

Copyright @ 2001-2020, ASSA ABLOY Access and Egress Hardware Group, Inc. All rights reserved. Reproduction in whole or in part without the express written permission of ASSA ABLOY Access and Egress Hardware Group, Inc. is prohibited. Patent pending and/or patent www.assaabloydss.com/patents.

Experience a safer and more open world Key Systems.5

Corbin 7

ASSA ABLOY

Cylinder and Key Stamping

VKC and CKC

Key Systems

Visual and Concealed Key Control

With these options, keys and/or cylinders are stamped with their respective keyset symbol, so lock mix-ups during installation or key mix-ups afterwards are less likely to happen – and easier to straighten out if they do. Lost keys are also easier to replace. The coded information on the cylinder tells you how the cylinder is keyed, thereby eliminating trial and error.

For example, the symbol AA1 shown in the illustration identifies the lock to be operated by grand master key A, master key AA and change key AA1. Upon written authorization from the building owner to an authorized Corbin Russwin Distributor, a bitting list can be furnished for each job to translate the symbols into key bittings.

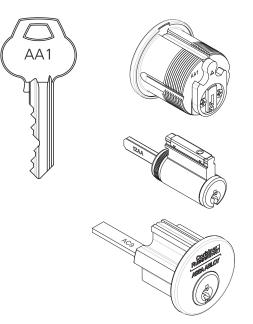
If a key is lost, it can easily be replaced by referring to the symbol on the cylinder and the bitting on the bitting list. VKC is not available on Security or Pyramid cylinders.

Visual Key Control (VKC) For Greater Convenience

The key symbol is stamped on the plug face or other visible portion of the front of the cylinder. (VKC is available on all keys, but not available on Security, CK4400 Series Lockset or Pyramid cylinders.)

Concealed Key Control (CKC) For Greater Security

For greater security, specify CKC on the cylinders. The key symbol is stamped in a concealed location, such as the rear of the cylinder. It is not visible to the general occupants of the building but can be accessed by authorized personnel upon removing the cylinder from the lockset.



The following codes and definitions have been established for specifying cylinder and key stamping:

Quick Code	Definition
VKC0	No keyset, registry number, keyway, nor bitting stamping on any keys. Includes master keys and change keys. (Keys will be tagged.)
VKC1	Master keys stamped with their keyset symbol and registry number. Change keys stamped with their keyset symbol and keyway.* (Standard for high security and security cylinders.)
VKC2	Master Keys stamped with their keyset symbol and registry number. Change keys stamped with their keyset symbol and keyway.* Cylinders stamped with their keyset symbol on the face of the plug. (Not available for high security or security cylinders.)
VKC3	Master Keys stamped with their registry number. Change keys stamped with their bitting, keyway* and system. Cylinders stamped with their keyset symbol on the face of the plug. (Not available for high security or security cylinders.
СКС2	Master keys stamped with their keyset symbol and registry number. Change keys stamped with their keyset symbol and keyway.* Cylinders stamped with their keyset symbol in a concealed location.
СКСЗ	Master keys stamped with their registry number. Change keys stamped with their bitting, keyway* and system. Cylinders stamped with their keyset symbol in a concealed location. (Not available for high security, or security cylinders.)

*Keyway will NOT be stamped on the keys for security or high security cylinders, nor restricted or protected keyways unless specifically requested as per the purchase order. (KB18, KB19, KB28 or KB90 series)

Temporary Access

Key Systems



Construction Master Keying

Construction Master Keying (CMK) is a Corbin Russwin keying option that provides the extra security needed in the transition from construction of a building or complex to completion.

The construction master key operates all Corbin Russwin cylinders while the building is under construction. Upon completion of the construction phase, it can be voided without removing the cylinders from the locks, simply by turning the change key in each cylinder. Construction master keying is not available for interchangeable core. Temporary cores are available for IC jobs that require construction keying.

The permanent master and change keys for the system are always packed and shipped separately, and the order must include the names and addresses of individuals to whom the construction, permanent master and change keys should be sent.

This feature is NOT available on interchangeable core, Access 3, Pyramid, or Security series cylinders.

SKD Caution

Unless otherwise specified, SKD sets will be construction master keyed. When construction master keying is established for SKD sets, Corbin Russwin issues a separate SKD CMK key as well as an SKD CMK Control key if required.

How to Order CMK

To order locksets and/or cylinders with the construction master key feature, the quick code CMK should be indicated as an option.

Temporary Construction Cores

Lockable

A secure method of construction keying for interchangeable core hardware is the use of temporary construction cores. Corbin Russwin recommends this method of construction keying for IC jobs.

Hardware is furnished with construction cores that are keyed alike to a combination unrelated to the permanent system's master key. When the building is turned over to the owner, the permanent cores are installed and the temporary construction cores can be returned to Corbin Russwin for credit. The IC temporary construction cores are available in red, blue and green. The color options enhance the user's ability to easily control access to different locations on a construction site, or identify different locations for specific keying applications.

How to Order Lockable

IC 6-pin with Red temporary construction core (Red), CT6R

IC 6-pin with temporary construction core (Blue), CT6B IC 6-pin with temporary construction core (Green), CT6G For 7-pin, use quick code, CT7

IC 7-pin with temporary construction core (Red), CT7R IC 7-pin with temporary construction core (Blue), CT7B IC 7-pin with temporary construction core (Green), CT7G For Pyramid, use quick code CTP.

Examples:

ML2051 x LSA x 626 x RH x CT6 CR1080 x 114 x A01 x 626 x CTP CL3355 x NZD x 626 x CT6B CR1080-114-A01 x 626 x CT6G Permanent cores must be ordered separately.

Disposable

Corbin Russwin offers two formats of disposable temporary cores. These cores do not require keys for their operation and no returns or credits are allowed.

Disposable cores are available for Corbin Russwin large format interchangeable core (LFIC) housings or for small format interchangeable core (SFIC) housings. Please note that Corbin Russwin does not provide permanently keyed SFIC cores.

How to Order Disposable

LFIC

For 6-pin, use quick code CT6D For 7-pin, use quick code CT7D For Pyramid, use quick code CTPD

Examples:

ML2051 x LSA x 626 x RH x CT6D CR1080 x 114 x A01 x 626 x CTPD Permanent cores must be ordered separately.

SFIC - Key-in-lever/knob locksets For 6- and 7-pin, use quick code CTSD

SFIC - Mortise Locks and Exit Devices-Rim Cylinders For 6-pin housing, use quick code CLS6 For 7-pin housing, use quick code CLS7

Conventional Key Systems

Mortise Cylinders

For use with all mortise locks and DL3000 Deadlocks. IC: page 15. Security: page 17. Master Ring: page 20. Pyramid: page 24.



Туре Length Cam Pins Keyway Finish CR1000 100 1" 605 (see pages (see page 40) 5 (1" length only) (5 pin only) 31-39) 118 1-1/8" A01 Cloverleaf 6 (standard) 606 (standard) (available for 7 114 1-1/4" A02 Straight 611 1-1/4"-3") 138 1-3/8" A03 Adams Rite® MS and 612 112 1-1/2" DL3000 Deadlock 613 134 1-3/4" A04 DL4000 Deadlock 622 200 2" A05 Adams Rite 4070 625 214 2-1/4" A06 Schlage[®] Cloverleaf 626 A07 DL4100 212 1-1/2" 629 A62 MR Straight / CR900 630 234 2-3/4" Series Mullion A92 Exit Grip Trim 01 & 300 3" 722 02 A93 Obsolete deadlocks: 314 3-1/4" Corbin[®] 610 Series and BSP Russwin® 1403 Series 312 3-1/2" WSP 334 3-3/4"

Flexible Head Mortise Cylinders

Use Flexible Head mortise cylinders only with sectional trim mortise locks. The head is spring-loaded to adjust for minor variations in door thickness. See page 20 for Master Ring



Concealed Shell Mortise Cylinders

Concealed shell cylinders are for mortise locks using "Plug Only to Show" escutcheon trim.

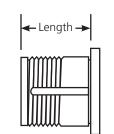
Туре	Length	Cam	Pins	Keyway	Finish
CR1100	100 1" (6-pin std.)	(see page 40)	6 (standard)	(see pages 31-39)	605
	118 1-1/8"	A01 Cloverleaf	7 (available for 1-1/4"- 1-1/2")		606
	114 1-1/4"	A02 Straight			611
					612
					613
					618
					619
					625
					626
					722
					BSP
					WSP
Turne	Loneth	Cam	Pins	Kerner	Finish
Type CR1200	Length 1001" (6-pin std.)	(see page 40)	5 (1" length only)	Keyway (see pages 31-39)	Finish 606
CIVIZOO	1001 (0-pin stu.)	(see page 40)	5 (Triengthoniy)	(see payes 31-39)	000

A01 Cloverleaf

A02 Straight

-	
0	
11/14	





1181-1/8"

1141-1/4"

138 1-3/8" 112 1-1/2"

Length is measured from behind the cylinder head to the end of the cam.

For cam illustrations and applications, see page 40.

Experience a safer and more open world Key Systems.8 Copyright © 2001-2020, ASSA ABLOY Access and Egress Hardware Group, Inc. All rights reserved. Reproduction in whole or in part without the express written permission of ASSA ABLOY Access and Egress Hardware Group, Inc. is prohibited. Patent pending and/or patent www.assaabloyds.com/patents.

6 (standard)

7 (available only for

1-1/4" - 1-1/2")

626

Mortise

Corbin 7 Russwin 72

Mortise

Conventional

Key Systems

Hotel Function Cylinders

Guest Key and all normal master keys have limited rotation to retract latchbolt only. Emergency Master Key (EMK) and display key turn 360° to operate deadbolt as well.

Cylinder for Obsolete Exit Device

For inside of obsolete Corbin[®] 3726 1/2 and 3727 1/2 and Russwin[®] 736 1/2 and 737 1/2 only. Cam rotation is limited by steel pins on back of shell.

Туре	Number	Remarks		
Standard	CR1001-114-A01	Cylinders are 6-pin. Display and		
Flexible Head	CR1101-118-A01	Emergency Master Keys are cut		
Concealed Shell	CR1201-114-A01	on 7-pin blanks		

Not available with D1, D2, L1, L2, 752, 852 or A Class keyways. Order with A91 cam to accept discontinued Russwin® "G" type long EMK.

Finishes: see Standard, Flexible Head and Concealed Shell Cylinder sections, page 8.

Application	Number	Remarks
Folger Adam [®] NS400 Series x LEK	CR1004-118-A02	Clockwise
Folger Adam NS400 Series x LEK	CR1005-118-A02	Counterclockwise

Finishes: 605, 606, 611, 612, 613, 625, 626, 629, 630, 722

1006-118-A02 (6-pin only)

Finishes: 605, 606, 611, 612, 613, 622, 625, 626, 629, 630, 722, BSP, WSP

Thumbturn Cylinders



Classroom function cylinders have a pin to block cam rotation in the locking direction. The pin may be installed on either side of the cam, depending on the hand of the door.

Suffix cam number to basic cylinder number. Example: 1300-118-A03									
Function	Length	Basic Number	A02 (147F77)	A03 (111F55)	A93 (281F27)				
	1"	CR1300-100-	•	•	N/A				
Standard	1-1/8"	CR1300-118-	•	•	•				
Standard	1-1/4"	CR1300-114-	•	•	N/A				
	1-3/8"	CR1300-138-	•	•	N/A				
	1"	CR1303-100-	N/A	•	N/A				
Classroom	1-1/8"	CR1303-118-	N/A	•	N/A				
Ciassiootti	1-1/4 "	CR1303-114-	N/A	•	N/A				
	1-3/8 "	CR1303-138-	N/A	•	N/A				

Finishes: 605, 606, 611, 612, 613, 622, 625, 626, 629, 630, 722, BSP, WSP

All 1300- and 1303- thumbturn cylinders are available with the M34 Option (Ergonomic Thumbturn)

Dummy Cylinders



 Number
 Length

 CR1400-118
 1-1/8"

 CR1400-114
 1-1/4"

 CR1400-138
 1-3/8"

These cylinders may be used to fill an opening left when mortise cylinder operation is no longer desired.

Finishes: 605, 606, 611, 612, 613, 622, 625, 626, 629, 630, 722, BSP, WSP

Corbin 7

ASSA ABLOY

Conventional

Component (Key-in-Lever/Knob)

Key Systems

Component Cylinders Finishes 606, 626

CR2000-0	031, 033, 034	or 037 CR2000-038 CR	2000-052	CR2000-044	CR2000-051	CR2000-031H
Туре	Tailpiece	Series	Lever (Plug diameter)	Knob (Plug diameter)	Tailpiece Part Number (Length) 6-Pin	Tailpiece Part Number (Length) 7-Pin
	031	CL3100 Lever Trim	(.509")		778F778 (.692")	778F768 (.536")
	031H	CK4300		(.509")	778F778 (.692")	NA
	033	CL3300, CL3500, CL3800, CL3600 (June 2000 and after) Lever Trim - A6/N6/PR6	(.509")		622F308 (.950")	682F298 (.794")
	033H	G1055 ED Trim (Horizontal Tailpiece)		(.509")	622F308 (.950")	682F298 (.794")
	034	CL3400 (Lockset Series Obsolete) CL3600 (Prior to June 2000), A5/N5	(.509")		622F298 (1.106")	622F308 (.950")
CR2000	037	CL3700	(.509")		682F298 (.794")	NA
	057	СК4700		(.509")	0021230(.754)	
	038	CL3800 (Obsolete 1993-1997 model)	(.509")		596F898 (1.056")	NA
	039	CL3900	(.509")		680F608 (1.700")	NA
	039L	CL3900 (2", 2-1/4" Thick Doors)	(.509")		681F068 (1.950")	NA
	044	СК4400		(.509")	NA Separately	NA
	051	B2/G2/G3 ED Trim		(.552")	489F028 (.890")	NA
	052	UT5200/CK4200	(.552")	(.552")	No Tailpiece	NA

Note #1= For 7-pin version, suffix -7 i.e. 2000-033-7



Туре	Tailpiece	Series	Lever (Plug diameter)	Knob (Plug diameter)	Tailpiece Part Number (Length) 6-Pin	Tailpiece Part Number (Length) 7-Pin	Remarks
	031	CL3129	(.509")		775F958 (.808")	775F968 (.652")	Use CR2001-031-E8 for EMK Blank
CR2001	034	CL3329/CL3629 CL3429 (Lockset Series Obsolete)	(.509")		585F338 (1.046")	585F358 (.890")	Use CR2001-034-E8 for EMK Blank
	044	CK4429 (Straight Tailpiece)		(.509")	564F508 (.764")	NA	Use CR2001-044-E4 for EMK Blank
	052	CK4229	(.552")	(.552")	No Tailpiece	NA	Use CR2001-052-E4 for EMK Blank
	066	CK4429 (Twisted Tailpiece)		(.509")	574F128 (.835")	NA	Use CR2001-066-E4 for EMK Blank

Note #1= For 7-pin version, suffix -7, i.e. CR2000-033-7

Note #2= CR2003-044 used for CK4455 & CK4482 prior to August 1993



Туре	Tailpiece	Series	Lever (Plug diameter)	Knob (Plug diameter)	Tailpiece Part Number (Length) 6-Pin	Tailpiece Part Number (Length) 7-Pin	Remarks
CR2100	052	Ronde and Continental Knob (Obsolete)		(.552")	No Tailpiece	NA	Finishes 605, 606, 611, 612, 613, 625, 626

Corbin 7

ASSA ABLOY

Component (Key-in-Lever/Knob)

Conventional

Key Systems











CR2200-054



CR2200-003

Cylinders for Other Manufacturer's Products - 6-pin

Туре	Tailpiece	Series	Lever (Plug diameter)	Knob (Plug diameter)	Tailpiece Part Number (Length)	Tailpiece Orientation
		Alarm Lock DL2500 Series				
		Arrow [®] H Series Knobs and Levers				
	001-A21	Arrow Q Series Levers	(.552")	(.552")	444F748 (.813")	Vertical
		Sargent [®] 10 Line*				
		Schlage® D Series Levers				
	001-A22	Schlage AL and ND Series Levers	(.552")		461F108 (1.078")	Vertical
CR2200	002-A21	Schlage D Series Knobs		(.552")	444F748 (.813")	Horizontal
	002-A22	Schlage A Series Knobs (PLY, etc.)		(.552")	461F108 (1.078")	Horizontal
	002-A23	Schlage A Series Knobs (ORB, only)		(.552")	520F358 (1.328")	Horizontal
	003-A24	Lockwood® H Series Knobs (Enlarge Knob Hole)		(.552")	444F748 (.813")	Vertical
	008	Sargent 7,8,9 Line (Enlarge Knob Hole)		(.552")	NA	
	054	Yale® 5400, 6200 Knobs Only (Enlarge Knob Hole)		(.552")	NA	
	076	Sargent 7600 Integralock (Enlarge Knob Hole)		(.552")	NA	

*Or order Sargent 10 Line locks with 30 prefix.

Cylinders with Other Manufacturer's Keyways - 6-pin

Туре	Tailpiece / Keyway	Series	Lever (Plug diameter)	Knob (Plug diameter)	Tailpiece Part Number	Remarks
	031-C	CL3100	(.509")		778F788 (.710")	Schlage C Keyway
	031-LA	CL3100	(.509")		778F788 (.710")	Schlage LA Keyway
	033-C	CL3300/CL3600 (June 2000 and after) ED8200/ED8400	(.509")		622F328 (1.106")	Schlage C Keyway
	033-LA	CL3300/CL3600 (June 2000 and after) ED8200/ED8400	(.509")		622F328 (1.106")	Sargent LA Keyway
CR2400	034-C	CL3400 (Lockset Series Obsolete) CL3600 (Prior to June 2000)	(.509")		682F398 (0.950")	Schlage C Keyway
	034-LA	CL3400 (Lockset Series Obsolete) CL3600 (Prior to June 2000)	(.509")		682F398 (0.950")	Sargent LA Keyway
	037-C	CL3700	(.509")			Schlago C Konney
	057-C	CK4700		(.509")	685F098 (0.794")	Schlage C Keyway
	039-C	CL3900	(.509")		616F208 (1.700")	Schlage C Keyway
	039-LA	CL3900	(.509")		616F208 (1.700")	Sargent LA Keyway

Conventional

Component (Key-in-Lever/Knob/Dead Bolt)

Key Systems

Cylinders for Other Manufacturers' Products (.552" Plug Diameter) - 6-pin

Туре	Tailpiece	Series	Plug Diameter	Tailpiece Part Number (Length)	Remarks
CR4200	002-A47	Adams Rite® 4025 Pull	(.552")	146F788 (0.968")	Cylinder Only
	003-A47	Adams Rite 4025 Pull	(.552")	146F788 (0.968")	Cylinder and Housing





CR4200-003-A47

CR4200-002-A47

DL2200/DL3200 Deadbolts Cylinder (.509 Plug Diameter)

Cullinden Turre	Function	1-3/8" or 1-3/4	4" (Standard)	2" or 2-1/4"		
Cylinder Type	Function	Cylinder	Tailpiece	Cylinder	Tailpiece	
6-Pin	11, 13, 17	CR4400-134-A51	753F768	CR4400-134-A51	753F768	
0-210	12	CR4400-134-A52	753F778	CR4400-214-A52	753F788	
7 Die	11, 13, 17	CR4400-134-A51-7	753F768	CR4400-134-A51-7	753F768	
7-Pin	12	CR4400-134-A52-7	753F778	CR4400-214-A52-7	753F788	

Corbin Z

Rim

Conventional



Rim Cylinders

For use with exit devices and exit device trim.



Туре	Tailpiece Length	Pins	Keyway	Finish
CR3000	 5/8" 955 and 959 Trims 1-3/8" M61 & M62 option for ED8200 and obsolete ED9200 exit device alarms 200 2" (std. door) 200N 2" ED4000/ED5000 Night Latch Function 200V 2" vertical tailpiece 312 3-1/2" (thick door) 312V 3-1/2" vertical tailpiece Tailpiece Orientation std. = Horizontal V = Vertical 	6 (standard) 7	(see pages 31-39)	605 606 611 612 613 622 625 626 629 630 722 BSP WSP

Rim Thumbturn



Туре	Tailpiece Length	Pins	Keyway	Finish
CR3300	138 1-3/8" 200 2" (std. door)	N/A	N/A	605 606 611 612 613 622 625 626 629 630 722 BSP WSP

Copyright @ 2001-2020, ASSA ABLOY Access and Egress Hardware Group, Inc. All rights reserved. Reproduction in whole or in part without the express written permission of ASSA ABLOY Access and Egress Hardware Group, Inc. is prohibited. Patent pending and/or patent www.assaabloyds.com/patents.

Experience a safer and more open world Key Systems.13

Interchangeable Core

Key Systems

Fast changeover - new security in seconds!

Options:

- 7-Pin
- VKC (Visual Key Control)
- CKC (Concealed Key Control)
- Restricted/Protected Keyways
- Pyramid



Interchangeable Core

Advantages

Rekeying can be done by non-technical personnel without removing hardware from the door. When used systemwide, IC provides tremendous rekeying convenience.

When planned from the inception of a system, IC cylinders can be integrated with conventional cylinders.

Applications

IC is recommended for virtually all types of keying systems, such as office buildings, hotels, schools, hospitals and universities. When used in exit devices and other installations which are labor intensive to rekey, IC saves time and money over the life of the building.

Operations

All operating keys (change, master, grand master) operate the lock normally. To rekey, use the special control key. The control key operates at a separate shear line in certain chambers within the core. Only the control key is required to remove and install a core.

Cores

6-pin standard; 7-pin, security and Pyramid optional. Two nickel silver change keys furnished standard per core. Control keys only furnished when ordered. IC Cylinders are not available keyed random.

Key Control

Corbin Russwin cores are available with protected and restricted keyways, patented keyways, security and Pyramid to deter unauthorized key duplication. No orders for patented protected keys, security or Pyramid keys will be shipped for a keying system without a letter of authorization from the end user.

Construction Keying

Temporary cores are available for IC jobs that require construction keying.

Core Marking

Concealed Key Control (CKC) is available for all Corbin Russwin cores. Visual Key Control (VKC) is available for conventional cores, but not for security or Pyramid cores.

Ordering IC Locksets and Exit Devices

For specific product availability and Quick Codes for cylinder options, see "How to Order" in each catalog section.

Corbin Z

How to Order

Interchangeable Core

Key Systems

Interchangeable Core Mortise

Core	CR10 8	0 – ·	114 – A01 –	6 – L4	Keyway	X Finish*	Finish x Option
 Pyramid SFIC Housing Only (No Core) IC complete cylinder (LFIC) Security (6-Pin only) LFIC Housing only (no core) 	 0 Standard 1 Uses - E1suffix for EMK blank Hotel 1-3/8" with A01 cam only. 7 Pyramid Security 	114 1-1/4" 138 1-3/8" 112 1-1/2" 134 1-3/4" 200 2" 214 2-1/4" 212 2-1/2"	(see page 40) A01 Cloverleaf A02 Straight A03 Adams Rite® MS and DL3000 Deadlock A04 DL4000 A05 Adams Rite 4070 A06 Schlage® Cloverleaf A07 DL4100 A62 MR Straight / CR900 Series Mullion A92 Exit GripTrim 01 & 02 A93 Obsolete deadlocks: Corbin® 610 Series and Russwin® 1403 Series	6 (standard) 7 (Not available for 1-1/4", 1-3/8" LFIC and 1-1/4" SFIC housings)	(see pages 31-39)	605 606 611 612 613 622 625 626 629 630 722 BSP WSP	 CT6R IC 6-pin with temporary construction core (Red) CT6B IC 6-pin with temporary construction core (Blue) CT6G IC 6-pin with temporary construction core (Green) CT7R IC 7-pin with temporary construction core (Red) CT7B IC 7-pin with temporary construction core (Blue) CT7G IC 7-pin with temporary construction core (Green) CT6D 6-pin LFIC Disposable CT7D 7-pin SFIC Disposable CT7SD 7-pin SFIC Disposable

Interchangeable Core Rim

	G	CR30 8 0	- 178	_	6 –	L4 x	Finish	x	Option
Core	Function	Tailpiece Length	Pins	Keyway	Finish*		ſemporary (Core] ,
 Pyramid SFIC Housing Only (No Core) IC complete cylinder (LFIC) Security (6-Pin only) Housing only (no core) 	0 Standard 7 Pyramid Security	058 5/8" 114 1-1/4" M61 & M62 option for ED8200 and obsolete ED9200 exit device alarms 178 1-7/8" (std. door) 178V 1-7/8" vertical tailpiece 318 3-1/8" (thick door) Tailpiece Orientation std Horizontal V Vertical (Not Available for 114 length)	6 (standard) 7	(see pages 31-39)	605 606 611 612 625 625 626 629 630 722 BSP WSP	CT6B IC 6-pin wit CT6G IC 6-pin wit CT7R IC 7-pin wit CT7B IC 7-pin wit	Disposable Disposable Disposable Disposable	onstructior onstructior onstructior onstructior	n core (Blue) n core (Green) n core (Red) n core (Blue)

*All plugs and shells for LFIC cylinders are provided in 606 or 626. Housings are provided in the finish of the lock hardware order

Corbin 7

ASSA ABLOY

Interchangeable Core

How to Order

Key Systems

Core Only



Description	Number	Remarks	EMK Blank
6-pin for CL3129	CR8001-031	Hotel indicator pin	E8 Suffix
7-pin for CL3129	CR8001-031-7	Hotel indicator pin	E8 Suffix
6-pin standard	CR8000	Set to hotel mortise EMK	N/A
6-pin standard	CR8000EMK	-E1 suffix	
Security	CR8010EMK	Set to hotel mortise EMK	N/A
Security	CR8010		-E1 suffix
7-pin	CR8000-7	Hotel indicator pin	N/A
6-pin for CL3329, CL3629	CR8001-034	Hotel indicator pin	-E8 suffix
7-pin for CL3329, CL3629	CR8001-034-7	Hotel indicator pin	-E8 suffix
6-pin for CK4229	CR8001-042	Hotel indicator pin	-E4 suffix
Security for CK4229	CR8011-042		-E4 suffix
Pyramid High Security	CR8020		N/A
Pyramid Security	CR8027		N/A

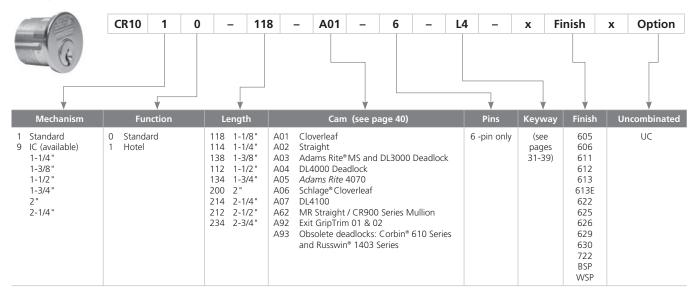
Specify Keyway Finishes: 606 & 626 only

Uncombinated cores: Specify "UC". Keys not provided. Not applicable for 8000EMK, 8010EMK

Corbin Russwin ASSA ABLOY

Key Systems

Standard Function Security Mortise



Special Function Security Mortise

Hotel Function Security Mortise

Change key and all normal master keys have limited rotation to retract latchbolt only. Emergency Master Key (EMK) and display key turn 360° for additional operation of deadbolt. EMK and display key requires 7-pin key blank for standard cylinders and -E1 suffix blank for IC cylinders.

Cylinder Number	Description
CR1011-114-A01*	1-1/4" Cloverleaf cam only
CR1091-138-A01	IC version 1-3/8"
CR1071-138-A01	IC housing only

 $\star 1011$ cylinder not available with D1, D2, L1 or L2 keyways

Cylinder Number	Cam
CR1012-114-A01	Cloverleaf cam
CR1012-114-A02	Straight cam
CR1012-114-A03	DL 3000 Series Adams Rite [®] MS cam
CR1012-114-A04	DL4000 Series Deadlock
CR1012-114-A05	Adams Rite 4070
CR1012-114-A93	Obsolete 610/1403 Deadlock

Cylinder Number	Change Key	Cam
CR1014-118-A02	Clockwise	Straight
CR1015-118-A02	Counter- Clockwise	Straight

Folger Adam[®] NS400 Series x LEK uses A02 cam version.

Corbin 7 ASSA ABLOY

Security Cylinders (Inactive - For Existing Systems only)

Key Systems

Security Rim CR3 0 1 0 200 L4 Finish 6 Option х х Function Uncombinated Mechanism **Tailpiece Length** Pins Keyway Finish 1 Standard 0 Standard For 3010 Only For IC UC 6-pin (see pages 605 9 IC only 28-36) 606 Standard 114 1-1/4" M61 & M62 138 1-3/8" M61& M62 611 option for ED8200 option for ED8200 and 612 obsolete ED9200 exit and obsolete 613 ED9200 exit device device alarms 613E alarms 622 200 2" (Std. door) 178 1-7/8" (Std. door 625 626 200V 2" vertical tailpiece 178V 1-7/8" vertical tailpiece 629 312 3-1/2" (thick door) 318 3-1/8" (thick door) 630 Interchangeable Core 312V 3-1/2" vertical **BSP** tailpiece WSP Security Cores Only EMK Blank Description Core Number Remarks Standard CR8010 N/A For 1091 CR8010 EMK Set to hotel mortise EMK -E1 suffix CR8011-042 -E4 suffix For CK4229 Hotel indicator pin Specify Keyway. Available uncombinated, except CR8010EMK. Finishes: 606 & 626 only Lockset **Cylinder Number** Key-in-Knob/Key-in-Lever CL3100 CR2010-031 CL3300, CL3500, CL3800, CL3600 Series (June 2000 and after) CR2010-033 CR2010-033H G1055 exit device knob trims CL3300, CL3600 Series (Prior to June 2000) CR2010-034 CL3800 Series (obsolete 1993-1997 model) CR2010-038 CL3900 Series CR2010-039 CL3900 Series (2", 2-1/4" Thick Door) CR2010-039L B2, G2 Exit Device Knob Trim CR2010-051 CK4200 and UT5200 Series CR2010-052 CK4229 Hotel Function CR2011-052 CK4300 Series CR2010-031H Specify Keyway. Available uncombinated. Use -E4 suffix for EMK blank. Finishes: 606, 626 DL2200/DL3200 Deadbolts Cylinder 1-3/8" or 1-3/4" (Standard) 2" or 2-1/4" Function Cylinder Cylinder Tailpiece Tailpiece 11, 13, 17 CR4410-134-A51 753F768 CR4410-134-A51 753F768 12 CR4410-134-A52 753F778 CR4410-214-A52 753F788 Other Manufacturers' Products Vertical Tailpiece Horizontal Tailpiece Alarm Lock DL2500 Series CR2210-001-A21 Schlage D Series Knobs CR2210-002-A21 Sargent 7, 8, 9 Line Yale® 5400, 6200 Knobs Arrow[®] H Series Knobs & Levers CR2210-002-A22 (enlarge knob hole) (enlarge knob hole) CR2210-001-A21 Schlage A Series Knobs (PLY, etc.) CR2210-008 CR2210-054 Arrow Q Series Levers CR2210-001-A21 Schlage A Series Knobs (ORB, only) CR2210-002-A23 Sargent® 10 line (Enlarge lever hole)* Available Uncombinated. Finishes: 606, 626 CR2210-001-A21 Schlage® D Series Levers CR2210-001-A21 Schlage AL and ND Series Levers CR2210-001-A22

(enlarge knob hole) *Or order Sargent 10 Line locks with 30 prefix.

CR2210-003-A24

Experience a safer and more open world

Lockwood H Series Knobs

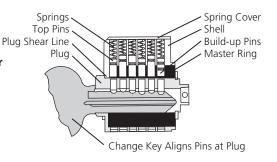
Features and Benefits

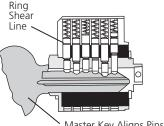
ASSA ABLOY

Master Ring

Key Systems

- Greater master keying capacity
- Superior keying flexibility
- Greater security in each cylinder





Master Key Aligns Pins at Ring

Advantages

6-pin Master Ring keying systems offer keying capacity similar to 7-pin conventional cylinder systems.

There is, however, far greater flexibility for asymmetrical keying systems, because change key combinations do not require any direct relationship to those of master keys. In conventional systems, combinations not needed under a given master key cannot be used elsewhere in the system. In master ring, they can. This frees thousands of combinations for use anywhere within a master ring system.

Since the master keys all have their own shear line, fewer master pins are used, increasing cylinder security. This security enhancement reduces the chances of cylinders being manipulated by stray keys. It also hinders surreptitious entry by picking and impressioning.

When planned from the inception of a keying system, conventional cylinders may be integrated into specific parts of a Master Ring system for areas where the required hardware does not accommodate the large Master Ring cylinders.

Applications

Corbin Russwin Master Ring cylinders are especially recommended for installations which require large and complicated keying systems, such as hospitals and universities.

Field Serviceability

Corbin Russwin Master Ring cylinders are fully field serviceable.

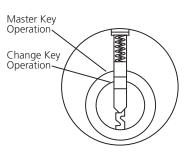
Note: Master Ring cylinders are not available uncombinated.

Key Control

Restricted and protected keyways are available.

Construction Master Keying

When planned from the inception of a keying system, construction master keying is available.



Operation

The change key rotates the cylinder plug only. Master keys operate at the master ring, which is a sleeve around the plug.

Cylinder Marking

Visual Key Control (VKC) and Concealed Key Control (CKC) are available for Master Ring cylinders.

Ordering Locksets and Exit Devices with Master Ring Cylinders

For specific product availability and Quick Codes for cylinder options, see "How to Order" in each catalog section.

Corbin Z

Master Ring Key Systems

How to Order

Standard Master Ring Mortise

(1-1/2 " diameter; .552 " diameter plug)



•	Туре	Length	Cam	Pins	Keyway	Finish
iq)	CR1060	100 1" (5-pin only)	(see page 40)	5 (1" length only)	(see pages 31-39)	605
5,		118 1-1/8"	A61 Cloverleaf*	6 (standard)		606
		114 1-1/4"	A62 Straight	7 (611
		138 1-3/8"	A63 Large Short	7 (Available 1-3/8" only)		612
		112 1-1/2"	A64 Large Long	1-5/8 Offiy)		613
		134 1-3/4"	A65 Cloverleaf			613E
		200 2"	(formerly 11A)			618
		214 2-1/4"				619
		212 2-1/2"	*A61 is for locks made			622
		234 2-3/4"	after 5/93; requires thumbturn hub			625
		300 3"	562F41-2			626
			50214112			722
						BSP
						\A/SP

Flexible Head Master Ring Mortise

(1-1/2" diameter; .552" diameter plug)



Туре	Length	Cam	Pins	Keyway	Finish
CR1160	100 1" (6-pin only)	(see page 40)	6 (standard)	(see pages 31-39)	605
	118 1-1/8"	A61 Cloverleaf*			606
	114 1-1/4"	A62 Straight			611
		A63 Large Short			612
		A64 Large Long			613
		A65 Cloverleaf			613E
		(formerly 11A)			618
					619
		*A61 is for locks made			622
		after 5/93; requires			625
		562F41-2			626
		5021112			722
					BSP
					WSP

Dummy Master Ring Mortise



Cylinder Number	Length
CR1460-118	1-1/8 "
CR1460-114	1-1/4 "
CR1460-138	1-3/8 "
CR1460-112	1-1/2 "
Finishes: 605, 606, 611, 612, 613,	618, 619, 622, 625, 626, 722

Master Ring Rim

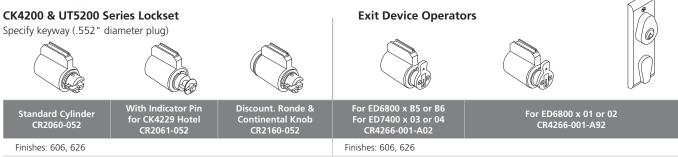
(1-1/2 " diameter; .552 " diameter plug)



Cylinder Number	Description
CR3060-200	Standard horizontal tailpiece
CR3060-312	Thick door, horizontal tailpiece
CR3060-200V	Vertical tailpiece
CR3060-312V	Thick door, vertical tailpiece

Finishes: 605, 606, 611, 612, 613, 618, 619, 622, 625, 626, 722, BSP, WSP

*Not available "UC" uncombinated



Experience a safer and more open world

Key Systems.20

Pyramid Key Systems

Applications

Description

Pyramid cylinders are available in both high security and security versions. The high security version is certified by Underwriters Laboratories to UL437 standards.

Applications

Especially recommended for installations requiring superior protection against picking, drilling and other surreptitious entry. Ideally suited for Educational and Healthcare facilities, Industrial and Commercial buildings.

System Administration & Key Control

Key control will be maintained through compliance with Corbin Russwin's Security Policy: for a copy contact Key Systems Administration or visit our web site at www.corbinrusswin.com. All new Pyramid systems will require a completed System Information Document (orders cannot be entered without this document). The fully executed original document will be kept on file at Corbin Russwin Key System Administration. For all subsequent orders a letter of authorization will be required if the product is shipped to an address other than what is recorded on the System Information Document and/ or if the address on the purchase order is different than what is listed on the System Information Document. Note that Key System Administration will not keep blanket letters of authorization on file.

Product Specification

All cylinders shall employ a protected locking mechanism that requires the use of a protected key and is furnished with a minimum of 7 pins. High Security cylinders shall meet the requirements of UL437. Interchangeable cores shall meet the drill resistance and pick resistance of UL437.

Keys shall be nickel silver and furnished with a large bow.

Certifications

- 1. UC cylinders are supplied, less keys, pins, springs and pin covers.
- 2. When cylinders are ordered with locks.
- 3. Pyramid cores to be ordered as a separate line item.

Features	Benefits
ecurity protection (UL437) standard	Underwriters Laboratory listing for resistance to picking & drilling
	 Greater master keying capabilities Uses existing 6-pin interchangeable core housings 1-1/4" (32mm) length for mortise cylinders
ble with stainless steel pins	Drill and pick resistant
key bow	• Easy handling & special stamping options
r and stronger nickel silver keys	Ideally suited for high usage & abusive applications

• No expensive dedicated equipment necessary for key cutting

Construction Master Keying

Pyramid cylinders are not available construction master keyed. Interchangeable core jobs can be furnished with temporary construction cores. Temporary construction cores will be unrelated to the permanent system's master key. When the permanent cores are installed, the temporary construction cores are returned to Corbin Russwin for credit.

How to Order Example

- 1. Mortise lock with temporary construction core
- Qty. ML2051 LSA 626 RHR CTP 2. Mortise cylinder with temporary
- construction core Oty. - CR1080-114-A01-626-CTP
- 3. Permanent core ordered separately Qty. - AA1 - CR8020 - 626

Pyramid Quick Codes²

- PS Pyramid Security Fixed Core PCS Pyramid Security
- Interchangeable Core
- PHS Pyramid High Security Fixed Core
- PCHS Pyramid High Security Interchangeable Core
- CTP³ Pyramid with Temporary **Construction Core**
- CLP³ Pyramid Less Core

Copyright @ 2001-2020, ASSA ABLOY Access and Egress Hardware Group, Inc. All rights reserved. Reproduction in whole or in part without the express written permission of ASSA ABLOY Access and Egress Hardware Group, Inc. is prohibited. Patent pending and/or patent www.assaabloydss.com/patents.

• 7-pin Availab • Large k

- Thicker
- User friendly

• High se

BHMA A156.5 Grade-1

E09211A* (Mortise) BHMA E09221A* (Rim) E09231A* (Bored Lock Cylinders) *A (suffix) refers to cylinders of pick and drill resistance.

UL Underwriters Laboratories Inc. (UL437)BP8976

Pyramid CR1020, CR2020, CR3020 Fixed

Russwin standard finishes.

7 pin with two nickel silver change keys per cylinder. Pyramid fixed core security cylinders may be uncombinated (specify UC)¹, master or grand master keyed to a specific facility. Note: Pyramid cylinders are not available "0" bitted.

cylinders.

- and/or conventional systems.
- Pyramid cylinders are to be keyed
- Cross keying is not available.

See page 49.

Core (FC) series only

Finishes

Pyramid cylinders are available in all Corbin

Keying

Keys shipped separately for master keyed

System Specifications

- Pyramid systems are independent and cannot be keyed into existing
- to factory-generated bittings only.

Key Discard Policy & Warranty

Corbin ASSA ABLOY

Pyramid Key Systems

Operation

Performance Features

Shell

- Locking pin mechanism
- Hard metal inserts

Key

• Control pin

Plug

- Blocking plate
- Hard metal inserts

Pins & Springs

- Hardened stainless steel pick-resistant bottom pins*
- Hardened stainless steel pick-resistant top pins*
- Hardened stainless steel pick-resistant master pins (if required)*
- Hardened stainless steel pick-resistant build-up pins (if interchangeable core)*
- Springs

Collar

- Solid recessed (mortise)
- * Hardened stainless steel pins used for UL437 High Security versions only. Pyramid Security version uses nickel silver bottom pins and brass master, build-up and top pins.

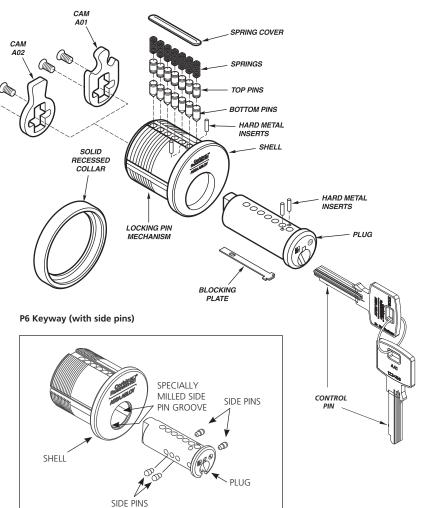
Operation



Without Key Locking pin mechanism engages blocking plate and prevents the plug from turning.



With Key Key's control pin depresses the locking pin mechanism and allows the plug to turn.



Operation

RUSSINIR 22 ASSA ABLOY Pyramid Key Systems

Keys

- Nickel silver
- Key Bow Type 28
- Ordering example: 7PIN-28-XXXX

└─Keyway

 Ordering example P6 Keyway: 7PIN-28-XXXX-SPCXX Side Pin Code

Keyway

Back Side Stamping & Options

- Key set (VKC1), standard unless otherwise indicated
- System registry number will be stamped on upperlevel keys unless otherwise indicated
- Concealed key control (CKC2) available on cylinders
- Visual key control (VKC2 and VKC3) not available on cylinders. CKC3 also not available.

Note: Refer to Corbin Russwin's general catalog and price book for complete detailed information.

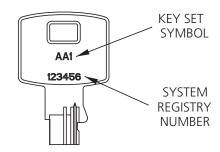
Keyway Security

Pyramid keyways will be determined by the supervisor of Key Systems Administration. Assignment will be based on the overall system requirements and geographic location to provide maximum protection to the owner. For security reasons, the keyway profiles are not shown.





Back Side



Experience a safer and more open world Key Systems.23

Russwin 2

Pyramid Key Systems

Mortise

Mortise Cylinders

Mortise Locks/Deadlocks

Mortise Locks/Deadlocks

For use with all Corbin Russwin ML2000, ML2000HS and ML2200 (discontinued) mortise locks. DL4000 & DL3000 Series Deadlocks.

Mortise Exit Devices

For use with ED7600 and ED6600 devices.



Conventional Fixed Core (FC)



Interchangeable Core (IC)

Туре	Length	Cam	Finish
CR1020 - High Security Mortise CR1027 - Security Mortise CR1030 - High Security IC Mortise complete CR1037 - Security IC Mortise complete CR1070 - Housing only	CR1020/CR1027 - Non-IC (Fixed Core) 114 - 1-1/4" (32mm) 112 - 1-1/2" (38mm) *See note #3 CR1030/CR1037/CR1070 IC 114 - 1-1/4" (32mm) 138 - 1-3/8" (35mm) 112 - 1-1/2" (38mm 134 - 1-3/4" (44mm) 200 - 2" (51mm) 214 - 2-1/4" (57mm) 212 - 2-1/2" (64mm)	 A01 - Cloverleaf A02 - Straight A03 - Adams Rite® MS A04 - DL4000 Series A05 - Adams Rite® 4070 A06 - Schlage® Cloverleaf A07 - DL4100 A62 - 900 KRM Straight A92 - See note #1 A93 - See note #2 	 605 - Bright Brass 606 - Satin Brass 611 - Bright Bronze 612 - Satin Bronze 613 - Dark Oxidized Satin Bronze - oil rubbed 613E - Dark Oxidized Satin Bronze - Equivalent 618 - Bright Nickel Plated 619 - Satin Nickel Plated 622 - Flat Black Coated 625 - Bright Chromium Plated 626 - Satin Chromium Plated 629 - Bright Stainless Steel 630 - Satin Stainless Steel 722 - Black Suede Powder Coat WSP - White Suede Powder Coat

Note #1 - Not available IC

Note #2 - For obsolete Corbin® 610 and Russwin® 1403 series deadlocks

Note #3 - For ML2000 applications with door thickness exceeding 2-1/2" up to 3" in thickness, use IC cylinders.

How to Order Examples

High Security Mortise Cylinder Ordered Separately

	•		•					
Quantity	Keyset	Cylinder	Length	Cam		Finish		Keyway
50	AA1	CR1020	114	A01		605		P3A1
Mortise Cylin	der with a Pyr	amid Security Inter	rchangeable Co	re				
Quantity	Keyset	Cylinder	Length	Cam		Finish		Keyway
50	AA1	CR1037	114	A01		605		P3A1
Mortise Lock	with a Pyrami	d Fixed Core High	Security Cylinde	er				
Quantity	Keyset	Series/Function	Trim	Finish	н	and	Pyra	mid Quick Code
50	AA1	ML2051	LSA	626	R	.HR F	PHS (PS	for Security version)
Mortise Lock	Nortise Lock with a Pyramid Interchangeable Core High Security Cylinder							
Quantity	Keyset	Series/Function	Trim	Finish	н	and	Pyra	mid Quick Code
50	AA1	ML2051	LA	626	R	HR PC	CHS (PC	S for Security version)

Exceptions

Pyramid cylinders are not available for the following: ML2029, ML2029HS, ML2029VR, ED7600 - applications over 2-1/4" thick, ED6600 - applications over 1-3/4" thick.

Experience a safer and more open world

Rim

Corbin ASSA ABLOY

Pyramid Key Systems

Rim Cylinders

For use with exit devices and exit device trims.



Conventional Fixed Core (FC)



Interchangeable Core (IC)

T	Length		ability	- Finish	
Туре			IC	Finish	
	058-5/8" (16mm) Tailpiece	Х	X	605 - Bright Brass	
	114 - 1-1/4" (32mm) M61 & M62 option for ED8200 and ED9200 exit device alarms		Х	606 - Satin Brass 611 - Bright Bronze 612 - Satin Bronze	
CR3020 - High Security Rim Cylinder	138 - 1-3/8" (35mm) M61 & M62 option for ED8200 and Obsolete ED9200 exit device alarms	х		613 - Dark Oxidized Satin Bronze - oil rubbed 613E - Dark Oxidized Satin	
CR3027 - Security Rim Cylinder	178 - 1-7/8" (48mm) (Std. Door)		Х	Bronze - Equivalent 618 - Bright Nickel Plated	
CR3030 - High Security IC	178V - 1-7/8" (48mm) vertical		х	619 - Satin Nickel Plated 622 - Flat Black Coated	
Rim Cylinder	200 - 2" (51mm)	Х		625 - Bright Chromium Plated 626 - Satin Chromium Plated	
CR3037 - Security IC	200N - 2 " (51mm) ED4000/ED5000 Night Latch Function	Х		629 - Bright Stainless Steel 630 - Satin Stainless Steel	
Rim Cylinder CR3070 - Housing only	200V - 2 " (51mm) vertical	Х		722 - Black oxidized bronze, oil rubbed	
CK5070 - Housing only	312 - 3-1/2" (89mm)	Х		BSP - Black Suede Powder Coat WSP - White Suede Powder Coat	
	312V - 3-1/2" (89mm) vertical	Х			
	318 - 3-1/8" (79mm)		х		

How to Order Examples

High Security Rim Cylinder Ordered Separately

Quantity	Keyset	Cylinder	Length	Finish	Keyway				
50	AA1	CR3020	200	605	P3A1				
Rim Cylinder	Rim Cylinder with a Pyramid Security Interchangeable Core								
Quantity	Keyset	Cylinder	Length	Finish	Keyway				
50	AA1	CR3037	178	605	P3A1				

Exit Device with a Pyramid Fixed Core High Security Cylinder

Quantity	Keyset	Series/Function	Trim	Finish	Hand	Pyramid Quick Code	Keyway	
50	AA1	ED5200	L955	630	RHR	PHS (PS for Security version)	P3A1	
Exit Device with a Pyramid Interchangeable Core High Security Cylinder								
Quantity	Keyset	Series/Function	Trim	Finish	Hand	Pyramid Quick Code	Keyway	
50	AA1	ED5200	L955	630	RHR	PCHS (PCS for Security	P3A1	

Copyright @ 2001-2020, ASSA ABLOY Access and Egress Hardware Group, Inc. All rights reserved. Reproduction in whole or in part without the express written permission of ASSA ABLOY Access and Egress Hardware Group, Inc. is prohibited. Patent pending and/or patent www.assaabloydss.com/patents.

version)

RGSSWIR ASSA ABLOY Pyramid Key Systems

Component (Key-in-Lever/Knob)

Key-in-Lever / Knob Cylinder

For use with Corbin Russwin CL3100, CL3300, CL3500, CL3700, and CL3800 lever locks, CK4200 and CK4700 knob locks and UT5200 unit locks. 2020/2027 series cylinders can also be used on CL3400, CL3600, CL3800 and CL3900 (discontinued) locks.



Conventional Fixed Core (FC)



Interchangeable Core (IC)

Туре	Lockset Series	Finish
	031 - CL3100 Lever	
	031H - CK4300 Knob	
CR2020 - High Security	033 - CL3300, CL3500, CL3600 (June 2000 and after) and CL3800 Lever	
5 ,	033H - G10 Exit Device Knob Trim	
Key-in-Lever/Knob	034 - CL3400 Lever - CL3600 Lever (Before June 2000) A5, N5 Obsolete ED8000 Trims	606 - Satin Brass
	037 - CL3700 Lever - CK4700 Knob	COC. Catin Charactions Distant
CR2027 - Security	038 - CL3800 Lever (Manufactured 1993-1997)	626 - Satin Chromium Plated
,	039 - CL3900 Lever (1-3/8" - 1-3/4" door)	
Key-in-Lever/Knob	039L - CL3900 Lever (2" - 2-1/4" door)	
	051 - G3 Exit Device Knob Trim	
	052 - CK4200 Knob - UT5200 Knob and Lever	

Key-in-Lever/Knob for other Manufacturers' Products

Cylinder Descriptions			
High Security (PHS)	Security (PS)	Tailpiece Orientation	Used for:
CR2220-001-P21	CR2227-001-P21	Vertical	Schlage® D Series Levers Arrow H® Series Knobs and Levers Sargent® 10 line (Enlarge Lever Hole)*
CR2220-002-P21	CR2227-002-P21	Horizontal	Schlage [®] D Series Knobs
CR2220-001-P22	CR2227-001-P22	Vertical	Schlage [®] AL and ND Series Levers
CR2220-002-P22	CR2227-002-P22	Horizontal	Schlage [®] A Series Knobs (Ply, etc.)
CR2220-002-P23	CR2227-002-P23	Horizontal	Schlage [®] A Series Knobs (ORB only)

*Or order Sargent 10 Line locks with 30 prefix.

DL2200/DL3200 Deadbolts Cylinder

Culindar Tuna	Function	1-3/8" or 1-3/	4" (Standard)	2" or 2-1/4"		
Cylinder Type	Function	Cylinder	Tailpiece	Cylinder	Tailpiece	
Lligh Converts (DLIC)	11, 13, 17	CR4420-134-A51	753F768	CR4420-134-A51	753F768	
High Security (PHS)	12	CR4420-134-A52	753F778	CR4420-214-A52	753F788	
Convertex (DC)	11, 13, 17	CR4420-134-A51-7	753F768	CR4420-134-A51-7	753F768	
Security (PS)	12	CR4420-134-A52-7	753F778	CR4420-214-A52-7	753F788	

How to Order Examples

High Security Component Cylinder Ordered Separately

Quantity	Keyset	Cylinder	Lockset Series	Finish	Keyway
50	AA1	CR2020	033	626	P3A1

Cylindrical Lock with a Pyramid Fixed Core High Security Cylinder

Quantity	Keyset	Series/Function	Trim	Finish	Pyramid Quick Code	Keyway
50	AA1	CL3357	PZD	626	PHS (PS for Security version)	P3A1
Cylindrical L	ock with a	Pyramid Intercha	angeable Co	re High Secu	urity Cylinder	
Our mation	Variant	Coulos / Frunction	Tuine	Einsiele	Duranial Quial: Carla	Kannan

Quantity	Keyset	Series/Function	Trim	Finish	Pyramid Quick Code	Keyway
50	AA1	CL3357	PZD	626	PCHS (PCS for Security version)	P3A1

Exceptions

Pyramid cylinders are not available for the following: CL3329, CL3629, CK4229, CK4451, CK4455, CK4457, CK4429, CK4482, DL2100 series, DL3100 series.

Experience a safer Copyright © 20 and more open world written permissi

Interchangeable Core

Pyramid

ASSA ABLOY

Key Systems

Finish**

605

Interchangeable Core

For use with Corbin Russwin's 6-pin Interchangeable Core housings & shells.*



How to Order Examples

Keyset

AA1

606 core* 611 612 613 613E 622 CR8027 - Security IC core* 625 626 722 BSP WSP

Туре

CR8020 - High Security IC

* Corbin Russwin 6-pin Interchangeable Core housings 1070 (mortise) & 3070 (rim) will accept 8020/8027 cores.

All plugs and shells for LFIC cylinders are provided in 606 or 626. Mortise and rim housings are provided in the finish of the lock hardware ordered.

Padlocks

Quantity

50

Used with Pyramid Interchangeable Cores. PL5030, PL5130, PL5230, PL5037, PL5137, PL5237

Security Interchangeable Core Ordered Separately

Cylinder

CR8027

How to Order Examples

Padlock with a Pyramid High Security (CR8020) Interchangeable Core Cylinder

Finish

605

Keyway

P3A1

Quantity	Keyset	Series/Function	Shackle Length	Keyway
50	AA1	PL5030	258	P3A1

*Refer to general catalog for miscellaneous options.

Padlock with a Pyramid Security (CR8027) Interchangeable Core Cylinder

Quantity	Keyset	Series/Function	Shackle Length*	Keyway
50	AA1	PL5037	258	P3A1

Deadlocks

Used with Pyramid mortise cylinders. (DL3000 and DL4100) Available in all standard finishes.

How to Order Examples

Deadlock with a Pyramid Fixed Core High Security Cylinder

Quantity	Keyset	Series/Function	Finish	Hand	Pyramid Quick Co	ode Keyway
50	AA1	DL4113	626	RHR	PHS (PS for Secur version)	P3A1
Deadloc	Deadlock with a Pyramid Interchangeable Core High Security Cylinder					
Quantity	Keyset	Series/Function	Finish	Pyram	nid Quick Code	Keyway
50	AA1	DL4113	626	PCHS (PCS	for Security version)	P3A1

Copyright @ 2001-2020, ASSA ABLOY Access and Egress Hardware Group, Inc. All rights reserved. Reproduction in whole or in part without the express written permission of ASSA ABLOY Access and Egress Hardware Group, Inc. is prohibited. Patent pending and/or patent www.assaabloydss.com/patents.





Experience a safer and more open world Key Systems.27

Corbin Russwin

Bump Resistant Cylinders Key Systems

Protect your building from unwanted entry with Corbin Russwin bump-resistant cylinders. Our bump-resistant cylinders deter bumping without compromising the cylinder's structural integrity and strength. This option is available with Corbin Russwin conventional and Pyramid protected security and high-security cylinders on our mortise, cylindrical and exit device hardware.

Recently, a lot of information has been circulating about bumping, a technique used to defeat cylinders. Although this method has been around for a number of years, the internet has increased public awareness. Bumping is when a "bump key" is inserted into the cylinder and struck using a mallet or hammer type object. The bump key is specifically designed to transfer the energy from the force of the blow to create a separation in the cylinder's pins which compromises the lock allowing it to open.

Although BHMA has yet to establish bump-resistance standards, Corbin Russwin Bump Resistant Cylinders were tested and verified by an independent testing lab. They conclusively resisted bumping attack and did not allow entry. Verification and testing data is available upon request.

Bump-Resistant Cylinders:

• Specify "BRP"

Retrofit:

• Convert existing cylinders with Bump-Resistant Top Spool Pins

Features

Bump-resistant cylinders are designed for use with all Corbin Russwin locking hardware:

- Cylindrical locks
- Mortise locks
- Exit devices
- Access control locks
- Unit locks
- Auxiliary locks

Factory bitted, a symbol BRP is stamped onto pin cover/slides. Interchangeable core cylinders are not available with bump-resistant pinning.



BRP pinned mortise cylinder



BRP pinned rim cylinder



BRP pinned key-in-lever cylinder

Bump-Resistant Top Spool Pins

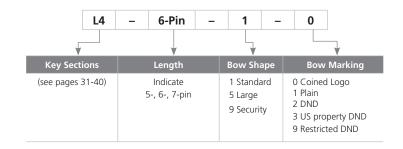
Description	Part Number	Qty
Conventional	628F10-7-171	Vials of 100 pcs.
Pyramid A	628F10-7-142	Vials of 100 pcs.
Pyramid C	628F10-7-236	Vials of 100 pcs.

How to Order

Corbin 7 Russwin 72

Key Blanks

Key Systems

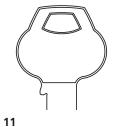


Standard Bows



10

The standard bow furnished for all non-restricted keyways unless otherwise specified. The other side is blank. Example: L4-6PIN-10.



Blank both sides, for use when more area is required for stamping, such as custom die stamps. Not for use with restricted keyways. Example: L4-6PIN-11.



This bow enhances key control for nonrestricted Corbin Russwin keyways. Other side blank. Example: L4-6PIN-12.



For use only on U.S. Government projects. Example: L4-6PIN-13.

Protected and Restricted Keys

10, 50 and 90 bow shapes are designated as 19, 59 and 99 for protected and restricted keyways. They are stamped this way on the thumb side. Other side blank.

RESTRICTED DO NOT DUPLICATE

This stamp is not available for keys which are not protected and or restricted. Protected keyway keys will be stamped restricted.

Large Bows



51

Blank both sides. Recommended for special die stamps or large amounts of stamping, and for Control and Emergency Master Keys. Not available for 752, 852 or A Class keyways. Example: L4-6PIN-51.



Recommended for nonrestricted keys which need extra space for special stamping. This bow also enhances key control for other Corbin Russwin keys. Not available for 752, 852 or A Class keyways. Example: L4-6PIN-52.



53

For use only on U.S. Government projects. Recommended for use when a large amount of stamping is required. Not available for 752, 852 or A Class keyways. Example: L4-6PIN-53.

Corbin 7

Key Blanks Key Systems

How to Order

Security Bows (Inactive - for Existing Systems Only)

90

Standard bow for security keys. Example: L4-6PIN-90.

91 Blank both sides for security keys where extra stamping is required. Not for use with restricted keyways.

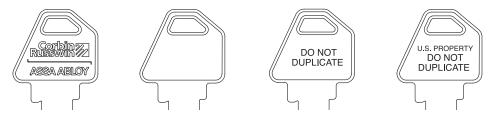
Example: L4-6PIN-91.

92

This bow enhances key control for nonrestricted security keys. Other side blank. Example: L4-6PIN-92.

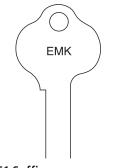
93

For use only on security keys for U.S. Government projects. Example: L4-6PIN-93.



Hotel Security Key Blanks

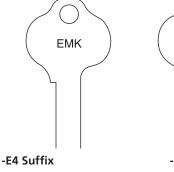
Standard hotel function mortise cylinders CR1001 and CR1011 use 7-pin Emergency Key blanks. The 51 bow is suggested e.g., L4-7PIN-51. All other Corbin Russwin hotel function cylinders require keys with a special undercut tip. The four variations are shown below.



-E1 Suffix

For interchangeable core mortise cylinder CR1081 (conventional) and CR1091 (security). Available 6-pin only. Examples: L4-6PIN-51-E1 or L4-6PIN-90-E1. -E8 Suffix For CL3329 and CL3629 and obsolete CL3429 key-inlever locksets, fixed core and IC. Available 6- and 7-pin. Example: L4-6PIN-51-E8.

EMK

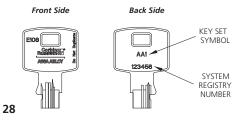


For CK4229 locksets, fixed core and IC, conventional and security. Also for CK4429. Available 5- or 6-pin. Examples: L4-6PIN-51-E4 or L4-6PIN-90-E4. -E5 Suffix For obsolete 1429, 3333EM,

EMK

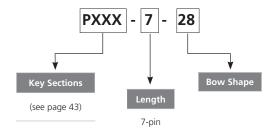
For obsolete 1429, 3333EM 4333EM and 5629 key-inknob locksets. Available 5- and 6-pin. Example: L4-6PIN-51-E5.

Pyramid Bow



Standard bow furnished for all Pyramid keys.





Experience a safer and more open world Key Systems.30

Keyway Types

Keyways Key Systems

Multiplex/Simplex Keyways

Multiplex keyways can be used together to expand a keying system. A simplex keyway is independent, stands alone and cannot be tied into any other keyway to expand a keying system.

All/Multi-Section/Single Section Keys

All/Multi-section keys can be used on more than one cylinder with different sections. For example: a key cut on the L41 multisection keyblank will pass cylinder in the L1, L2, L3 and L4 keyways. Single section keys can be used with cylinders of the same section. For example: a key cut on the L4 single section keyblank will only pass a cylinder in the L4 keyway.

Active Keyways

Keyways which are available for new Corbin Russwin keying systems are considered active. In the case of new master key systems, the factory reserves the right to select the keyway from a range of standard keyways, based on usage in a particular geographical area.

Inactive Keyways

Many older Corbin Russwin keyways are designated inactive. **No new systems** shall be established on these keyways. However, they continue to be available to support existing keying systems.

Restricted Keyways

For security reasons, these keyway profiles are not shown.

Protected Keyways

Key Systems Administration reserves the final decision as to which protected keyway family will be selected. A notice of acceptance showing the facilities name, address and contact information is required before orders can be processed For security reasons, these keyway profiles are not shown.

Pyramid Keyways

Pyramid keyways are only available for Pyramid cylinders and separate specifications are used from conventional Corbin Russwin keying systems. For security reasons, these keyway profiles are not shown. All new Pyramid systems will require a completed System Information Document (orders cannot be entered without this document). The fully executed original document will be kept on file at Corbin Russwin Key System Administration. For all subsequent orders a letter of authorization will be required if the product is shipped to an address other than what is recorded on the System Information Document and/ or if the address on the purchase order is different than what is listed on the System Information Document. Note that Key System Administration will not keep blanket letters of authorization on file.

Bitting Classes

Corbin Russwin has several sets of dimensional standards for bitting (cutting) keys. If the wrong specifications are used when making keys on code machines in the field, they will not operate in conjunction with factory supplied cylinders and keys. The bitting class is given for each group of keyways. All bitting specs are available in the Corbin Russwin cylinder manual.

L Series (Corbin Russwin)

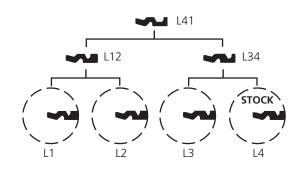
4 keyway multiplex system. Available 5-, 6- and 7-pin. Z Class bitting. Reverse of D Series.



All-Section Key

Multi-Section Key

Cylinder Keyway and Single Section Key



Keyways Key Systems

Z and DH Class Keyways

D Series (Russwin®)

4 keyway multiplex system. Available 5-, 6- and 7-pin. DH Class bitting. Reverse of L Series.

Security

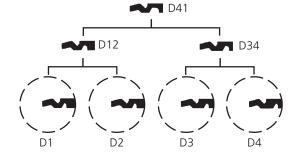
Available

Multi-Section Key

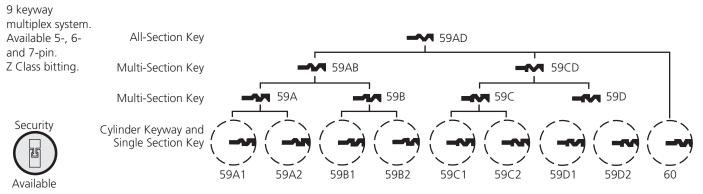
All-Section Key

Section Key

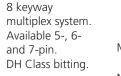
Cylinder Keyway and Single



59 Series (Corbin®)



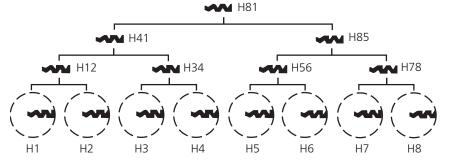
H Series (Russwin)



All-Section Key Multi-Section Key Multi-Section Key



Cylinder Keyway and Single Section Key



70 Series (Corbin)

Simplex Keyway. Z Class bitting. Reverse of 60.



Experience a safer and more open world Key Systems.32

ASSA ABLOY

Restricted

Keyways Key Systems

62 Series (Restricted)

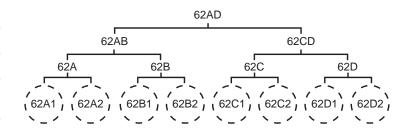
Keyway profiles not shown for security reasons. 8 keyway multiplex system. Available 5-, 6- and 7-pin. Z Class bitting.



All-Section Key

- Multi-Section Key
- Multi-Section Key

Cylinder Keyway and Single Section Key

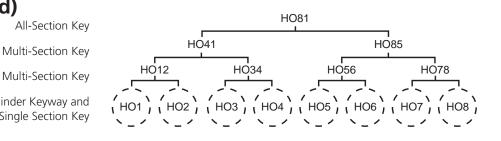


HO Series (Restricted)

Keyway profiles not shown for security reasons. 8 keyway multiplex system. Available 5-, 6- and 7-pin. DH Class bitting.



Cylinder Keyway and Single Section Key



Keyways Key Systems

93 Series (Protected)

Keyway profiles not shown for security reasons. 8 keyway multiplex system. Available 5-, 6- and 7-pin. Z Class bitting.

Multi-Section Key

Multi-Section Key Cylinder Keyway and

Single Section Key

All-Section Key



39 Series (Protected)

Keyway profiles not shown for security reasons. 8 keyway multiplex system. Available 5-, 6- and 7-pin. Z Class bitting.

Multi-Section Key Multi-Section Key

All-Section Key

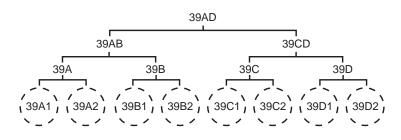
Cylinder Keyway and Single Section Key

All-Section Key

Multi-Section Key

Single Section Key

Cylinder Keyway and



93AD

93CD

>

93D

93C

(93B1), 93B2, 93C1, 93C2, 93D1, 93D2)

N_ /

×_ /

93AB

93A

93A1, 93A2,

93B

 \mathbf{x}

_ /

>



F Series (Protected)

Keyway profiles not shown for security reasons. 4 keyway multiplex system. Available 5-, 6- and 7-pin. Z Class bitting



J Series (Protected)

Keyway profiles not shown for security reasons. 4 keyway multiplex system. Available 5-, 6- and 7-pin. Z Class bitting.



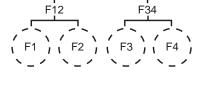
Experience a safer and more open world

Key Systems.34

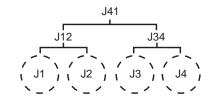
All-Section Key

Multi-Section Key

Cylinder Keyway and Single Section Key



F41

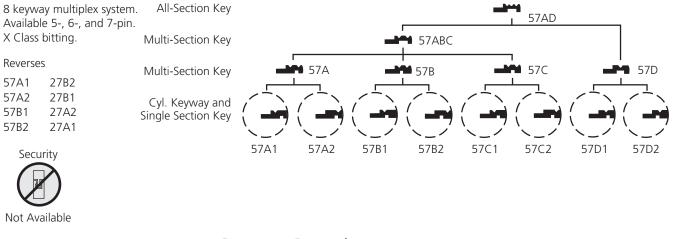


Corbin[®] X Class

Russwin Z

Keyways Key Systems

57 Series

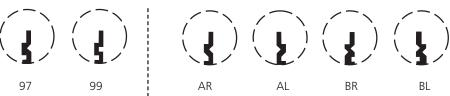


Simplex Keyways 6 independent keyways.

6 independent keyways. Available 5-, 6- and 7-pin. X Class bitting.



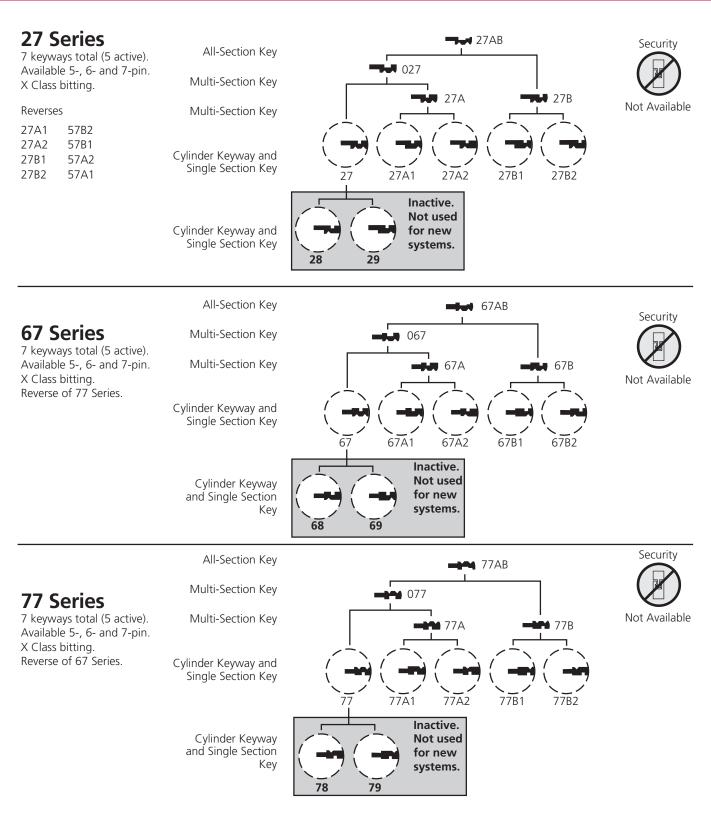
Not Available



Corbin 7

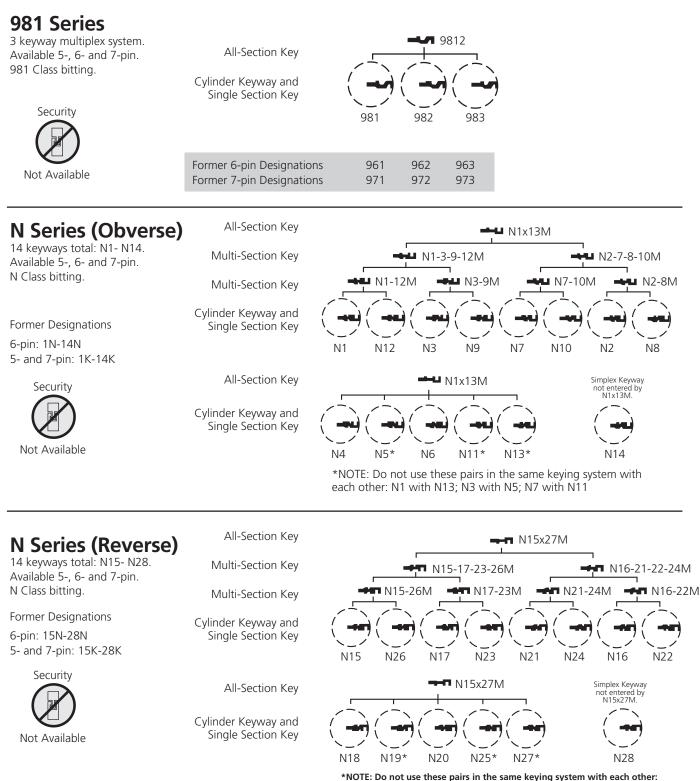
Keyways Key Systems

Corbin[®] X Class



Russwin[®] Inactive

Keyways Key Systems



*NOTE: Do not use these pairs in the same keying system with each ot N15 with N27; N17 with N19; N21 with N25

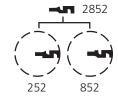
Copyright @ 2001-2020, ASSA ABLOY Access and Egress Hardware Group, Inc. All rights reserved. Reproduction in whole or in part without the express written permission of ASSA ABLOY Access and Egress Hardware Group, Inc. is prohibited. Patent pending and/or patent www.assaabloydss.com/patents. Experience a safer and more open world Key Systems.37

Keyways Key Systems

Russwin[®] Inactive

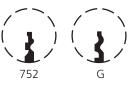
852 Series

2 keyway multiplex system. 5-pin standard, 6-pin special. Available with 10 Series bows only. No hotel function cylinders.



Simplex Keyways 5-pin only

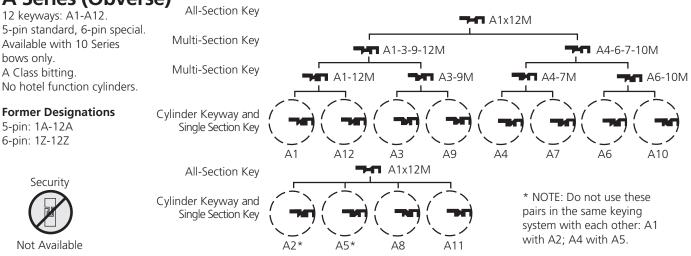
752 uses 752 Class bitting G uses 852 Class bitting Available with 10 Series bows only. No hotel function cylinders.





Not Available

A Series (Obverse)



A Series (Reverse)

12 keyways: A13-A24. 5-pin standard, 6-pin special. Available with 10 Series bows only. A Class bitting. No hotel function cylinders.

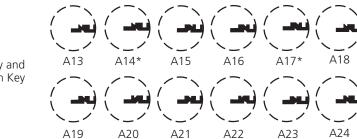
Cylinder Keyway and Single Section Key

Former Designations

5-pin: 13A-24A 6-pin: 13Z-24Z



Experience a safer and more open world



* NOTE: Do not use these pairs in the same keying system with each other: A13 with A14; A16 with A17.

Corbin 7 ASSA ABLOY

Pyramid

Keyways Key Systems

Pyramid (Protected)

P3C Series

Keyway profiles not shown for security reasons. 4 keyway multiplex

Multi-Section Key Cylinder Keyway and Single Section Key

All-Section Key

Multi-Section Key

Single Section Key

All-Section Key

Multi-Section Key

Single Section Key

Cylinder Keyway and

Cylinder Keyway and

P3AB Series

Keyway profiles not shown for security reasons. 4 keyway multiplex

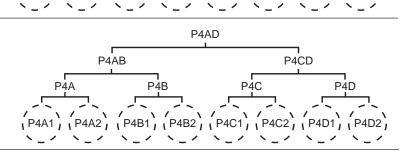
P4EF Series

Keyway profiles not shown for security reasons. 8 keyway multiplex

P4AD Series

Keyway profiles not shown for security reasons. 8 keyway multiplex

All-Section Key Multi-Section Key Multi-Section Key Cylinder Keyway and Single Section Key



P3C

P3C1, P3C2, P3C3, P3C4,

P3AB

~ 1

_

P4EF

P3A1, P3A2, P3B1,

1

N _ /

P3B

P3B2

(P4E3), (P4E4), (P4F1), (P4F2), (P4F3), (P4F4)

P4F

ヽ_/

P3A

P4E

(P4E1) (P4E2)

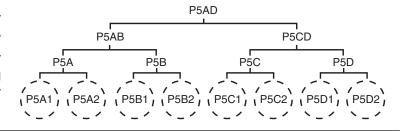
1

ヽ_ ノ

P5AD Series

Keyway profiles not shown for security reasons. 8 keyway multiplex

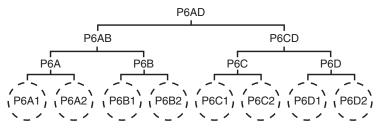
All-Section Key Multi-Section Key Multi-Section Key Cylinder Keyway and Single Section Key



P6AD Series

Keyway profiles not shown for security reasons. 8 keyway multiplex

All-Section Key Multi-Section Key Multi-Section Key Cylinder Keyway and Single Section Key



*Note: Each P6 keyway will have its own unique side pin code locations to be assigned by Key Systems Administration. The side pin code is not available with the other Pyramid keyway families.

Corbin Russwin ASSA ABLOY

Mortise Cylinder Cams

Lockset Applications

Key Systems

Cams for current products or models

	Type Part Number		-	Model/Description	
	A01	Reg. IC	756F50	Corbin Russwin Arrow [®] , Marks 5000, PDQ	Steel case mortise locks except classroom and institutional privacy functions. Deadbolt functions of green cast iron case mortise locks. NOT for master ring mortise cylinders. All mortise functions using Cloverleaf cam.
	A02	Reg. IC	756F51	Corbin Russwin Baldwin Marks	Steel case mortise lock classroom (55), inside of vestibule (42) and institutional privacy (69) functions. Most exit device trims. NOT for master ring mortise cylinders. All mortise locks. 7000, 9000 and most brands of older black cast iron locks.
	A03	Reg. IC	756F52	Corbin Russwin Adams Rite® Lori	DL3000 Series Cylindrical Deadlocks only. 1800 Series, 4015 Deadlocks; 4500 and 4700 Series Latch Locks. CR4500, CR4600 Series Deadlocks.
	A04	Reg. IC	756F53	Corbin Russwin	DL4000 Series Mortise Deadlocks only.
6	A05	Reg. IC	756F54	Adams Rite	CR4070 Series Deadlocks.
	A06	Reg. IC	756F55	Schlage®	L9000 Series (Cloverleaf only).
	A07	Reg. IC	756F56	Corbin Russwin	DL4100 Series Deadbolts
	A61	Reg.	562F40	Corbin Russwin	Mortise Series deadbolt function master ring locks manufactured since June 10, 1993 (silver case). Adapt earlier (gold case) model to use this cam by installing thumbturn hub 562F41-2.
	A62	Reg. IC	756F58	Corbin Russwin Corbin Russwin DORMA	Mortise Series Master Ring classroom (55) function and inside of vestibule (42) function mortise locksets. CR900 Series Mullion, CRWS700 Series Mullion (Both KRM) Mortise Locks
	A65	Reg.	025F72	Corbin Russwin	Mortise Series: required for master ring deadbolt functions manufactured before June 10, 1993 (gold case) and for outside of current vestibule (42) function. Optional for current non-deadbolt functions except classroom (55) and inside of vestibule (42) function.
\bigcirc	A92	Reg. IC	756F62	Corbin Russwin	Concealed vertical rod exit device outside grip handle operators 01 and 02.

Cams for obsolete Corbin Russwin products or models

)	A63	121F01		121F01		Corbin Russwin	Black cast iron case master ring mortise locks, except models with 1" throw deadbolt.
)	A64	135F19		Corbin Russwin	Black cast iron case master ring mortise locks with 1" throw deadbolt.		
	A93	Reg. IC	281F27 362F43	Corbin Russwin	610 and 1403 Series Cylindrical Deadlocks.		

ၜ႞ၜ

(0 |0

ASSA ABLOY

Collars and Master Ring Adapter

Cylinder Accessories

Key Systems

Standard Collars +

Spring		
	253F97	.150" (5/32")
\cap		
	249F43	.096" (3/32")
	549F51	.156" (5/32") - Ring only
\bigcirc	549F52	.219" (7/32") - Ring Only
\bigcirc	605F43	.350" (11/32")
00	428F66	Packet: 549F52 + 253F97
	429F43	Packet: 549F51 + 249F43
Solid, Recessed for	Cylinder Hea	d
\bigcirc	700F53	.090" (3/32") VR trim, double cylinder 1-1/4"
\bigcirc	261F54	.094 " (3/32 ") x 2-1/4 " O.D. for ED6000 with T5, T6, T9, T9M, T10, T10M, T11M trim
	270F15	.156" (5/32"); total projection 9/32"
	598F89*	.156" (5/32"); total projection 9/32"
	447F41*	.031" (1/32"); total projection 1/4"
(()))	447F42* 610FO1*	.172" (11/64"); total projection 25/64" .221" (7/32"); total projection 7/16"
	610F01*	.221 (7/32), total projection 7/16
	654F07	.350" (11/32"); total projection 15/32"
	447F43*	.375" (3/8"); total projection 19/32"
	609F36*	.500" (1/2"); total projection 23/32"
((()))	609F37*	.650" (21/32"); total projection 7/8"
	609F38*	.850" (27/32"); total projection 1-1/16"
	134F05	.510" (1/2") for ED6800 x B5 or G6 and all ED7400, ED7800 with 1-1/8" cylinder
\bigcirc	267F97	.635" (5/8") for ED6800 x O1 or O2 with 1-1/8" and ED6800 x B5 or G6 and all ED7400, ED7800 with 1-1/4" cylinder
<u> </u>	399F48	.750" (3/4") for ED6800 x O1 or O2 with 1-1/4" cylinder
\bigcirc	654F08	.550" (9/16"); total projection 11/16"

Spacers for Flexible Head Cylinders							
	370F29	.125" (1/8")					
(())	370F31	.250" (1/4")					
	252F82	.315" (5/16")					
Other Solid Collars							
	416F39*	.172" (11/64") security collar; total projection 13/32"					
	686F98*	.172" (11/64") security collar; total projection 13/32" (3 wave washers)					
\bigcirc	303F25	.312" (5/16") for 1-1/8" cylinder on aluminum door					
Miscellaneous							
\bigcirc	255F53	Rim cylinder, flush mount					
\bigcirc	422F88	Rim cylinder, surface mount					
0	197F34	Wave washer					

* Number includes wave washer in packet

+ Refer to corresponding parts and service manuals for correct cylinder collar applications and selection guide

Russwin

ASSA ABLOY

Cylinder Accessories

Collars and Master Ring Adapter

Key Systems

Master Ring Collars⁺

Solid, Recesse	d for Cylinde	r Head
	447F44*	.031 " (1/32 "); total projection 1/4 "
()	447F45*	.172 " (11/64"); total projection 25/64"
	447F46*	.375" (3/8"); total projection 19/32"
	699F81*	.505" (1/2"); total projection 23/32"
Spacers for Fle	exible Head C	ylinders
0	366F70	.090 " (3/32 ") tapered
	370F33	.094" (3/32")
\bigcirc	370F35	.281 " (9/32 ")
Miscellaneous		
\bigcirc	255F54	Rim cylinder, flush mount
0	197F35	Wave washer

* Number includes wave washer in packet

+ Refer to corresponding parts and service manuals for correct cylinder collar applications and selection guide

Master Ring Adapter



For installing standard diameter mortise cylinder in master ring lockset. Specify 522F93-2. Order cam separately. See page 40.

Corbin

ASSA ABLOY

Pyramid Collars

Cylinder Accessories

Key Systems

Collars

- 1-3/4" (44mm) thick door. For other door thicknesses and trim considerations, contact Corbin Russwin Technical Product Support.
- Mortise Cylinders 1-1/4" (32mm) length

	\bigcirc	\bigcirc	0								\bigcirc
	Spring					Solid					Surface Mount
	605F43 (.350)	447F41 (.030)	700F53 (.090)	270F15 (.156)	598F89 (.156)	447F42 (.172)	610F02 (.289)	447F43 (.375)	654F07 (.350)	267F97 (.635)	422F88 (.000)
Mortise Cylinder											
High Security Separately (1020, 1030)							Х				
Security Separately (1027, 1037)	х										
Mortise Lock											
Single Cylinder											
Sectional							х				
N Escutcheon					Х						
P Escutcheon					х						
M Escutcheon					х						
L & R Escutcheon		Х									
T Escutcheon (no collar required)											
Double Cylinder											
Sectional								х			
N Escutcheon							х				
P Escutcheon							х				
M Escutcheon							х				
L & R Escutcheon						х					
T Escutcheon						X					
V Escutcheon			Х								
Auxiliary Locks											
DL4011, 4013, 4017						х					
DL4012						~		Х			
Rim Cylinder								Λ			
High Security Separately (CR3020,											
CR3030)											Х
Security Separately (CR3027, CR3037)											Х
Exit Devices											
ED4000-5000 Series											
700 Trim, F2, F3, T13, P9									Х		
K1				Х							
700M Trim, F2M, F3M, T13M							х				
900 Trim											Х
Cylinder Dogging				Х							
ED6000 Series											
N3, G4, T3				Х							
N4M, G5M											Х
Т7М, Т9М					Х						
ED7000 Series											
P4, P6, P7		Х									
C4, 03, 05										х	
T11				х							
ED8000 Series											
КО											Х
F1, P1, P2 (no collar required)											

CI 2200 Contract

Plug Diameters/Quick Codes

Key Systems

Corbin Russwin Cylinder Plug Diameters

When combinating Corbin Russwin cylinders, the diameter of the plug determines the set of bottom pin and build-up pin lengths to use. The plug diameter is either .509" or .552". All Pyramid cylinders have a plug diameter of .496" and have their own pin kit. Current Corbin Russwin cylinder plug diameters are listed below by product series. Before 1983, however, all Corbin® X Class cylinders used .509" diameter plugs.

CL3200 Series*	Security Bolt	.509"	1400/4300 Series (obsolete)	Cylindrical	.552 "
CL3100, CL3300 CL3500, CL3800 Series	Cylindrical	.509"	Pyramid Series	All	.496 "
CL3400 & CL3600 Series*	Cylindrical	.509"			
CL3700 Series*	Cylindrical	.509"	Mortise Cylinders		.552 "
CL3900 Series*	Cylindrical	.509"	Rim Cylinders		.552 "
CK4200* CL3500, CL3800 Series	Cylindrical	.552 "	Interchangeable Cores		.509 "
CK4300 & CK4400 Series	Cylindrical	.509"	Padlocks		.509 "
CK4700 Series	Cylindrical	.509"	Competitors' Key-in-Lever/Knob		.552 "
UT5200 Series	Unit Lock	.552"	Security, all cylinders		.552 "
DL2200 Series	Deadlock	.509"	Exit Devices, except IC		.552 "
DL2200 Series	Deadlock	.509	A6/N6/PR6 trim and obsolete		.509 "
					.509 "
DL3200 Series	Deadlock	.509"	NS/AS trim		.505
Cylinder Options			Collar Options - Mortise and Rim Cyl	inders Only	
Description		Quick Code	Description		Quick Code
IC 6-pin with temporary construction core (Re IC 6-pin with temporary construction core (BI		CT6R CT6B	Collar packet (549F52 + 253F97)		428F66
IC 6-pin with temporary construction core (G		CT6G	Rim collar, flush mount		255F53
IC 6-pin with disposable temporary core	leeny	CT6D	Rim collar, flush mount (master ring)		255F54
IC 6-pin with SFIC disposable temporary core	(Mortise)	CT6SD ¹	Rim collar, surface mount (standard for	rim avlinders)	422F88
IC 6-pin with small format temporary disposa		CTSD	Solid collar030		447F41
IC 7-pin with temporary construction core (Re		CT7R			447F41
IC 7-pin with temporary construction core (BI		CT7B	Solid collar031 (master ring)		
IC 7-pin with temporary construction core (G	reen)	CT7G	Solid collar090 (VR trim only)		700F53
IC 7-pin with disposable temporary core		CT7D	Solid collar094		261F54
IC 7-pin with SFIC disposable temporary core ¹ (Mortise)		CT7SD1	Solid collar156	270F15	
Pyramid with temporary construction core		CTP	Solid collar156		598F89
Pyramid with disposable temporary core		CTPD	Solid collar172 (tapered security colla	r)	416F39
SFIC 6-pin with less core (rim and mortise)		CLS6	Solid collar172		447F42
SFIC 7-pin with less core (rim and mortise)		CLS7	Solid collar172 (master ring- standard for MR 118 cylinders)		447F45
Bump-resistant cylinders		BRP	Solid collar221		610F01
Keying Options			Solid collar289		610F02
Description		Quick Code	Solid collar312		303F25
0-bitted with 2 blank keys (except HS, CHS)		(standard)⁵	Solid collar350		654F07
Keyed random		KR			447F43
Keyed alike Keyed to specific bitting (specify bitting)		KA KS	Solid collar375		
Uncombinated (Keys not provided)		UC ⁴	Solid collar375 (master ring)		447F46
oncombinated (Reys not provided)		CMK (Not	Solid collar500		609F36
Construction master keyed		available with	Solid collar510		134F05
Construction master keyed		interchangeable	Solid collar550		654F08
		core)	Solid collar635		267F97
Key Quantity Options			Solid collar650		609F37
2 change keys per cylinder ²		(standard) ²	Solid collar749		399F47
Other than 2 change keys per cylinder (i.e. customer requests 6 change keys per cylin	nder)	KY# (i.e., KY6)	Solid collar850		609F38
No change keys	lacity	KY0	Spacer for flexible head cylinders125		370F29
Master keys (if required) ³		Specify Qty.	Spacer for flexible head cylinders250		370F31
Control keys (if required) ³		Specify Qty.	Spacer for flexible head cylinders315		252F82
CMK keys (if required) ³		Specify Qty.		dors 001	
CMK control keys (if required) ³		Specify Qty.	Spacer for flexible head master ring cylir		370F33
SKD control keys (if required) ³		Specify Qty.	Spacer for flexible head master ring cylir		370F35
Special purpose keys, i.e., ENG (if required) ³		Specify Qty.	Spacer for flexible head master ring cylir		366F70
Corbin Russwin does not furnish permanent SI		lindors	Spring collar150 (standard for 118 cy	linders)	253F97
Keys shipped separately for security and Pyram Order as cut keys	nu master keyed Cy	IIIIUEIS	Spring collar219		549F52
Pyramid High Security and Master Ring cylinde	er not available UC		Spring collar350 (standard for 114 cy	linders)	605F43

^aPyramid High Security and Master Ring cylinder not available U ^sPyramid cylinders are not available 0-bitted *Discontinued

Discontinucu

Experience a safer and more open world

ASSA ABLOY

Quick Codes/How to Order

Key Systems

Stamping Options*

Description	Quick Code
Keys stamped with bitting number	(standard)
No keyset or bitting stamping on keys	VKC0
Keys only stamped with keyset (standard for HS, CHS, PS, PHS, PCS, PCHS)	VKC1
Keys stamped with keyset, cylinders stamped with keyset on face of plug - not available for HS, CHS, PS, PHS, PCS, PCHS	VKC2
Keys stamped with bitting, cylinders stamped with keyset on face of plug - not available for HS, CHS, PS, PHS, PCS, PCHS	VKC3
Keys stamped with keyset, cylinders stamped with keyset in concealed location	CKC2
Keys stamped with bitting, cylinders stamped with keyset in concealed location- not available for HS, CHS, PS, PHS, PCS, PCHS	СКСЗ
Less Trade Mark (No Corbin Russwin logo on cylinders)	LTM

*see page 6 for detailed descriptions

Description	Quick Code
Corbin Russwin logo	(standard)
Plain both sides	KB11
Do Not Duplicate	KB12
US Property Do Not Duplicate	KB13
Restricted Do Not Duplicate (only for protected and restricted keyways)	KB19
Pyramid (only for Pyramid keys)	KB28
Large bow, plain both sides	KB51
Large bow, Do Not Duplicate	KB52
Large bow, US Property Do Not Duplicate	KB53
Large bow, Restricted Do Not Duplicate (only for protected and restricted keyways)	KB59
Security bow Corbin Russwin logo (only for security keys)	KB90
Security bow plain both sides (only for security keys)	KB91
Security bow, Do Not Duplicate (only for security keys)	KB92
Security bow, US Property Do Not Duplicate (only for security keys)	KB93
Security bow, Restricted Do Not Duplicate (only for security, protected, and restricted keyways)	KB99

How to Order Cylinders

Mortise Separately

Keyset	Cylinder	Length	Cam	Pins	Keyway	Finish
AA1	CR1000	118	A01	7	L4	626

KeyBow Options

Rim Separately

Keyset	Cylinder	Length	Pins	Keyway	Finish
AA1	CR3000	058	7	L4	626

Key-in-Lever/Knob Separately

Keyset	Cylinder	Lockset Series	Pins	Keyway	Finish
AA1	CR2000	033	7	L4	626

IC Cores Separately

Keyset	Cylinder	Pins	Keyway	Finish
AA1	CR8000	7	L4	626

ASSA ABLOY

Service Equipment

Key Systems

Single System Pin Kits

For the end user with one Corbin Russwin System 70 keying system to maintain. Each kit has all pins necessary to combinate interchangeable core and master ring cylinders, as well as conventional cylinders (both .509" and .552" plug diameters). Furnished in a handsomely finished hardwood case with combinating instructions on the inside of the lid. Includes key gauge, tweezers and both diameter plug followers.

PK-70-ZDH

For pinning all types of cylinders (except security) with Z Class keyways: 59, D, H and L Series, plus 60, 70 and restricted/ protected keyways using System 70 depths (1-6).

PK-70-X

For pinning all types of cylinders with X Class keyways: 27, 57, 67 and 77 Series, plus AR, BR, BL, 97 and 99 using System 70 depths (1-6).

PK-70-N

For pinning all types of cylinders with N Class keyways: N1-N28 using System 70 depths (1-6).

Security Pin Kit PK-70-HS

For security cylinders, including interchangeable core, Brink and blockout function. Furnished in a handsomely finished hardwood case with combinating instructions on the inside of the lid. Includes tweezers.

Deluxe Pin Kit PK-1070

Ideal for locksmiths and distributor service personnel who must service a variety of Corbin Russwin keying systems. Also for end users with Pre-System 70 keying systems.

Contains all pins required to combinate standard, IC and master ring cylinders. Accommodates System 70 and non-System 70 for both plug diameters and all key classes. Furnished in a reinforced steel case with combinating instructions on the inside of the lid. A separate, removable, two-sided chart contains pin lengths for all modern key classes. Includes tweezers and both diameter plug followers.

PK-20-HS

Each pin kit has all the pins necessary to combinate standard and interchangeable core Pyramid High Security cylinders. Includes tweezers, plug follower, key gauge and combinating instructions.

PK-20-PS

Each pin kit has all the pins necessary to combinate standard and interchangeable core Pyramid Security Cylinders. Includes tweezers, plug follower, key gauge and combinating instructions.



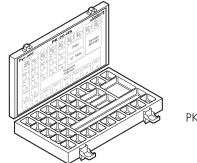
PK-70-ZDH PK-70-X PK-70-N



PK-70-HS



PK-1070



PK-20-HS

Experience a safer and more open world Key Systems.46

Replacement Pin for Kits

Service Equipment



For a complete listing of all Cylinder Components, refer to Cylinder/Owner's Manuals.

How to Order Conventional Pins

Suffix 3-digit length in thousandths of an inch to base number. Example: .160" bottom pin is 553F484-160.

Description		Number
Specify quantity of vials (100 pins/vial):		
Bott	om Pins (L Series)	553F48-4 + length
Master/Top/Build-up Pins		553F49-2 + length
(N	1 Series)	
Spo	ol Top Pins (J Series)	553F50-2 + length
Specify quan	tity of vials (1500 balls/vial):	
Con	struction Balls	546F97-8
• Pins are pa	ns are packaged in a secure, spill-proof plastic vial with hinged top.	
 12 vials per master carton. 		

How to Order Security Pins

Replace the "x" in the part number with the pin's skew number. Bottom pins use skews L (1) and R (2). Master pins use skews L (1), R (2) and S (3).

Example: #2 master pin with S skew is 407T334-097.

Description	Number
Specify quantity of pins (must be multiple of 20):	
Bottom Pin, #2	407T4x4-242
Bottom Pin, #3	407T4x4-270
Bottom Pin, #4	407T4x4-298
Bottom Pin, #5	407T4x4-326
Bottom Pin, #6	407T4x4-354
Master Pin, #2	407T3x4-097
Master Pin, #3	407T3x4-125
Master Pin, #4	407T3x4-153
Top Pin #1 (long)	407T43-4193
Top Pin #2 (short)	407T43-4158

How to Order Pyramid Security Pins

Suffix 3-digit length in thousandths of an inch to base number.

Descri	ption	Number
Specify	quantity of vials (100 pins/vial):	
	Bottom Pins (Nickel Silver)	695F244 + length
	Master/Build-up Pins/Top	695F252 + length
	(Brass)	

How to Order Pyramid High Security Pins

Suffix 3-digit length in thousandths of an inch to base number.

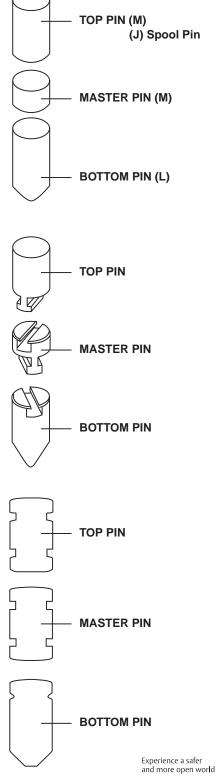
Description Number Specify quantity of vials (100 pins/vial):		
		Number
Bottom	Pins (Stainless Steel)	695F247 + length
Master	'Build-up Pins/Top	695F257 + length
(Stainle	ss Steel)	

How to Order Pyramid Bump Resistant Pins

Description		Number
Specify quantity of vials (100 pins/vial):		
	Size A	628F107142
	Size C	628F107236

How to Order Pyramid P6 Side Pins

Description	Number
Specify quantity of vials (20 pins/vial):	
P6 Side Pin	630F494



Corbin 7

ASSA ABLOY

Service Equipment

Replacement Pin for Kits

Key Systems

Cylinder Tool Kit No. CT-93

Kit No. (T-93 contains the following items (also available separately):
CT-4	Follower for 509" diameter plugs
CT-11	Key gauge for Corbin® X and Z Class System 70 and pre-System 70
CT-19	Tweezers
CT-21	Key gauge for Russwin® N Class System 70 and pre-System 70
CT-22	Key gauge for Russwin DH Class System 70 and pre-System 70
CT-23	Key gauge for Russwin 981 and 852 Classes
CT-54	Follower for .552" diameter plugs



Pyramid Tools

CT-20Pyramid plug follower (.495" diameter)CT-20KKey Gauge for Pyramid

Other Tools

CT-5	Pin Chamber Reamer
CT-7	Pin Chamber Burring Tool
CT-10	Loading tool for CK4400 Series and IC cylinder shells

Cylinder Installation Wrench No. CT-80

CT-80 is for interchangeable core mortise cylinders. It is used to:

- Install and remove Corbin Russwin interchangeable core mortise cylinder housing without marring cylinder scalp finish.
- Test cam operation before fastening the mortise cylinder set screw.
- Align the pins of the throw member before installing the core.



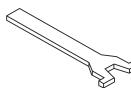
Corbin 7 ASSA ABLOY

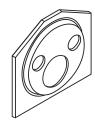
Other Cylinder Parts

Service Equipment

Key Systems









Screws	
438F41 -8	Cam screw, mortise cylinder and RFC padlocks
438F42-8	Cam screw, IC mortise cylinder
488F08-8	Mortise cylinder set screw packet (1 screw), standard cylinder size
488F10-8	Mortise cylinder set screw packet (1 screw), master ring
021F68-8	Rim cylinder mounting screw, 2-9/32" long for 1-3/8" - 2-1/2" doors
021F71-8	Rim cylinder mounting screw, 3-1/8" long for 2-3/4" - 3-1/2" doors
Disposable Core 10 Packs	, , , , ,
627F00-9	Corbin Russwin LFIC
707F21-9	Corbin Russwin SFIC
Tailpieces	
655F00-8	5/8" horizontal for rim cylinder CR3000-058
655F01-8	5/8" horizontal for IC rim cylinder CR3080-058
582F29-8	1-1/4" horizontal for IC rim cylinder CR3080-114
490F55-8	1-3/8" horizontal for rim cylinder CR3000-138
253F85-8	1-7/8" horizontal for IC rim cylinder CR3080-178
483F09-8	1-7/8" vertical for IC rim cylinder CR3080-178V
253F76-8	
	2" horizontal for rim cylinder CR3000-200
413F48-8	2" vertical for rim cylinder CR3000-200V
284F13-8	3-1/8" horizontal for IC rim cylinder CR3080-318
253F77-8	3-1/2" horizontal for rim cylinder CR3000-312
413F49-8	3-1/2" vertical for rim cylinder CR3000-312V
778F778	For CR2000-031 & CR2000-031H cylinders
778F768	For CR2000-031-7 & CR2000-031H-7 cylinders
622F30-8	For CR2000-033 & CR2000-034-7 cylinders
622F29-8	For CR2000-034-6 cylinder
682F29-8	For CR2000-037 & CR2000-033-7 cylinders
596F89-8	For CR2000-038 cylinder
489F02-8	For CR2000-051 cylinder
680F60-8	For CR2000-039 cylinder
681F60-8	ForCR 2000-039L cylinder
Rim Cylinder Back Plates	
253F75-8	For standard and Pyramid rim cylinders
135F10-8	For master ring rim cylinders
Retainers	
173F79-8	.020" thick for CR2001 -051 cylinder
368F91-8	.030" thick for rim, CR2200, CR2210 & CR3000 Series cylinders
488F92-8	.032" thick for CK4200 and 1400/4300 Series locks
333F99-7	For CK4400 Series Locks, 4300 Series Cylinders, 8000 cores and Pyramid
655F41-5	For CR3080 IC rim cylinder
680F64-5	Threaded cap for CR2000-033, 034, 037, 039, Security & Pyramid KIL cylinders
585F31-2	Cap pin for above
Springs (Ordered in multiple	s of 100)
585F32-7	For CR2000-033, 034, 037, 039, Security & Pyramid KIL cap pin)
792F997	IC Conventional & Security
603F20-7	Fixed Core Conventional & Security
026F75-7	Hotel Mortise blocking pin
697F50-7	All Pyramid Cylinders
314F98-7	For CR2001-034 indicator
Spring Covers	
217F42-2	5-pin brass (Rim/Mortise/IC)
217F44-2	
	b-nin brass (Rim/N/ortise/IC/Pyramid IC)
31/F88_7	6-pin brass (Rim/Mortise/IC/Pyramid IC) 6-pin stainless (2000 Series Knob/Lever)
314F88-7	6-pin stainless (2000 Series Knob/Lever)
217F43-2	6-pin stainless (2000 Series Knob/Lever) 7-pin brass (Rim/Mortise/IC/Pyramid Rim & Mortise)
	6-pin stainless (2000 Series Knob/Lever)

Copyright @ 2001-2020, ASSA ABLOY Access and Egress Hardware Group, Inc. All rights reserved. Reproduction in whole or in part without the express written permission of ASSA ABLOY Access and Egress Hardware Group, Inc. is prohibited. Patent pending and/or patent www.assaabloydss.com/patents.

Experience a safer and more open world Key Systems.49

Corbin 7

ASSA ABLOY

Policies and Procedures

Key Systems

Procedures

Corbin Russwin keying systems utilize the Standard Key Coding System illustrated on the following pages. To ensure prompt and accurate processing, purchase orders should be written using these key symbols to describe each master keyed item. In addition to the key symbol, Corbin Russwin requires the following information on the keying system for ALL orders:

- End User (job) Name
- City, State, Zip Code
- Special key bows or key stamping
- VKC/CKC requirements (see page 6)

New Systems or New Branches of Existing Systems

Indicate system expansion in terms of estimated numbers of key combinations, not doors. All of this information is essential at the inception of a keying system in order for Corbin Russwin to ensure accommodation of the end user's present and future needs. Advise as follows:

- How many levels of keying?
- Plan for a construction master key?
- Any selective master keys, such as ENG?
- How many changes for each master?
- How many masters for each grand master? If mixing Corbin Russwin cylinder types, indicate clearly where each type of cylinder will be used within the expansion parameters:
- Which masters or grands have security cylinders under them?
- Which have interchangeable cores?
- Which have master ring?
- Which have conventional cylinders?

Existing System Add-Ons

For prompt processing, orders must include a positive identification for the keying system in addition to the job name, city, state and zip code. Any ONE of the following is positive ID:

- Registry number stamped on any existing factory master key
- Previous factory order number together with the year of that order

Letters of Authorization

No letter is needed when the items are to be drop shipped directly to the end user. In all other cases, to preserve the security of the end user's keying system, Corbin Russwin requires a letter of authorization on the end user's letterhead to obtain the following:

- Bitting lists
- Security blanks and cut keys
- Master level cut keys
- Protected key blanks, cylinders and plugs
- Pyramid key blanks, cylinders, and plugs

The letter of authorization can be brief but should include a specific description of what is being authorized for release, and a positive key system identification.

Pyramid Key Discard Policy

It is essential that cut keys and key blank distribution policies and procedures be maintained and enforced for all Pyramid products.

Authorized Pyramid Distributors

Pyramid is a system-based product. An authorized distributor can stock Pyramid upon specific written authorization from the primary systems administrator of the facility. Authorized distributors have the ability to receive product, key product, cut keys and distribute the product to the facility.

Authorized Pyramid distributors who carry inventory for a specific system must provide valid receipts and disbursements of all Pyramid products, specifically key blanks/cut keys. All Pyramid key blanks to be maintained in the possession of an authorized Pyramid distributor must be accounted for. Any defective, incorrectly cut or damaged Pyramid key blanks must be retained in the distributor's possession to be reviewed and collected by a representative of ASSA ABLOY Door Security Solutions.

XYZ Corporation

1 Main St. Anytown, USA 00001 (203) 555-5555

(Current Date)

Corbin Russwin Architectural Hardware Key Systems Dept.

We authorize Acme Distributors to obtain a copy of the bitting list for our keying system GGMX5555. We also authorize them to order the quantities of master keys on our attached purchase order 1234AB.

Sincerely,

Gordon Morris Security Director

Pyramid Primary System Administrators

Any defective, incorrectly cut or damaged Pyramid key blank must be destroyed.

Pyramid Key Warranty

Pyramid key blanks are covered by a 5-year warranty as outlined in the current list price book.

2- and 3-Level Systems

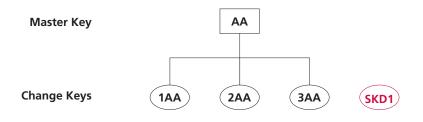
How to Establish Key Systems

Key Systems

To Specify a Simple Master Key System (2 Levels of Keying)

The master key symbol consists of TWO letters, such as **AA**. The change key numbers are added to the master key letters. The numbers come FIRST: **1AA**, **2AA**, **3AA**, etc.

When locks are required which are not operated by the master key or other change keys in the system, they are referred to as "single keyed" and given symbols **SKD1**, **SKD2**, etc. When all higher levels of master keys are to be disallowed, suffix (**NMK**) to the symbol of the key which is to operate. This means "not master keyed." Cylinder 1AA(**NMK**) is operated by **1AA** only. The **AA** master is blocked from operation.

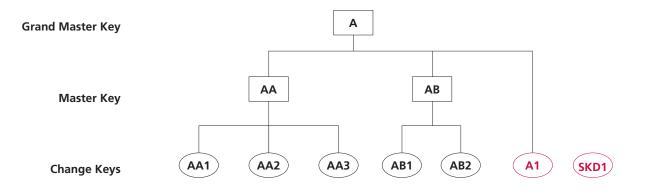


To Specify a Grand Master Key System (3 Levels of Keying)

The grand master is assigned any ONE letter, such as A. The master keys under this grand are assigned TWO letters, the first of which must be the same as the grand: **AA**, **AB**, **AC**, etc. are all masters under grand **A**. Masters **BA**, **BB**, **BC**, etc., are all under grand **B**. Caution: Do not use the letters **I**, **O** or **Q** because of possible confusion with the numerals 1 and 0, respectively. Also do not use the letter **X** due to confusion with cross keying. Change key numbers come after the letters. For master keys beyond **AZ**, insert a numeral between the letters to designate which pass through the alphabet they represent. **A2A** through **A2Z** represents the second pass of masters under grand **A. A3A** through **A3Z** would be the third. Change keys under these masters have the numbers suffixed in the usual way: **A2A1**, **A2A50**, etc.

If the cylinder is to be operated by its change key and nothing lower than the single lettered GMK, the change number is added to the GMK symbol. This is illustrated by the example **A1** in the schematic shown. When locks are required which are not operated by ANY master keys or other change keys in the system, they are referred to as "single keyed" and given symbols **SKD1**, **SKD2**, etc.

When all higher levels of master keys are to be disallowed, suffix (**NMK**) to the symbol of the key which is to operate. This means "not master keyed" and can be applied to any level in the system. Cylinder **AA1** (**NMK**) is operated by **AA1** only. The **AA** master and **A** grand are blocked from operation. Cylinder **AA** (**NMK**) would be operated by the **AA** master only. Grand **A** does not operate.



Copyright @ 2001-2020, ASSA ABLOY Access and Egress Hardware Group, Inc. All rights reserved. Reproduction in whole or in part without the express written permission of ASSA ABLOY Access and Egress Hardware Group, Inc. is prohibited. Patent pending and/or patent www.assaabloydss.com/patents.

Experience a safer and more open world Key Systems.51

Corbin 7 ASSA ABLOY

How to Establish Key Systems

4-Level Systems

Key Systems

To Specify a Great Grand Master Key System (4 Levels of Keying)

The great grand master key is assigned the symbol **GGM**. The rest of the symbols are the same as those in 3-level systems: The GMKs are assigned single letters, e.g., A, B, C, D, etc. Caution: Never use X for a grand master key due to the confusion which will result with cross keying symbols presented on page 52.

Masters under each GMK are assigned two letters, the first of which is the same as its respective grand master key. Change key numbers come after the letters. Changes

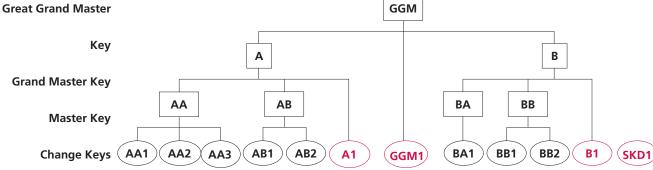
under the grand (A1, B1, etc.) and masters beyond AZ are handled exactly as in the 3-level system already described.

Changes directly under a grand are also handled as illustrated in the 3-level system. For changes directly under the **GGM** with no intermediate level masters, the change number is added directly to **GGM** as shown by the example **GGM1** in the schematic.

When locks are required which are not operated by ANY master keys or other change keys in the system, they are referred to as "single keyed" and given

symbols SKD1, SKD2, etc.

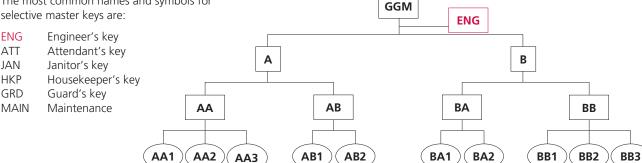
When all higher levels of master keys are to be disallowed, suffix (NMK) to the symbol of the key which is to operate. This means "not master keyed" and can be applied to any level in the system. Cylinder AA1 (NMK) is operated by AA1 only. The **AA** master, **A** grand and **GGM** are all blocked from operation. Cylinder AA (NMK) is operated by the **AA** master only. Grand **A** and the **GGM** do not operate. Cylinder **A** (**NMK**) would be operated by the **A** grand only, without the **GGM**.



Selective Master Keys

It is often useful in large keying systems to issue a high level master key to maintenance personnel which allows access across all master and grand master key boundaries of a keying system. A selective master key is usually very close to the system's top master key, both physically and through its realm of access. Nevertheless, it must be blocked from operating in many areas.

The most common names and symbols for selective master keys are:



ENG

ATT

JAN

HKP

GRD

Copyright @ 2001-2020, ASSA ABLOY Access and Egress Hardware Group, Inc. All rights reserved. Reproduction in whole or in part without the express written permission of ASSA ABLOY Access and Egress Hardware Group, Inc. is prohibited. Patent pending and/or patent www.assaabloydss.com/patents.

To designate that a lock be operated by a selective master key, suffix the symbol in parentheses to the standard symbol. Example: AA1 (ENG). This must be added

every time the selective key is to operate and left off whenever the selective key is NOT to operate. For instance, you may lay out a system in which key **AA1** is to operate two different offices. Inside one of them is an electrical cabinet which must be accessible to maintenance personnel carrying the ENG

key. That lock must be specified as AA1 (ENG) while the lock for the other office must be specified as **AA1**. Change keys directly under the selective key, such as **ENG1**, are operated by all higher level keys, such as **GGM**.

I.ike cross keying, a selective master key is a convenience feature which decreases the security of the cylinders it operates and limits the expansion and flexibility of the overall keying system.

ASSA ABLOY

How to Establish Key Systems

Key Systems

Convenience May Reduce Cylinder Security and Hinder System Expansion

Whenever two or more different keys such as **AA1** and **AA2** are both required to operate the same cylinder, the cylinder's security is reduced. This is called *cross keying*. When the cross keying occurs under all the same higher level keys, such as **AA1** and **AA2**, it is known as *controlled* cross keying. When it combines keys under different higher level keys, such as **AA1** and **AB1**, it is known as *uncontrolled* cross keying.

In addition to reducing the security of the cylinder, cross keying usually imposes limits on the flexibility and expansion of the overall keying system. This is especially true of uncontrolled cross keying. For these reasons, it is strongly recommended to allow personnel to carry more than one key. Cross keying should be discouraged whenever possible. However, when cross keying is required, it is specified as follows, and should be summarized at the beginning of each order.

Case #1

Cylinder requires its own change key. The illustration depicts part of a small medical building where two doctors share a common receptionist. The receptionist gets the **AA3** key. Each doctor carries a key which operates only one office, but is also cross keyed into the entrance from the corridor.

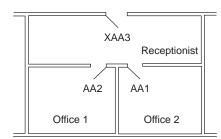
Determine the symbol of the change key (example: **AA3**). Then prefix the letter X (example: **XAA3**). Then list all keys which are to operate in an "operated by . . ." phrase. Example: "**XAA3** operated by **AA1, AA2, AA** and **A**". Note that **X** is a *cylinder* specification only. The keys for cylinder **XAA3** are designated **AA3**.

Case #2

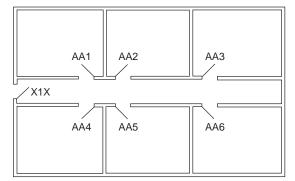
Cylinder does NOT require its own change key. This illustration depicts a section of a floor in a dormitory. Each student's bedroom key operates the hall door lock. There is no need to construct a key which operates only the hall door.

In this case, place an **X** at both the beginning and end of the symbol and a number between them. Example:

X1X, X2X, etc. Again, *always* include the "operated by . . . " phrase with a complete listing of key symbols to operate.



XAA3 operated by AA1, AA2, AA and A.



X1X operated by AA1 through AA6, AA and A.

The ASSA ABLOY Group is the global leader in access solutions. Every day, we help billions of people experience a more open world.

ASSA ABLOY Opening Solutions leads the development within door openings and products for access solutions in homes, businesses and institutions. Our offering includes doors, frames, door and window hardware, locks, perimeter fencing, access control and service.



For additional information, contact your ASSA ABLOY Door Security Solutions sales consultant or visit **www.corbinrusswin.com**.

In U.S.

Corbin Russwin Architectural Hardware 225 Episcopal Road Berlin, CT 06037 Phone: 800-543-3658 Fax: 800-447-6714 www.corbinrusswin.com

In Canada

ASSA ABLOY Door Security Solutions Canada 160 Four Valley Drive Vaughan, Ontario Canada L4K 4T9 Phone: 800-461-3007 Fax: 800-461-8989 www.assaabloydss.ca

Corbin Russwin is a brand associated with ASSA ABLOY Access and Egress Hardware Group, Inc., an ASSA ABLOY Group company. Copyright © 2001-2020, ASSA ABLOY Access and Egress Hardware Group, Inc. All rights reserved. Reproduction in whole or in part without the express written permission of ASSA ABLOY Access and Egress Hardware Group, Inc. is prohibited. Patent pending and/or patent www.assaabloydss.com/patents.