

7800/8200

Series Mortise Locks



Table of Contents

8200/R8200/7800 Mortise Locks



Table of Contents

Specifications & Certifications	
Windstorm Certifications	2
Features	3
Simplí™ Roseless Trim & R8200 Mortise Lock.s	4
Studio Collection Levers & Trim	5-7
Coastal Series™ & Standard Levers & Trim	8-9
Thumbturn Designs	10
Emergency Releases, Indicators & Accessories	11
Escutcheon Designs	12
Freewheeling (FE) Trim Design, ADA & Handicap Warning	13
Behavioral Health Series™ Trim	14
7800 PT Push/Pull Trims & 7800/8200 Anti-Vandal Option	15
7800 Knob and Escutcheon Designs	16
Functions & Descriptions	17-23
Electrical Functions & Monitoring Options	23-24
Electrical Requirements & Accessories	25
Cylinders	26
Cylinders & Rosettes	27
Cylinder Requirements & Cams	28
Strikes & Fronts	29
Mechanical Options	30
Cylinder Options	31-32
How to Order, Finishes, Packaging & Security Screw Chart	33
How to Order Gramercy Series Levers	34
Multi-Functional Lockbody	35
Architectural Specifications	36

Guide™ SARGuide

- The SARGuide illuminated mortise lock increases visibility of exit locations in dark or smoke-filled passages, supplementing existing codes for egress lighting
- SARGuide utilizes state-of-the-art FLATLITE electroluminescent lighting from E-Lite Technologies Inc.

- Green-blue electroluminescent light provides unsurpassed visibility in low light conditions
 SARGuide can be wired for continuous operation or activation by fire alarm system
 Mortise lock are placed low enough on a door to provide an extended window of opportunity for safe emergency egress
 Supplements building exit signs required by code

 - Intuitive operation. Integral "EXIT" signage guides users directly to the means of egress
 - SARGuide can be ordered by adding the TL option to any 8200 series mortise lock with WT Trim, which allows free egress
 - Additional TL- Information available page 12

LiteGuide™

On The Cover

As part of their promise to provide innovative solutions to their customers, certain ASSA ABLOY Group brands offer the LiteGuide™ system, a luminescent egress marking system. LiteGuide™ installation is facilitated by ASSA ABLOY's ElectroLynx®, a universal quick-connect system that simplifies the electrification

LiteGuide™ is a registered trademark of ASSA ABLOY Inc.



8200 Mortise SARGuide

Hardwiring Made Easy®



As part of their promise to provide innovative, fast and effective high security solutions to their customers, certain ASSA ABLOY Group brands offer ElectroLynx®, a universal quick-connect system that simplifies the electrification of the door opening.

ElectroLynx® is a registered trademark of ASSA ABLOY Inc.



MicroShield®

As part of their promise to provide innovative solutions to their customers, certain ASSA ABLOY Group brands offer the MicroShield® technology, a silver-based antimicrobial coating designed to inhibit the growth of bacteria. MicroShield® is a registered trademark of Yale Security Inc., an ASSA ABLOY Group company.

MicroShield® Coating

- Revolutionary finish coating available on all SARGENT product lines, utilizes a silver-based antimicrobial compound from Agion Technologies
- As an integral part of the finish coating, MicroShield® lasts for the life of the hardware
- MicroShield® coating permanently suppresses the growth of bacteria, algae, fungus, mold and mildew. It is effective against a broad spectrum of bacteria.
- Non-toxic and completely safe. The Agion antimicrobial compound is EPA and NSF approved and FDA listed for use in medical and food preparation equipment.
- Applications: Anywhere there is need for a clean environment (hospitals, laboratories, schools, medical centers, daycare, food processing etc.)



Agion has achieved:



Agion's silver antimicrobial has been certified for its material content, recyclability, and manufacturing characteristics. Cradle To Cradle Certified^{CM} products meet established standards for human health, environmental health and recvclability

Cradle To Cradle Certified CM is a certification mark of MBDC.

• 8237 Multi-function Lock LNJ LHRB

SARGENT

ASSA ABLOY

Specifications & Certifications

8200/R8200/7800 Mortise Locks

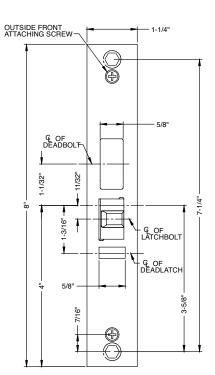
Certification Compliance

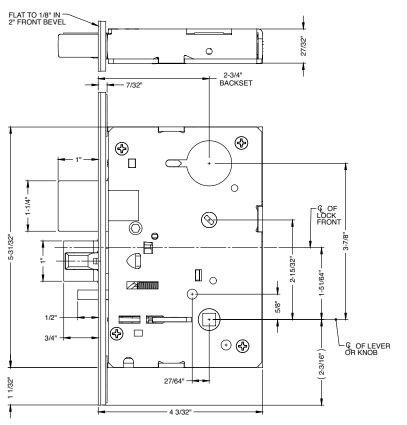
ANSI/BHMA	Certified to ANSI/BHMA A156.13 Series 1000 Operational Grade 1 and Security Grade 1 with all standard trims. ANSI/ASTM F476-84 Grade 40 with concealed mortise cylinder. Note: LFIC (Removable) Cylinders and SFIC Cylinders do not meet Security Grade 1 requirements.		
ADA Ł	Meets A117.1 Accessibility Code. Meets BOMA International 4.13.8 Complies with American Disability Act; Consult local authorities		
UL-cUL	UL and cUL Listed to US and Canadian safety standards for A label 4×10 single and 8×10 double (3 hour fire door) and lesser class doors, stamped letter F and UL symbol on armored front indicate listing		
Positive Pressure	Meets ANSI/UL 10C, Positive Pressure Fire Test of Door Assemblies		
California	California State Reference Code (Formerly Title 19, California State Fire Marshal Standard) All levers with returns comply; levers return to within 1/2" (13mm) of door face		
Tornado and Hurricane Codes	See page 2		

Any retrofit or other field modification to a fire rated opening can potentially impact the fire rating of the opening, and Sargent Manufacturing Company makes no representations or warranties concerning what such impact may be in any specific situation. When retrofitting any portion of an existing fire rated opening, or specifying and installing a new fire-rated opening, please consult with a code specialist or local code official (Authority Having Jurisdiction) to ensure compliance with all applicable codes and ratings.

8200 & 7800 Lockbody Dimensions

(R8200 Lockbody not shown)





Note: R8200 and 8200 lockbodies are dimensionally the same except for the through-bolt locations

Explanation of the 8200/7800 Lockbody types:

Lockbody Type¹	Trim Available x Lockbody type	Standard 8200 Door Prep	Through Bolted Trim	Multi-function lockbody available	How to order lockbody only
8200	Lever x Rose/Escutcheon	Yes	Yes	Yes	82 x Function x Finish ³
7800	Knob x Rose/Escutcheon	Yes	Yes	Yes	78 x Function x Finish ³
R8200	Simplí™ roseless trim	No	Yes ²	Yes	R82 x Function x Finish ³
8200 for ALP	ALP Push/Pull Trim	Yes	Yes	Yes	Six Digit Part # determined by function*
7800 PT	PT Push/Pull Trim	Yes	Yes	Yes	Six Digit Part # determined by function*

¹ Lockbodies can only be used with the specified trim

² Through Bolt locations are different from standard trim, special door prep required

³ Note: Cylinder and trim not included. Outside front, strike and screw pack are included

^{*} See Price book; **Note:** Outside Fronts, Strikes, Cylinders and Trim are NOT included

Windstorm Certifications

8200/R8200/7800 Mortise Locks



Windstorm Certifications: Florida Building Codes & UL Listings

SARGENT Manufacturing's products meet building codes that require hurricane, windstorm and FEMA certifications, including some of the most stringent building codes as specified in the Florida Building Code, Miami Dade Code and the International Building Code. Listed below are certifications and standards met by the 7800/8200 lock.

Florida Building Code: FL2998

UL Certification Directory: ZHEM.R21744 - Latching Hardware

ANSI/SDI-BHMA A250.13	"Testing and Rating of Severe Windstorm Resistant Components for Swinging Door Assemblies"
ANSI/ASTM E330	"Standard Test Method for Structural Performance of Exterior Windows, Doors, Skylights and Curtain Walls by Uniform Static Air Pressure Difference"
ANSI/ASTM E1886	"Standard Test Method for Performance of Exterior Windows, Curtain Walls, Doors, and Impact Protective Systems Impacted by Missile(s) and Exposed to Cyclic Pressure Differentials"
ASTM E1996	"Standard Specification for Performance of Exterior Windows, Curtain Walls, Doors and Impact Protective Systems Impacted by Windborne Debris in Hurricanes"
(TAS) 201	"Impact Test Procedures"*
(TAS) 202	"Criteria for Testing Impact and Non-Impact Resistant Building Envelope Components Using Uniform Static Air Pressure"
(TAS) 203	"Criteria for Testing Products Subject to Cyclic Wind Pressure Loading"*

^{*} Published in the "Florida Building Code"

UL Certification Directory: ZHLL.R21744 - Products for Use in Windstorm-rated Assemblies

Certifications to meet assembly requirements are done in conjunction with doors from ASSA ABLOY Group companies CECO DOOR and CURRIES.

ASTM E330	"Standard Test Method for Structural Performance of Exterior Windows, Doors, Skylights and Curtain Walls by Uniform Static Air Pressure Difference"
ANSI/ASTM E1886	"Standard Test Method for Performance of Exterior Windows, Curtain Walls, Doors, and Impact Protective Systems Impacted by Missile(s) and Exposed to Cyclic Pressure Differentials"
ASTM E1996	"Standard Specification for Performance of Exterior Windows, Curtain Walls, Doors and Impact Protective Systems Impacted by Windborne Debris in Hurricanes"
AAMA/WDMA/CSA 101/I.S.2/A440	"Standard/Specification for Windows, Doors, and Unit Skylights"
FEMA Publication 320	"Taking Shelter From the Storm: Building a Safe Room for Your Home or Small Business", investigated with respect to impact and pressure requirements only.
FEMA Publication 361	"Design and Construction Guidance for Community Safe Rooms", investigated with respect to impact and pressure requirements only.
ICC 500	"ICC/NSSA Standard for the Design and Construction of Storm Shelters", investigated with respect to impact and pressure testing. Minimum missile impact speeds vary with the design wind speed desired for a particular product. Table 305.1.1 of ICC 500 correlates design wind speed to the minimum missile speeds.

ASSA ABLOY

Δ

8200/R8200/7800 Mortise Locks

The patented SARGENT Mortise Locks are designed and constructed with high quality components to provide maximum security, performance and durability. These locks represent over a century of innovation and experience in manufacturing hardware and are the industry's benchmark for mortise locks: strong, durable, flexible, innovative and secure.

Specifications

- For Doors 1-3/4" (44mm) thick standard
- Backset 2-3/4" (70mm) only
- Outside Front Plate Brass, bronze or stainless steel. 8" (203mm) x 1-1/4" (31mm), ANSI/BHMA Standard A156.115
- Front adjustable at any angle from flat to beveled 1/8" (3mm) in 2" (51mm)
- Hubs for Knobs/Levers
 - 7800: sintered iron copper infiltrated
 - 8200: cold forged steel
 - R8200: investment cast steel
- Auxiliary Deadlatch is stainless steel and non-handed
- Specify hand on order; easily field reversible (if no hand is specified RH will be provided)
- Strike: Brass, bronze or stainless steel; ANSI Standard; curved lip, non-handed (strike box optional)
- Keys: Two, nickel silver (control key or emergency key must be ordered when required)
- Cylinder: Brass, size #41 (1-1/8") standard (except for Freewheeling, size #46 (1-3/4"))
- Can be masterkeyed or grand masterkeyed.
 Construction keying available. LA standard keyway
- Stile: 4-1/2" (114mm) minimum stile for 7800/8200/R8200, 4-3/4" (121mm) minimum stile for electrical function locks
- Door Prep: ANSI/BHMA A156.115 or A156.115W modified per template (see template)
- Warranty: 10 year limited warranty, 2 year limited warranty on electrified locks. Warranty limited to replacement of lockbody and/or components

Maximum Strength & Durability

- Certified to and exceeds ANSI/BHMA A156.13, Series 1000, Operational Grade 1 and Security Grade 1 with all standard trims
- Exceeds cycle testing requirements by 14 times the ANSI/BHMA A156.13 Grade 1 standard
- Case: 12 gauge heavy duty wrought steel, zinc dichromate plated. Thickness 7/64" (3mm) (.109")
- 1/8" (.125") cold-rolled steel inside front holds lock securely in door
- Heavy duty wrought steel hubs and high carbon steel spring cartridge provide superior strength and cycle life for 8200 locks
- Latchbolt is stainless steel with 3/4" (19mm) projection one-piece, anti-friction reversible latch
- Deadbolt is one-piece hardened stainless steel with 1" (25mm) projection
- Optional 8200 stainless steel hubs for Institutional setting (specify 3- option)
- Patent pending and/or patent www.assaabloydss.com/patents



- Aesthetic design. Many escutcheon and lever styles available to match a wide range of styles
- Many standard architectural grade finishes, including Polished Nickel (US14) & Satin Nickel (US15) finishes
- 53 functions including 4 electrical functions. The most in the industry for a broad range of applications
- Versatile. Offered for door thicknesses ranging from 1-3/8" (35mm) to 6" (152mm)
- Available with vandalism deterrent trim and/or secure fastener options Torx® and spanner screws for high abuse conditions
- Available with push/pull trim, perfect for hospital applications

Innovation

- First in the industry to offer a multi-functional lockbody that embodies 8 functions in 1 lockbody
- Easy operation. Only 30° of lever rotation required to retract latchbolt
- Lever springs contained inside of the lock case for easier installation
- SARGENT's revolutionary MicroShield® available. This antimicrobial silver-based finish coating permanently suppresses the growth of bacteria, algae, fungus, mold and mildew. EPA and NSF approved and FDA listed
- Broad offering of electro-mechanical configurations offer higher security for the most demanding access/egress control applications featuring ElectroLynx® quick connectors

Security

- Multiple security trim options available: free-wheeling, security escutcheon and anti-vandal pull trim (patent pending)
- Security key systems available (Degree, Signature, Keso, Keso F1, & XC)

Maximum Flexibility

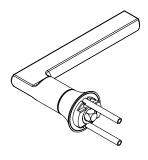
 Fast and easy installation. Lock is easily re-handed without removing parts or opening the lock case

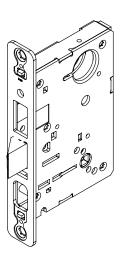
This elegant trim by SARGENT seamlessly unifies the lever and the door. Compatible with most Studio Collection and Coastal Series decorative levers, Simplí creates a flawless aesthetic vision on any door opening.

Simpli is offered on the R8200 Series mortise lock, which was specially designed to accept the roseless trim. In addition to the R8200 Series, Simpli is also available with the RDL Series tubular locks and Harmony R8200 Series mortise locks.

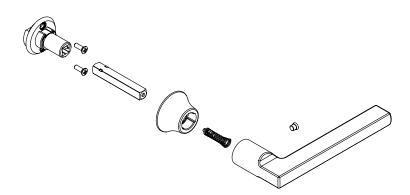
- Certified to and exceeds ANSI/BHMA A156.13, Series 1000, Operational Grade 1 and Security Grade 1
- Offered with most 8200 functions
- Available with Coastal Series and many Studio Collection levers (except MC, MK, MN, MP, MT, Gramercy Series, Wooster Square and Grant Park)
- Selected levers return within ½" of the door face
- Simpli roseless trim is not compatible with the 8200 lockbody; can only be used with R8200 locks
- All standard cylinder options are available
- Patent pending and/or patent www.assaabloydss.com/patents

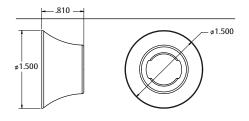






Exploded view of the Simpli™ roseless trim and R8200 lockbody





Studio Collection Levers

8200/R8200 Mortise Locks



Studio Collection trim is available in a broad array of designs and finishes. It allows for uniformity throughout a facility using the 8200, R8200 and 7900 Series Mortise Locks, Access Control Products, 80 Series Exit Devices, DL and RDL Series Tubular Locks.

All levers meet ADA compliance for national codes. Visit the online Decorative Hardware Product Selector at selector.sargentlock.com to mix and match styles and finishes.

Centro Series		Notting Hill Series (Handed Levers)		Aventura Series	
	MC ²		MA		МВ
	MD		MQ		ME
	MJ		MT ²		MF
	MP ²		ММ		NF¹
	ND¹		MY¹		MG
	NJ¹	Rialto Series (MZ Lever is Handed)			MI
			МО		MW¹
			MZ¹		

 $^{^{1}}$ Lever returns within 1/2" (13mm) of door face

² Levers are not available with Simpli™ Roseless trim

Studio Collection Levers

8200/R8200 Mortise Locks

SARGENT ASSA ABLOY

Odéon Series































 MX^1

MV



NS¹



 NU^1

Gramercy Series²/3

































Wooster Square²/4



H001



H0021



H003



H004



H005¹



H0061

Grant Park²



H007



H008



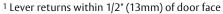
H009



H010



H011



² Levers are not available with Simpli™ Roseless trim

³ Gramercy levers are customized. See page 34 for ordering information

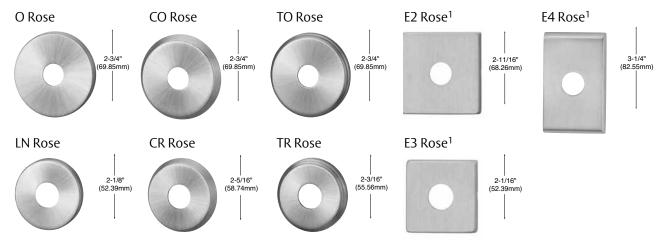
⁴ H003-H006 - Contain white or black polycarbonate inserts. Not available with MicroShield® antimicrobial coating.

Studio Collection Trim

8200 Mortise Locks

SARGENT ASSA ABLOY

Roses (8200 Series)




Thumbturns

(8200 & R8200 Series)


Thumbturn backplate will match rose design chosen. See page 10 for more information.



SimplÍ™ Roseless Collar (R8200 Series)



Escutcheons (8200 Series)



¹ 1KA square cylinder collar and 130KA square backplate automatically supplied with E2, E3 and E4 roses.

8200 Mortise Locks

Coastal Series (8200 & R8200 Series)

Features

- All levers meet ADA compliance for national codes
- Not available with CO and TO roses
- Levers are solid cast brass
- Finishes available 3, 4, 9, 10, 10B, 10BE, 10BL, 14, 15, 20D, 26, 26D
- All lever height (+/- 1/16") measurements represent total distance from door face



Standard Levers

(8200 Series Only)

Features

- All levers meet ADA compliance for national codes
- Solid forged or cast
- Lever designs J, L and P have lever returns within 1/2" (13mm) or less of door face and meet California State Reference Fire Code
 All lever height (+/- 1/16") measurements represent total distance from door face

• All level height (1- 1/10) measurements repr	esent total distance from door lac			
A (Handed)	251/25 (127mm) 151/25 (127mm) 151/25 (49mm)		J	5-1/4* (133mm) (2mu L) (2mu L) (4/5/16* (8mm)	
В	5° (127mm) 		L	5* (127mm) 	
E	4-1/2° (114mm) (51mm) (51mm)		Р	5-1/2" (140mm) +/-5/16" (8mm)	
F	*** (114mm) +/-1-15/16° (49mm) +/-1-15/16°		W	4-1/2" (114mm)	

Coastal Series[™] & Standard Trim

8200/R8200/7800 Mortise Locks

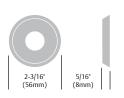
SARGENT ASSA ABLOY

Coastal Series Roses & Escutcheons

TR Traditional Rose

• Dual radii edge





CR Contemporary Rose

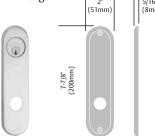
• Beveled edge





TE Traditional Escutcheon

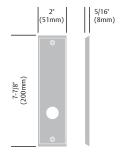
• Dual radii edge



CE Contemporary Escutcheon

• Beveled edge

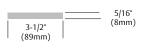




Standard Roses

L Rose





O Rose





E Rose



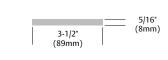


LN Rose



SL Rose





BH Rose



Thumbturn Designs

8200/R8200/7800 Mortise Locks

ASSA ABLOY

SARGENT

130KB Round Backplate

(Shown with Standard Turn)









- Round backplate supplied standard with L, O, LN roses and R8200 roseless trim
- Standard turn automatically supplied with sectional trim for R8200 & 8200 locks
- Specify T1, T2 or T3 as an option for decorative turns
- 1-1/2" (38mm) round brass or stainless steel plate
- Meets ADA Requirements

130KT Traditional Backplate

(Shown with Standard Turn)









- Dual radii edge backplate supplied standard with TO and
- Standard turn automatically supplied with sectional trim for R8200 & 8200 locks
- Specify T1, T2 or T3 as an option for decorative turns
- 1-3/4" (44mm) round brass plate
- Meets ADA Requirements

130LB Large Round Backplate

(Shown with Large ADA Turn)







- Available with R8200 & 8200 with sectional trim
- 40% larger than standard thumbturn
- Specify LB as an option for ADA turn
- 2" (51mm) round brass, zinc, or stainless steel plate & turn
- 130LT Traditional backplate, 130LC Contemporary backplate
- চু backplate ১ Meets ADA Requirements

126 T-Turn (7892 function only)



- 2-3/16" (56mm) round stainless steel backplate
- 2-3/8" (61mm) tall thumbturn
- Available in brass or bronze finishes only
- Surface mounted with three screws
- Order as "SST" trim with 7892 function

130KA Square Backplate

(Shown with Standard Turn)









• Square backplate supplied standard with E, E2, E3 or E4 roses

- Standard turn automatically supplied with sectional trim for R8200 & 8200 locks
- Specify T1, T2 or T3 as an option for decorative turns
- 1-1/2" (38mm) round brass or stainless steel plate
- Meets ADA Requirements

130KC Contemporary Backplate

(Shown with Standard Turn)









• Beveled edge backplate supplied standard with CO and CR roses

- Standard turn automatically supplied with sectional trim for R8200 & 8200 locks
- Specify T1, T2 or T3 as an option for decorative turns
- 1-3/4" (44mm) round brass or stainless steel plate
- Meets ADA Requirements

130KBH Turn for use with BHL Trim



- 11-1/2" (38mm) round stainless steel plate
- Only available with BHL trim

130KALP Turn for use with 8200 Mortise ALP Trim



- 2-3/4" x 1-13/16" rectangular shape
- · Brass or stainless steel housing
- · Only available with ALP trim
- · Meets ADA Requirements

130W Round Backplate

(Shown with Standard Turn)



- · Used with 7800 with sectional trim
- 1-1/2" (38mm) round brass or stainless steel plate

130KBHW Turn for use with 8200 BHW Trim



- 2-1/4" round
- Stainless steel
- Only available with BHW trim
- Meets ADA Requirements

SARGENT

ASSA ABLOY

Emergency Releases

184KB Emergency Release (used with R8200 & 8200 with sectional trim)



- 1-1/2" (38mm) round brass, bronze or stainless steel plate
- For 65, 66 and 68 functions only

Studio Collection Emergency Release

- 184KC Emergency Release Contemporary
- 184KT Emergency Release Traditional

184W Emergency Release (used with 7800 with sectional trim)



- 1-1/2" (38mm) round brass, bronze or stainless steel plate
- For 65, 66 and 68 functions only

184KA Emergency Release (used with E rose)



- 1-1/2" (38mm) square brass, bronze or stainless steel plate
- For 65, 66 and 68 functions only

Emergency Key 14-0057



- Carbon steel
- For 65, 66 and 68 functions only
- Must be ordered separately

Indicators

49- Option Visual Status Indicator for Non Secure Applications

- Designed to work with Classroom Security functions
- Red/White indicator plate standard, field replaceable OCC/VAC plate included



Inside Only

- Mounts on inside of door
- Not available with escutcheon trim
- Functions and Roses available:
 - 30, 36 & 37 Functions with 7800, 8200 and R8200 locks, CR, L, LN, TR, E & O Roses
 - 26, 29, 38, 39, 40 and 41 Functions with 7800, 8200, and R8200 locks & LN Roses Only
- As retrofit, order 185C x finish

49- Option Occupancy Indicator with Emergency Release

 Ideal for restrooms or conference rooms where easy determination of use needs to be made

OCC/VAC indicator plate

standard, field replaceable



185P

- Red/White plate includedMounts on outside of door
- Not available with escutcheon trim
- Emergency coin operated release standard
- Functions and Roses available:
 - 65, 66, 68 Functions with 7800, 8200, and R8200 locks, CR, E, L, LN, O & TR Roses
- As retrofit, order 185P x finish

50- Option Secured Indicator Rose

- Non-handed with lever and mounting posts field reversible
- VAC/OCC indicator plate standard, field replaceable Red/White plate included



- · Mounts on outside of door
- · Not available with escutcheon trim
- Available for the following functions: 24, 25, 26, 28, 29, 30, 36, 37, 38, 39, 40, 41, 43, 45, 50, 51, 52, 67 with Rose Trim only
- Patent pending design
- Not available with Roseless trim (R8200)
- For retrofit, order 185S x suffix x finish:

Suffix	Door Thickness
-1	1-3/8" (35mm)
-2	1-3/4" (44mm)
-3	2" (51mm)
-4	2-1/4" (57mm)

Accessories

130KBCVR Cap



- Thumbturn plate
- Covers hole in door when thumb turn is no longer needed

Note: For 49- and 50- Options, key will not retract latch when used with 37 and 38 functions

82-4023 Cap



- 2" round
- Covers hole for levers and roses

Door Thickness	Part Number
1-3/8"	82-4022
1-3/4"	82-4023
2"	82-4024
2-1/4"	82-4025

Trim One Side Kit

Refer to page 35 for a complete list of kits

Escutcheon Designs

8200 Mortise Locks

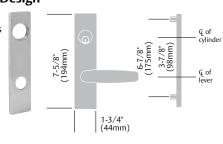
SARGENT ASSA ABLOY

Cylinders will protrude from escutcheon face on double cylinder functions only.

7-5/8" (194mm)

LE1/LE2 Escutcheon Design

- Escutcheon: LE-Cast
- LE1-(2) Exposed screws inside
- LE2-(2) Concealed screws inside
- LE1 is available with standard, Coastal & Studio Levers
- LE2 is available with standard levers only



(Shown with L Lever)

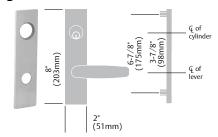
1-3/4" (44mm)

LE3/LE4 Escutcheon Design

- Concealed Cylinder designed Escutcheon, Exposed Barrel Only
- Escutcheon: LE-Cast
- LE3-(2) Exposed screws inside
- LE4-(2) Concealed screws inside
- Not available on double cylinder
- Only available with #41 size cylinders (Shown with L Lever) - limited keyway and key system offerings - see cylinders section
- · If cylinder is ordered separately: specify 78- for concealed cylinder
- LE3 & LE4 are available with standard levers only
- UL437 not available
- Not available with DG2 & DG3 cylinders

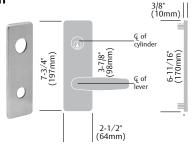
LW1 Escutcheon Design

- Escutcheon: LW1-Wrought
- (2) Exposed screws inside
- LW1 is available with standard levers only



LS Escutcheon Design

- Escutcheon: LS-Forged
 Security Trim: Cylinder is protected by the Escutcheon
- (4) Spanner security screws are exposed on inside trim standard
- LS is available with standard levers only

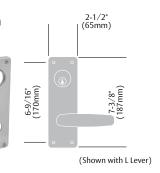


(Shown with L Lever)

Note: The LS Escutcheon is not available with cylinder options: 10-63-, 11-60-, 11-63-, 11-64-, 60-, 63-, 64-, 70-, 72-, 73-, 65-73-, 65-73-7P-, 73-7P-, 81-, 82-, 83-, 84-, F1-82-, F1-82- & F1-83-. Also not available with electrified functions: 70, 71, 72, 73

WT Escutcheon Design

- Escutcheon: WT-Heavy wrought
- Surface mounted both inside and outside
- (4) Exposed screws both inside and outside
- WT is available with standard levers only



SARGuide™ 8200 Mortise Lock (TL- Option)

- Escutcheon: TL-WT Heavy wrought
- Surface mounted both inside and outside
- (4) Exposed screws both inside and outside
- SARGuide opening 2" x 3/4"

€ of lever

TL-WT is available with standard levers only



SARGuide

Note: SARGuide is only available with TL- WT Escutcheon.

SARGuide[™], with integrated electroluminescent "EXIT" signage, addresses the increasing concern about safe public egress, particularly in low-visibility conditions. SARGuide™ can be wired for continuous operation or for operation only when an emergency alarm is activated.

- Lamp can be used on internal trim (for external trim, consult factory)
- Includes all features of the 8200 Mortise Lock
- Available with WT escutcheon design only and all standard lever designs. Must specify TL- Option when ordering

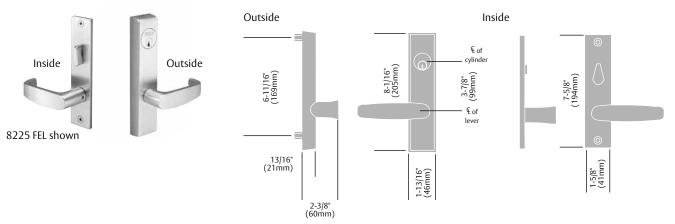
SARGuide™ Features

- Illuminated utilizing the patented FLATLITE® electroluminescent lamp embedded within the mortise lock escutcheon
- Dual voltage: 24VAC or VDC input with battery back-up
- Lamp replacement kit available

Freewheeling (FE) Trim Design ADA and Handicap Warning

8200 Mortise Locks

SARGENT ASSA ARIOV



Vandal Resistant Freewheeling Lever

Maximum projection varies by lever design. Largest projection is "A" lever – 3-9/16" (90mm)

Features

The Freewheeling Mortise Trim is designed for areas that are susceptible to vandalism including schools, universities, public buildings, back doors of businesses and any exterior doors where excessive or abusive force might be applied to the lever handle trim.

This design allows the outside lever handle to swing freely, down to 70°, in the "locked" mode. This eliminates resetting the trim after vandalism attempts because the lever automatically returns to its original position.

- For 1-3/4" (44mm) doors standard. For 2" (51mm) and 2-1/4" (57mm) thick doors, must specify door thickness on order
- Vandal resistant trim

- Meets or exceeds ANSI/BHMA A156.13 Series 1000 Operational Grade 1 and Security Grade 1. LFIC (Removable) and SFIC cylinders do not meet Security Grade 1
- Forged brass outside escutcheon trim provides added protection against vandalism
- Stainless steel lever bushing protects against wear
- Stainless steel lugs and through-bolted trim design for proper alignment and increased security
- Functions available 04, 05, 16, 24, 25, 26, 31, 35, 36, 37, 38, 39, 40, 50, 51, 65, 66
- Levers A, B, E, F, J, L, P, W available
- Lever designs J, L and P have lever returns

- within 1/2" (13mm)
- Cylinder will protrude from escutcheon face on double cylinder functions only
- Cylinder sizes #46 (1-3/4") outside, #41 (1-1/8") inside standard on 1-3/4" (44mm) doors
- Specify hand. Easily field rehanded
- Patent pending and/or patent www.assaabloydss.com/patents
- Options available: 3-, 10-, 11-, 11-60-*, 11-63-*, 11-64-*, 11-70-7P-*, 11-72-7P-*, 11-73-7P-*, 11-65-73-7P-*, 21-, 23-, 36-, 37-, 60-*, 63-*, 64-*, 70-*, 72-*, 73-*, 65-73-7P-*, 73-7P-*, 74-, 75-, 76-, 77-, 82-, SG- & WBS-
- * Can not be used as the inside cylinder with freewheeling trim (#41 cylinder required)

ADA and Handicap Warning

Lever Return to Door



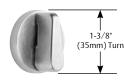
- Lever designs J, L and P
- Lever returns within 1/2" (13mm) of door face or less
- Meets ADA Compliance for national codes

Tactile Handicapped Warning



- Abrasive Coating: Options 85-, 86- & 87-
- Milled 1/16" Grooves: Options 75-, 76- & 77-
- B, E, J, L, P and W Levers Grooves on backside surface of lever
- F Lever Grooves on top and bottom surface of lever

Standard Thumbturn



Meets ADA Compliance for national codes Order as: 130KB, 130KC,

 Order as: 130KB, 130KC, 130KT, 130W or 130KA x finish

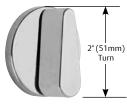
See page 10 for design

Tactile Handicapped Warning



- Knurled B & C Knobs available
- Knobs are NOT ADA compliant

LB - Thumbturn



- Meets the tougher local ADA requirements
- 40% larger than standard thumb turn
- Order as: 130LB, 130LC or 130 LT x finish

See page 10 for design

Keys

- Large key bows are available
- Standard key bows can have attachments added to increase the grip area
- Keys are NOT ADA compliant

Behavioral Health Series[™] Trim

8200/7800 Mortise Locks

8200 Push/Pull Trim (ALP)



(Paddle shown horizontally)

The 8200 mortise lock with push/pull trim provides an aesthetically-pleasing alternative to standard push/pull products. Ease of operation, along with the strength, versatility and integrity of the 8200 mortise lock, allows its use in many types of environments. Perfect for health care facilities, including behavioral health units, patient room doors and operating rooms.

Features

- Paddles can be mounted in vertically (up or down) and horizontally (towards hinge)
 - with Cylinder paddle mounts vertically down or horizontally
- Easy installation
- Trim is non-handed; lockbody is easily field reversible
- · Through-bolted trim for stability
- · Torx® and spanner screws optional with ALP
- · Lead lining is optional (Lockbody only), specify 74- option
- Covers are cast stainless steel or brass
- Paddles are cast stainless steel or bronze
- Finishes: 03, 04, 09, 10, 10B, 10BE, 10BL, 14, 15, 20D, 32 & 32D
- Patent pending and/or patent www.assaabloydss.com/patents

See Specialty Hardware Catalog 90712 for more details

8200 Series with BHW* Trim



Part of the Behavioral Health Series™ of products, the 8200 mortise lock with BHW trim provides an innovative solution for behavioral health environments. The unique integrated lever and escutcheon combines aesthetics with safety. Ease of operation, along with the strength and versatility of the 8200 mortise lock allows its use in many applications.

Features

- Available in 37 functions
- Uses standard mortise prep
- ANSI/BHMA Grade 1
- Tapered surfaces on all components
- Available with MicroShield® antimicrobial coating
- Trim only option available with existing sectional and escutcheon trim only
- · Trim only kits
 - 694-1 Trim only, non-keyed functions 694-2 Trim only, single cylinder functions
 - 694-3 Trim only, double cylinder functions
- **ADA Compliant**
- Matching thumbturn available
- Finishes: 32 & 32D
- 6 Lobe head security screws (Torx® type)
- Patent pending and/or patent www.assaabloydss.com/patents

See Specialty Hardware Catalog 90712 for more details

8200 with BHL* Trim



The SARGENT BHL trim is part of the Behavioral Health Series[™] of products. With an array of functions, this trim can be used on virtually any opening in healthcare applications. Sloping surfaces and overlapping rose and lever address safety concerns common in behavioral health. Optimal for tough environments, the SARGENT 8200 mortise lock provides impressive strength and reliability.

Features

- Available in 21 functions
- **UL Fire Rated**
- ANSI/BHMA Grade 1
- Bi-directional lever (outside only)
- Sloped surfaces
- Non-Handed

- Concealed hardware
- Overlapping lever and rose construction
- ADA compliant
- Finishes: 32 & 32D
- Available with MicroShield® antimicrobial coating

See Specialty Hardware Catalog 90712 for more details

Manufacturing Company is prohibited.

^{*} Although these products are better designed for behavioral health applications than traditional trim, they do not eliminate the risk that an object can be affixed to, or around them

7800 PT Push/Pull Trims & 7800/8200 Anti-Vandal Option

7800 Mortise Locks



7800 Push/Pull Trim (PT)



(Paddle shown horizontally)

Typically used in the healthcare environment, push/pull trim is known for its ease of operation. Because the mortise lock with trim is more durable and secure than a cylindrical lock, conference rooms, handicapped restrooms, laboratories and pharmacies are appropriate applications.

Features

- Paddles can be mounted in vertically (up or down) and horizontally (towards hinge)
 - with Cylinder paddle mounts vertically down or horizontally
- with thumb turn paddle mounts horizontally only
- · Handing is easily field reversible

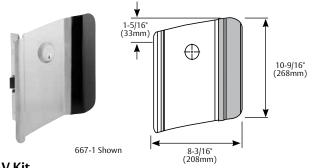
- Through-bolted trim for stability
- Functions available: 04, 15, 16, 17, 24, 26, 37, 43, 45, 50.65
- Paddles & Covers are cast stainless steel, brass or bronze See Specialty Hardware Catalog 90712 for more details

7800/8200 Anti-Vandal Trim (AV)

Designed for exterior doors that require extra security or resistance to vandalism. AV anti-vandal trim plates have an extended lip on the active side of the door to provide extra protection for the latchbolt, deadbolt and deadlatch. A matte plastic coated grip edge provides a comfortable pull that feels good over wide temperature ranges. Fully through-bolted without exposed exterior fasteners for a clean look and increased security.

Features

- Heavy duty 12 gauge stainless steel in 32D finish only
- Through-bolted through mortise lockbody and door for added strength
- Handed: specify RHRB or LHRB
- · ADA Compliant
- · Patent Pending
- Available with all inside trim except LS/KS, FE and PT
- Options not available with AV trim: 1-, 31-, 49-, 50-, 68-, 69, 76, 77-, 85, 86, 87, DX- & SG-
- See chart to right for available functions
- For inactive door, available without protective lip
- Anti-Vandal Trim is available as a 667-_ Kit or with the lock, as an "AV" option



667 AV Kit

Retrofit kits for 7800, 7900, 8200 & 9200 mortise locks 667 Kit includes:

- AV Pull
- 1SB Rosette
- (4) 1/4-20 screws
- (4) Cup washers
- Instructions & Templates

RHRB	LHRB	Functions
667-1 82-4034	667-2 82-4035	04, 06, 17, 28, 29, 30, 50, 51, 52, 91 & 92 -1 & -2 Trim has an extended lip, cylinder hole and through-bolt post for mounting Inside trim
667-3* 82-4036	667-4* 82-4037	03, 20, 21, 23, & 31 -3 & -4 Trim has an extended lip & cylinder hole for deadbolt functions only
667-5* 82-4044	667-6* 82-4045	-5 & -6 Trim is designed as a Pull does not have an extended lip or cylinder hole

^{*} For Deadbolt Functions only without lever trim

7800 Knob & Escutcheon Designs

ASSA ABLOY

SARGENT

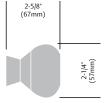
8200/R8200/7800 Mortise Locks

• B and C knob designs only are available with standard roses (LN, O, L & E) and escutcheons (KE1/KE2, KE3/KE4, KW1, & WT).

C Knob Design

· Knob: C-Wrought





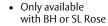
K Knob Design

Knob: K-Cast (prior designation 1485) Önly with KS escutcheon



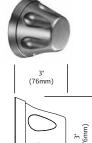
D Knob

Machined from Stainless Steel





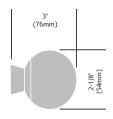




B Knob Design

Knob: B-Wrought





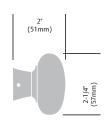
N Knob Design

Knob: N-Wrought (prior designation 1673) Önly with WT escutcheon



€ of

€ of knob



1-13/16*

(46mm)

BH Rose

Available with D Knob only Must be ordered as BHD Trim



SL Rose

For Detention Knob x lever or knob, please consult factory



3/8" (10mm)

€ of

knob

⊈ of

€ of knob

3-7/8" (98mm)

KW1 Escutcheon Design

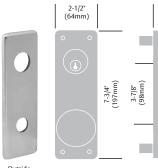
- Escutcheon: KW1-Wrought
- (2) Exposed screws inside
- Available with B & C knobs only





KS Escutcheon Design** Security Trim: cylinder is

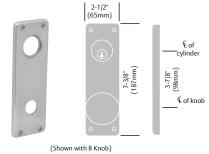
- protected by escutcheon
- Escutcheon: KS-Forged
- (4) Spanner screws are exposed on inside trim
- All functions will have escutcheons both sides
- Available with K knob only



1-3/4" (44mm)

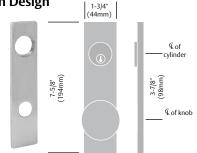
WT Escutcheon Design

- Escutcheon: WT-Heavy wrought
- Surface mounted
- (4) Exposed screws inside and outside
- Available with B, C & N knobs only



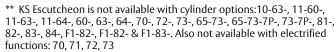
KE1/KE2 Escutcheon Design

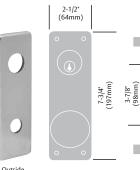
- Escutcheon: KE1-Cast
- KE1-(2) Exposed screws inside
- KE2-(2) Concealed screws inside
- Available with B & C knobs only



KE3/KE4 Escutcheon Design

- · Concealed Cylinder designed Escutcheon, **Exposed Barrel Only**
- Escutcheon: KE3-Cast
- KE3-(2) Exposed screws inside
- KE4-(2) Concealed screws inside
- Not available on double cylinder functions
- Only available with #41 size cylinders – limited keyway and key system offerings see cylinders section
- If cylinder is ordered separately: specify 78- for concealed cylinder
- Available with B & C knobs only
- UL437 not available
- Not available with DG2 & DG3 cylinders





ing Company is prohibited.

(Shown with B Knob)

7-5/8" 194mm)

(Shown with B Knob)

8200/R8200/7800 Mortise Locks

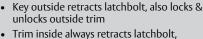
Single Cylinder without Deadbolt

*‡04 Storeroom or Closet

- **8200, R8200 & 7800** Key outside retracts latchbolt
 - Trim outside locked at all times
 - Trim inside always retracts latchbolt
 - Auxiliary deadlatch
 - A Multi-Function 8200/R8200/7800 Lockbody
 - ANSI F07

*05 Office or Entry

8200, R8200 & 7800 •





- trim outside remains locked
- Thumbturn inside locks & unlocks outside trim
- Auxiliary deadlatch
- A Multi-Function 8200/R8200/7800 Lockbody

The Multi-Function Advantage with rose trim:

- 1. Lock will accommodate 04, 05, 15 & 37 functions without additional parts.
- 2. By adding an additional cylinder, lock will accommodate 38 function.
- 3. By adding a Trim One Side Kit, lock will accommodate 06, 13, 31 & 36 functions.

NOTE: Office/Entry Function with toggle is a 55 function.

*+36 Closet

8200, R8200 & 7800

- Key locks and unlocks trim
- No inside trim or cylinder
- A Multi-Function 8200/R8200/7800 Lockbody
- Auxiliary dead latch

*±37 Classroom

8200, R8200 & 7800



- Key outside retracts latchbolt, also locks & unĺocks outside trim
- Trim inside always retracts latchbolt
- Auxiliary deadlatch
- A Multi-Function 8200/R8200/7800 Lockbody
- ANSI F05

55 Office or Entry

8200, R8200 & 7800



Trim inside always retracts latchbolt, outside

• Key outside retracts latchbolt

trim remains locked Trim outside is locked & unlocked by the toggle only

06 Storeroom or Service



- **8200. R8200 & 7800** No trim outside, cylinder only
 - Key outside retracts latchbolt
 - Trim inside always retracts latchbolt
 - Auxiliary deadlatch
 - A Multi-Function 8200/R8200/7800 Lockbody
 - Same as 04 Function without trim outside

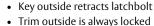
56 Office & Inner Entry Lock



- 8200, R8200 & 7800 Key outside retracts latchbolt
 - Trim inside always retracts latchbolt and unlocks outside trim
 - Trim outside is locked by thumbturn or key
 - Auxiliary deadlatch

+*31 Utility

8200. R8200 & 7800





- · No inside trim or cylinder
- A Multi-Function 8200/R8200/7800 Lockbody
- Auxiliary deadlatch
- *8200 Available with Freewheeling Trim
- ‡7800 Available with Push/Pull Trim
- **◆CAUTION**: Not recommended for use on any door used for Life Safety egress



If shaded, knob or lever rigid at all times

67 Institutional Privacy

8200, R8200 & 7800 •



- Key outside retracts latchbolt, overriding thumbturn when held in locked position
- Thumbturn inside locks & unlocks outside trim
- Trim outside unlocks when the door closes or by operating trim inside
- Trim inside always retracts latchbolt
- Auxiliary deadlatch
- ANSI F26

Note: Key does not lock trim outside, only unlocks it

8200/R8200/7800 Mortise Locks

89 Holdback

8200



- Key outside retracts latchbolt, also locks & unlocks outside trim
- Trim inside always retracts latchbolt
- Auxiliary deadlatch
- Latch holdback to set, rotating & hold lever, then rotate key twice toward latchbolt. Lever will remain in rotated position indicating it is unlocked
- ANSI F06

91 All Purpose Holdback

8200



- Key outside retracts latchbolt
- Key outside can lock latchbolt in retracted position
- Trim inside always retracts latchbolt
- No outside trim
- Auxiliary deadlatch
- Latch holdback set by rotating & holding trim, then rotate key toward latchbolt. Lever will remain in rotated position for unlocked indication

Single Cylinder with Deadbolt

**‡24 Room Door

8200, R8200 & 7800



- · Key outside or thumbturn inside retracts and projects deadbolt
- Trim either side retracts latchbolt
- Latchbolt & deadbolt operate independently of each other
- ANSI F21

30 Dummy Trim Deadlock

- **8200, R8200 & 7800** Deadbolt operation only
 - Key outside retracts and projects deadbolt
 - Trim inside always retracts deadbolt
 - · Trim outside is always locked
 - Same as 28 Function without a thumbturn

*25 Dormitory or Exit

8200, R8200 & 7800



- Key outside or thumbturn inside retracts and projects deadbolt
- Trim from either side retracts latchbolt, when the deadbolt is in the retracted position
- Trim outside is locked, when the deadbolt is projected
- When deadbolt is projected, Trim inside retracts latchbolt and deadbolt simultaneously, unlocking outside trim
- ANSI F13

→*35 Storeroom

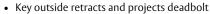
8200, R8200 & 7800



- Key outside retracts and projects deadbolt
- Trim outside retracts latchbolt, except when deadbolt is projected
- No inside trim or cylinder

+27 Closet or Storeroom

8200, R8200 & 7800





- Trim from either side retracts latchbolt
- Same as 24 function without thumbturn
- · Latchbolt & deadbolt operate independently of each other

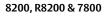
‡43 Apartment Corridor Door

8200, R8200 & 7800



- Key and thumbturn both retract & project the deadbolt
- Trim outside is locked by toggle or projecting deadbolt
- Trim outside is unlocked by toggle only
- Key retracts both latchbolt and deadbolt, trim outside remains locked
- Trim inside always retracts latchbolt (and deadbolt simultaneously), trim outside remains locked
- Auxiliary deadlatch
- ANSI F20

28 Dummy Trim Deadlock



- Deadbolt operation only
- Key outside retracts and projects deadbolt
- Trim inside always retracts deadbolt
- Trim outside is always locked
- Thumbturn inside retracts and projects

*8200 Available with Freewheeling Trim

‡7800 Available with Push/Pull Trim

◆CAUTION: Not recommended for use on any door used for Life Safety egress



If shaded, knob or lever rigid at all times

8200/R8200/7800 Mortise Locks

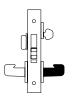
‡45 Dormitory or Exit



- **8200. R8200 & 7800** Key and thumbturn both retract & project deadbolt
 - Trim outside is locked by toggle or projecting deadbolt
 - Trim outside is unlocked by toggle only
 - Key retracts both latchbolt and deadbolt, trim outside remains locked
 - Trim inside always retracts latchbolt (and deadbolt simultaneously), trim outside remains locked
 - Same as an 8243 without Auxiliary Deadlatch
 - ANSI F12

*± 50 Hotel Guest

8200, R8200 & 7800



- Hotel Cylinder (50 Function) Required (Standard & Emergency Keys)
- Standard Key retracts latchbolt only, will not retract or project deadbolt
- Emergency Key will retract latchbolt & deadbolt and also project deadbolt
- Thumbturn retracts & projects deadbolt
- Trim inside retracts latchbolt & deadbolt simultaneously
- Trim outside is always locked
- Auxiliary deadlatch
- Available with Conventional, LFIC (60- & 63-), Degree (60-, 63-, & 64-) and Keso (82- & F1-82-) key systems
- ANSI F15

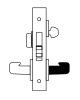
+47 Front Door or Apartment Corridor Door



- 8200, R8200 & 7800 Key and thumbturn both retract & project deadbolt
 - Trim outside is locked by toggle or projecting deadbolt
 - Trim outside is unlocked by toggle only
 - Key retracts both latchbolt and deadbolt, trim outside remains locked
 - Trim inside retracts latchbolt only, deadbolt is retracted manually & trim outside remains locked
 - ANSI F08/F10

*51 Storeroom Deadbolt

8200, R8200 & 7800



- Key and thumbturn both retract & project the deadbolt
- · Key will also retract latchbolt
- Trim inside retracts latchbolt & deadbolt simultaneously
- Trim outside is always locked
- Auxiliary deadlatch
- Same as 50 function with a std. cylinder

Double Cylinder without Deadbolt

*±16 Apartment, Exit or Public Restroom



- **8200, R8200 & 7800** Key outside retracts latchbolt
 - Key inside is required to lock and unlock trim outside
 - Trim inside always retracts latchbolt
 - Auxiliary deadlatch
 - Special -105 cam, required for inside cylinder (supplied)
 - ANSI F09

*38 Classroom Security Intruder Latchbolt

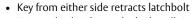
8200, R8200 & 7800



- Key from either side locks & unlocks outside trim
- Key from either side retracts latchbolt
- Trim outside retracts latchbolt, except when locked
- Trim inside always retracts latchbolt
- A Multi-Function 8200/R8200/7800 Lockbody
- Auxiliary deadlatch

+±17 Asylum or Institutional

8200. R8200 & 7800





- Trim on both sides are locked at all times
- Auxiliary deadlatch
- ANSI F30

*8200 Available with Freewheeling Trim ‡7800 Available with Push/Pull Trim

◆CAUTION: Not recommended for use on any door used for Life Safety egress



If shaded, knob or lever rigid at all times

ANSI F32

*49-8238 Classroom Security Intruder with Indicator



- 49- Indicator offers visual confirmation that a door is secure or not, allowing for quick response in a crisis
- Trim inside always allows immediate egress
- Key from either side locks & unlocks outside trim
- Trim outside retracts latchbolt, except when locked
- Auxiliary deadlatch
- Refer to page 10 for more information on the 49- indicators
- ANSI F32

8200/R8200/7800 Mortise Locks

ASSA ABLOY

+59 Double Locking

8200 & R8200



- · Key from either side locks & unlocks both the inside & outside trims
- Key from either side retracts latchbolt
- Key from either side can retract latchbolt without unlocking trims
- Auxiliary deadlatch

90 Classroom Security Holdback



- · Key from either side retracts latchbolt, also locks & unlocks outside trim
- Latchbolt can be locked in the retracted position by key from either side
- Trim inside always retracts latchbolt
- Auxiliary deadlatch
- Latch holdback to set, rotating & hold lever, then rotate key twice toward latchbolt. Lever will remain in rotated position indicating it is unlocked

92 All Purpose Holdback

8200 & 7800



- Key outside retracts latchbolt
- Kev inside can lock latchbolt in retracted position when the lever is rotated
- Trim inside always retracts latchbolt
- No outside trim
- · Auxiliary deadlatch
- 7892 "T" turn is used in place of knob
- Special -105 cam required for inside cylinder (Supplied Standard)
- Latch holdback to set, rotating & hold lever, then rotate key twice toward latchbolt. Lever will remain in rotated position indicating it

Double Cylinder with Deadbolt

**±26 Store Door

8200, R8200 & 7800



- Key from either side retracts & projects deadbolt
- Trim from either side retracts latchbolt
- Latchbolt and deadbolt are independent of each other
- ANSI F14

*40 Classroom Security Intruder Deadbolt



- **8200, R8200 & 7800** Key from either side retracts or projects deadbolt which also unlocks or locks outside trim
 - Trim outside retracts latchbolt, except
 - Trim outside is only locked by projecting the deadbolt
 - Trim inside retracts both latchbolt and deadbolt simultaneously, and unlocks outside trim
 - Auxiliary deadlatch
 - Same as an 8239 with Auxiliary deadlatch
 - ANSI F34

29 Dummy Trim Deadlock



- **8200, R8200 & 7800** Deadbolt operation only
 - Key on either side retracts & projects deadbolt
 - · Trim inside retracts deadbolt
 - Trim outside is always locked

41 Classroom Security Intruder Deadbolt





46 Dormitory or Exit

8200, R8200 & 7800

- When deadbolt is projected, 1st key rotation retracts deadbolt, 2nd key rotation unlocks trim outside
- Key retraction of latchbolt from either side unlocks trim outside
- Trim outside retracts latchbolt, except when locked
- Trim inside (when deadbolt is projected) retracts both latchbolt and deadbolt simultaneously and the outside trim remains locked

Key from either side retracts and projects deadbolt

Key from either side retracts both latchbolt and deadbolt, trim outside remains locked

Trim outside is locked by toggle or projecting

Trim inside (when deadbolt is projected) retracts

both latchbolt and deadbolt simultaneously and

Trim outside is unlocked by toggle only

the outside trim remains locked

· Auxiliary deadlatch

deadbolt

*39 Classroom Security Intruder Deadbolt



- **8200, R8200 & 7800** Key either from side retracts or projects deadbolt which also unlocks or locks outside trim
 - Trim outside retracts latchbolt, except
 - Trim outside is only locked by projecting
 - Trim inside retracts both latchbolt and deadbolt simultaneously, and unlocks outside trim
 - ANSI F33

*8200 Available with Freewheeling Trim ‡7800 Available with Push/Pull Trim

◆CAUTION: Not recommended for use on any door used for Life Safety egress



90115:U 09/01/16

If shaded, knob or lever rigid at all times

8200/R8200/7800 Mortise Locks

+48 Store Door 8200, R8200 & 7800



- Key from either side retracts and projects
- · Key from either side retracts latchbolt
- Trim outside is locked by toggle or projecting deadbolt and unlocked by toggle only
- Trim inside (when deadbolt is projected) retracts latchbolt only, and outside trim remains locked
- ANSI F25

+49 Security Deadbolt

8200 & R8200



- Key from either side retracts and projects deadbolt
- Key from either side retracts latchbolt
- Trim inside & outside are locked only when deadbolt is projected

+52 Institutional Deadbolt

8200, R8200 & 7800



- Key from either side retracts and projects deadbolt
- Key from either side retracts latchbolt
- Trim inside and out are always locked
- · Auxiliary deadlatch

Non-Keyed

13 Exit Latch

8200, R8200 & 7800



- No outside trim or cylinder
- Trim inside retracts latchbolt
- A Multi-Function 8200/R8200/7800 Lockbody
- Auxiliary deadlatch
- ANSI F31

*66 Privacy Bath/Bedroom



- **8200, R8200 & 7800** Trim outside retracts latchbolt except when deadbolt is projected
 - Trim inside retracts both latchbolt and deadbolt simultaneously, unlocking the outside trim
 - Emergency Release retracts and projects deadbolt — by coin, screw driver or Emergency key (14-0057) ordered separately
 - Thumbturn retracts and projects deadbolt
 - ANSI F19

‡15 Passage or Closet

8200, R8200 & 7800



- Trim from either side retracts latchbolt at all times
- ANSI F01

*68 Privacy Bath/Bedroom

8200, R8200 & 7800



- Trim from either side retracts latchbolt at
- Thumbturn retracts and projects deadbolt
- Emergency release retracts and projects deadbolt — by coin, screwdriver or Emergency key (14-0057) ordered separately
- Latchbolt and deadbolt are independent of each other
- ANSI F02

*± 65 Privacy Bath/Bedroom

8200, R8200 & 7800



- Trim outside retracts latchbolt except when locked by thumbturn
- Trim inside retracts latchbolt and unlocks outside trim
- Emergency Release locks/unlocks trim outside-by coin, screwdriver or Emergency key (14-0057) ordered separately
- Thumbturn locks and unlocks trim outside
- Closing the door will unlock outside trim
- ANSI F22

93 Trim Dummy

8200. R8200 & 7800



- Trim on inside of door is always rigid
 - Trim only used as door pull
 - For double door applications, installed on the inactive door, use template #4298 to accept latchbolt from active door

Note: Lever is through-bolted

*8200 Available with Freewheeling Trim

‡7800 Available with Push/Pull Trim

◆CAUTION: Not recommended for use on any door used for Life Safety egress



If shaded, knob or lever rigid at all times

8200/R8200 Mortise Locks

94 Trim Dummy

8200, R8200 & 7800

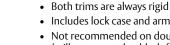


- Trim on both sides are always rigid
- Trim only used as door pull
- Recommended for double door applications on the inactive door, use template #4298, to accept latchbolt from active door

Note: Lever not surface mounted

96 Double Trim Dummy





- Includes lock case and armor front
- Not recommended on double door applications (will not accept latchbolt from active door)

95 Single Trim Dummy

8200, R8200 & 7800 • Trim inside only

- Trim is always rigid
- Includes lock case and armor front
- · Not recommended on double door applications (will not accept latchbolt from active door)

97 Active Trim Dummy

- **8200, R8200 & 7800** Trim on both sides are active
 - Includes lock case and armor front
 - Not recommended on double door applications (will not accept latchbolt from active door)

Deadbolt Only

+03 Classroom Deadlock

8200



- · Deadbolt operation only
- Key outside retracts and projects deadbolt
- Thumbturn inside retracts deadbolt only, will not project it
- ANSI F29

+22 Deadlock

8200



- · Deadbolt operation only
- Key outside or inside retracts and projects deadbolt
- ANSI F16

+20 Deadlock

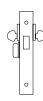
8200



- · Deadbolt operation only
- Key outside retracts and projects deadbolt
- · No inside operation
- ANSI F18

+23 Classroom Deadlock

8200



- Deadbolt only operation
- Key outside or inside retracts and projects deadbolt
- Thumbturn inside retracts deadbolt, does not project deadbolt
- Same as 03 function with cylinder inside

+21 Deadlock 8200



- Deadbolt operation only
- Key outside retracts and projects deadbolt
- Thumbturn inside retracts and projects deadbolt
- ANSI F17

*8200 Available with Freewheeling Trim ‡7800 Available with Push/Pull Trim

◆CAUTION: Not recommended for use on any door used for Life Safety egress



If shaded, knob or lever rigid at all times

Electrical Functions & Monitoring Options

8200/R8200 Mortise Locks



ACCAADLO

SARGENT 8200 Electromechanical Mortise locks are designed to handle single opening, stand alone applications, or can be readily integrated into sophisticated access control systems. They meet ANSI/BHMA A156.13 Grade 1 requirements, are UL listed on fire doors, and satisfy industry standards for operating temperature, shock and fire hazard.

Featuring EcoFlex™ Technology*



- Reduces energy consumption up to 96%, as certified by GreenCircle
 - Lower operating costs
 - Assists with load reduction in optimizing energy performance credit in LEED
 - Reduces number of power supplies required
- Field configurable to fail-safe or fail-secure
- Operates from 12-24VDC, offering greater flexibility in system design

Innovative actuator design provides superior reliability

- Higher performance and reduced maintenance
- Ability to have longer cable runs without negatively impacting lock function
- Reduces risk of voltage drops and eliminates inductive kickback
- Lower total cost of ownership

*Patent pending

Electrical Requirements for electromechanical functions:

Voltage: Operates from 12-24VDC Regulated. Full wave rectification installed inside the lockbody.

Current:

- Actuator draw = .015 Amp continuous
- Maximum (2) locks per 1 Amp power supply (1/2 Amp peak current draw)

Operating Temp.: Max. 151°F (66°C), Min –31°F (-35°C)

UL and CUL listed for use on Fire Doors

Note: Repeated operation at voltage exceeding +/- 10% is not recommended

Warning:

- Do not connect locks to a circuit sharing an additional electromagnetic device as the lock may be damaged
- Transient voltage must be suppressed at the source or before connecting with the lock
- Varistor rated at 35 volts (peak) may be used for transient voltage protection

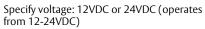
Note: Opening the lockbody or the actuator replacement in the field by non-authorized personnel voids UL label and lock warranty

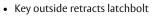
Electromechanical Functions

70 Electrical (Fail Safe) 71 Electrical (Fail Secure)

8200 & R8200

- 70 function Power ON, locks outside lever
- 71 function Power ON, unlocks outside lever





- Lever outside retracts latchbolt, except when locked
- Lever outside can only be locked electronically
- Lever inside always retracts latchbolt
- · Auxiliary deadlatch

72 Electrical (Fail Safe) †73 Electrical (Fail Secure)

8200 & R8200



- 72 function Power ON, locks both levers
- 73 function Power ON, unlocks both levers
- Specify voltage: 12VDC or 24VDC (operates from 12-24VDC)
- Key on either side retracts latchbolt
- Lever from either side retracts latchbolt, except when levers are locked
- Both Levers can only be locked & unlocked electronically
- Levers can not be locked separately, only together
- Auxiliary deadlatch

Electrified Mortise Locks with Standard Monitoring Options


- Single Pole Double Throw (SPDT) type C switches
- RX- option Request-to-Exit or Enter Signaling Switch
 - Two switches mounted internally in lockbody that provide independent monitoring of inside and outside lever rotation
 - Available in all functions with non rigid levers
 - Not available for the following options: 1-, 3P, 74
 - Not available for the following trims: LS or FE

• LX- option — Latchbolt Monitor

- Single switch mounted within lockbody signaling latchbolt position
- Available for all non deadbolt functions
- Not available with DX

• DX- option — Deadbolt Monitor

- Switch mounted internally in lockbody that indicates deadbolt position
- Not available for the following options: 3P-, 74 or LX
- Available in all deadbolt functions
- **◆CAUTION**: Not recommended for use on any door used for Life Safety egress



116, Sargent Manufacturing Company, an ASSA ABLOY Group company. All rights reserved.

Electrical Functions & High Security Monitoring Options

8200/R8200/7800 Mortise Locks



Electrified Mortise Locks with High Security Monitoring:

The high security monitoring options of our industry-leading Integrated Wiegand locks are now available in a mortise lock that can be used as a stand-alone electrified lock or in conjunction with a wall reader. Every NAC lock is shipped with door position and request to exit monitoring installed. NAC locks ordered with deadbolt are supplied with deadbolt monitoring.

Functions:

If the lock needs to have:			Then select:	
		Series	Туре	Function
No key override and no deadbolt				
	Fail Safe	NAC-	82	274
	Fail Secure	NAC-	82	275
No key override with deadbolt				
	Fail Safe	NAC-	82	284
	Fail Secure	NAC-	82	285
Key override and no deadbolt				
	Fail Safe	NAC-	82	270
	Fail Secure	NAC-	82	271
Key override and deadbolt				
	Fail Safe	NAC-	82	280
	Fail Secure	NAC-	82	281

Description of Functions:

- Fail Safe: Power off, unlocks outside trim
- · Fail Secure: Power off, locks outside trim
- Key Override: Key outside retracts latch and/or deadbolt when trim is locked electronically
- Deadbolt projected and retracted by thumbturn or key

High Security Monitoring Options

• Internal End-of-Line Monitoring

Integrated directly into the mortise lock, internal end-of-line resistors monitor the line from the access control panel to the lock. Typically, resistors are installed at the panel or above the door, creating vulnerability between the resistors and the locks. Incorporating resistors within the lock eliminates any risk of undetected tampering or damage, while also reducing installation costs, simplifying specifications, and offering the assurance of a factory installed and tested product.

Select a compatible resistor configuration and add the appropriate prefix to your order string:

- **R01:** Mercury and Lenel compatible $1K\Omega/2K\Omega$ resistance supervision
- **R03:** Software House compatible $1K\Omega/2K\Omega$ resistance supervision
- R04: AMAG compatible 4-state supervision

• Deadbolt Privacy Function (PHR-)

- Engaging the deadbolt disables remote access control unlocking (keypad or card reader) or scheduled unlock.
- Ideal for personal privacy areas, such as nursing rooms, on-call doctors' rooms, restrooms, and shower areas
- To order, add the PHR- prefix to your order string

· Integrated Door Position Switch (IDP-)

- The patented IDP option adds a magnetic door position switch in series with the internal auxiliary latch and latchbolt position switches to provide three factor monitoring.
- This offers added assurance that the door is secure, reduces the likelihood of attack, and is
 aesthetically pleasing because it conceals the door position switch behind the front plate and
 the magnet behind the strike.
- To order, add the IDP- prefix to your order string

ੈ Ordering Examples:

R01-IDP-NAC-82271-12V-LN-MD-26D-LHR R04-PHR-IDP-NAC-82280-24V-LN-MD-26D-RHR

SARGENT

ASSA ARI OY

Electrical Requirements & Accessories

8200/R8200/7800 Mortise Locks

Requirements for Electrical and Data Transfer

To answer the demand for "smart" electronic access control and locking solutions that require fast, easy, and cost-effective installation, ASSA ABLOY Group brands use the ElectroLynx® standardized plug-in connectors and color-coded wiring system.

With ElectroLynx®, doorway components come pre-wired for easy hookup to the power source. The key to the system is the transfer device hinge that carries power from the frame to the locking hardware.

Features of ElectroLynx®:

- Makes it easy to bring power to the locking hardware
- Wires have connectors that snap together, like plugging a telephone into a jack

To connect an 8200 & R8200 Electrified Mortise Lock to the electronic access control system, the following items are required:

- 8200 & R8200 Electrified Mortise Lock
- ASSA ABLOY Door Group pre-wired door, or ElectroLynx® retrofit cable (order from McKINNEY)
- Electronic transfer device (ElectroLynx® electronic transfer hinge or Electrical Power Transfer with standard hinge, from McKINNEY)
- ElectroLynx $^{\circ}$ cable from the hinge to above the ceiling (order from McKINNEY)

Information regarding cable selection, hinge requirements and order strings can be found in the McKINNEY Transfer Device Solutions catalog. Consult 800-810-WIRE (9473) with questions on application specifications and requirements.

McKINNEY QC8 ElectroLynx® Hinges for 8270-8274 functions and the RX- Option is recommended. McKINNEY QC12 ElectroLynx® Hinges for LX- or DX- Option is recommended.



Securitron Power|ump™ ICPT

The Securitron PowerJump ICPT Inductive Coupling Power Transfer delivers power contactlessly and invisibly between the frame and door to power electrified hardware on the door. The PowerJump can be installed at the latch side or hinge side of the door and transfers up to 6 watts of power without pins or wires across the door gap, eliminating points of vulnerability and wear...and no need to core drill the door. The PowerJump is field selectable for 12VDC or 24VDC systems and is ideal for fail secure applications. The unit can hold electrified latches open in continuous duty or can momentarily energize the lockset for latch retraction.

Additional information regarding this product can be found at www.securitron.com



12VDC & 24VDC Power Supplies:



- UL Class 2 Listed
- Four 12V models and four 24V models available
- Integral battery charging capability keeps sealed lead acid gel/cell at full charge in case of line voltage failure (737-battery sold separately)
- Fused line voltage input with one, four, or eight DC outputs (depending on model)
- Each circuit can be individually turned on and off via a slide switch; the power status of each is shown by an LED
- In the event of a DC short, the problem is confined to the zone of difficulty
- · Fire alarm interface standard

SARGENT MODEL No.	DESCRIPTION
3521	12V - 1 AMP POWER SUPPLY
3541	12V - 3 AMP POWER SUPPLY
3551	12V - 4.5 AMP POWER SUPPLY
3571	12V - 6 AMP POWER SUPPLY
737	12V - 5 AMP HOUR BACKUP BATTERY

SARGENT MODEL No.	DESCRIPTION
3520	24V - 1 AMP POWER SUPPLY
3540	24V - 2 AMP POWER SUPPLY
3550	24V - 4 AMP POWER SUPPLY
3570	24V - 6 AMP POWER SUPPLY
738	24V - 5 AMP HOUR BACKUP BATTERY

Cylinders

8200/R8200/7800 Mortise Locks

SARGENT

ASSA ABLOY

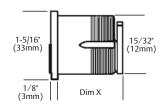
Cylinder Lengths (Dim X)

Cylinder No.	41	42	43	44	46	48	50	52	54	56
Dim X Length Under Cylinder Head	1-1/8" (29mm)	1-1/4" (32mm)	1-3/8" (35mm)	1-1/2" (38mm)	1-3/4" (44mm)	2" (51mm)	2-1/4" (57mm)	2-1/2" (64mm)	2-3/4" (70mm)	3" (76mm)

40 Series Type Cylinder



- Cylinder body: Solid brass
- Cap: Brass, bronze or stainless steel
- All functions take a Standard Cam Functions
- Standard Cam 13-0664
- 16 & 92 Inside Cam -105
- 50 Hotel Cam -115 supplied standard with all Hotel Function Cylinders





7850/8250 Function Hotel Cylinder



- When door is locked by deadbolt, only emergency key is able to unlock
- Must request emergency key separately (14-0036 x keying info)
- Supplied with Cam suffix -115 for Hotel Functions

10- Option Signature Series



- · The protected system offers the building owner full control over duplication of keys. Highly pick-resistant cylinders
- 10-63- Option Signature cylinder with Large Format Interchangeable Cores

78- Option Exposed Barrel



permission of Sargent Manufacturing Company is prohibited

- Standard for use only with SARGENT Escutcheon Trims KÉ3, KE4, LE3, LE4
- Available 6-Pin standard or 7-Pin optional
- NOT available with 50-, 60-, 70- or other specialty or higher security options
- See function table for cam required
- Not available in 50 function
- Plug finishes: 4, 15 (similar to 26 finish)

F1-82- and 82- Option KESO



- The system offers the building owner full control over duplication of keys
- Highly pick-resistant cylinders
- · Expanded levels of masterkeying
- F1-83- & 83- Option Keso removable core
- 84- Option Keso construction core cylinder

11- Option XC Key System



- Patented system works with existing SARGENT keyway adding increased security
- 11- XC standard cylinder
- 11-63- Large format interchangeable core
- 11-73- Small format interchangeable core

124 Series Mortise Cylinder Turn Lever



- Turn lever: Brass, bronze or aluminum
- Cap: Brass, bronze or stainless steel
- Must be ordered separately

DG1, DG2, DG3 -**Degree Series**



- · Utility patented, bump resistant and requires the use of a patented key
 - All three locking mechanisms within the same system to be operated with just one key
 - See Degree Key System Catalog for available options

For complete cylinder information, see Cylinders & Components, Signature, Keso, Keso F1 or XC catalogs.

Cylinders & Rosettes

8200/R8200/7800 Mortise Locks

51- Option Old Style Removable Core



- Available for existing systems only Permanent Removable Cores
- Control key used to remove core, must request control key separately

60- or 70- Option Plastic Construction Core



- For doors that do not require key locking during the construction period
- Operate with coin or flat screw driver
- For use with LFIC (removable) (60- Option) or SFIC (70- Option) core

63- Option Large Format Interchangeable (Removable) Core



- · Allows immediate removal of the core. Virtually unlimited key changes
- Available 10-63-, 11-60-, 11-63- & 11-64-
- For disposable core, see 60- Option
- 64- Option- LFIC 6-Pin construction core
- Control key used to remove core, must request control key separately

7300B Interchangeable Core



- Small Format Interchangeable Core
- SARGENT Interchangeable Core cylinders and MasterKey Systems are available for increased security through quick change of keying. It is unnecessary to remove a cylinder
- SARGENT 7300B Interchangeable Cores are available in SARGENT 4A and 4B keyways, as well as the following standard competitor keyways: A, B, C, D, Ē, F, G, H, J, K, L, M
- For disposable core, see 70- Option
- 65-73 Option 6-Pin Small Format Interchangeable Coresuncombinated
- 65-73-7P Option 7-Pin Small Format Interchangeable Coresuncombinated
- 70- Option Small Format Interchangeable disposable core
- 72- Option Small Format Interchangeable construction core
- 11-72- Construction core provided for use with 11-7300 cylinder
 - 11-70- temporary plastic core prepared to accept 11-7300 core
- 73- Option 6-Pin Small Format Interchangeable core, SARGENT 4A, 4B keyways
- 73-7P Option 7-Pin Small Format Interchangeable core, SARGENT 4A, 4B keyways
- Control key used to remove core (provided separately)

1SB Cylinder Collar



- Standard for 7800 BHD, 8200 BHL & BHW mortise locks
- Stainless steel
- 1-29/32" diameter
- Finishes: 32, 32D
- Available in 4 sizes. See page 28 for specifics on collar sizes and measurements

21- Option Lost Ball Construction System

• The SARGENT construction keying system protects the building owner by providing temporary masterkeying during the construction period

1KB Rosette with 8200 & R8200 sectional trim



- Used with mortise cylinders and No. 90 blocking rings when cylinders project from door
- Furnished standard with L, O, LN, CO, CR, TO and TR roses
- Brass, bronze or stainless steel
- 1-1/2" (38mm) diameter, includes compression spring
- Finishes: 3, 4, 10, 10B, 10BE, 10BL, 20D, 26, 26D, 32.32D
- Projection from door:

1KB-1 5/16" (8mm) — Standard 7/16" (11mm) 1KB-2 9/16" (14mm) 1KB-3

IKA Rosette with 8200 sectional trim



- Used with mortise cylinders
- Furnished standard with the E. E2. E3 and E4 roses
- Brass. bronze or stainless steel
- 1-1/2" (38mm) Square, includes compression spring
- Projection from door:

5/16" (8mm) — Standard 7/16" (11mm) 9/16" (14mm) 1KA-1

1KA-2 1KA-3

1KA-4 11/16" (16mm)

Finishes: 3, 4, 10, 10B, 10BE, 10BL, 20D, 26, 26D, 32, 32D

No. 97 Rosette with 7800 sectional trim



- Standard for cylinders ordered separately from hardware
- Standard for 7800 knob mortise & 4870 deadbolt
- Brass, bronze or stainless steel
- 1-11/16" diameter (43mm), 9/32" (7mm) projection, includes compression
- Finishes: 3, 4, 10, 10B, 10BE, 10BL, 20D, 32, 32D

No. 90 Blocking Ring



- Used with 1KB rosettes as spacer when mortise cylinder projects from face of door
- Brass, bronze or stainless steel
- Finishes: 3, 4, 10, 10B, 10BE, 10BL, 20D, 26, 26D, 32, 32D

1KB-5 Cylinder Retaining Cap



- Required for double cylinder functions on KS and LS Escutcheon only
- Steel or stainless steel
- 1-15/32" (37mm) diameter
- 9/16" (14mm) projection
- Finishes: 3, 4, 9, 10, 10B, 10BE, 10BL, 20D, 26, 26D, 32, 32D

Cylinders Requirements & Cams

8200/R8200/7800 Mortise Locks

Single Cylinder

Sectional Trim (CO, CR, L, LN, O, PT, SL, SN, TO, TR)

Cylinder	Door Thickness				
Size	1-3/8"	1-3/4"	2"	2-1/4"	
41	1KB-2	1KB-1	1KB-1	1KB-1	
42	1KB-3	1KB-2	1KB-2	1KB-1	
43	1KB-4	1KB-3	1KB-3	1KB-3	

Cylinder	Door Thickness				
Size	1-3/8"	1-3/4"	2"	2-1/4"	
41	1KB-3	1KB-2	1KB-1	1KB-1	
42	1KB-4	1KB-3	1KB-2	1KB-1	
43	97-0352	1KB-4	1KB-3	1KB-2	

Double Cylinder

Sectional Trim (E, E2, E3, E4)

Cylinder	Door Thickness			
Size	1-3/8"	1-3/4"	2"	2-1/4"
41	1KA-2	1KA-1	1KA-1	1KA-1
42	1KA-3	1KA-2	1KA-2	1KA-1
43	1KA-4	1KA-3	1KA-3	1KA-3

Cylinder	Door Thickness			
Size	1-3/8"	1-3/4"	2"	2-1/4"
41	1KA-3	1KA-2	1KA-1	1KA-1
42	1KA-4	1KA-3	1KA-2	1KA-1
43		1KA-4	1KA-3	1KA-2

Escutcheon Trim (CE, KE1, KE2, KW1, LE1, LE2, LW1, TE)

Cylinder				
Size	1-3/8"	1-3/4"	2"	2-1/4"
41	1KB-1	Cylinder Only	Cylinder Only	Cylinder Only
42	1KB-2	1KB-1	Cylinder Only	Cylinder Only
43	1KB-3	1KB-1	1KB-1	Cylinder Only

Cylinder	Door Thickness					
Size	1-3/8"	1-3/4"	2"	2-1/4"		
41	1KB-2	90 1/8	Cylinder Only	Cylinder Only		
42	1KB-3	1KB-2	1KB-1	Cylinder Only		
43	1KB-4	1KB-3	1KB-2	90 1/8		

Escutcheon Trim (WT)

Cylinder	Door Thickness				
Size	1-3/8"	1-3/4"	2"	2-1/4"	
41	97	Cylinder Only	Cylinder Only	Cylinder Only	
42	1SB-2	97	Cylinder Only	Cylinder Only	
43	1SB-3	97	97	Cylinder Only	

Cylinder	Door Thickness					
Size	1-3/8"	1-3/4"	2"	2-1/4"		
41	1SB-2	97	Cylinder Only	Cylinder Only		
42	1SB-3	1SB-2	97	Cylinder Only		
43	1SB-4	1SB-2	1SB-2	97		

			1	
Size	1-3/8"	1-3/4"	2"	2-1/4'
41	1SB-2	1SB-1	1SB-1	1SB-1
42	1SB-3	1-3/4" 15B-1 15B-2 15B-3	1SB-2	1SB-1
43	1SB-4	1SB-3	1SB-3	1SB-3

Cylinder				
Size	1-3/8"	1-3/4"	2"	2-1/4"
41	1SB-3	1SB-2	1SB-1	1SB-1
42	1SB-4	1SB-3	1SB-2	1SB-1
43	1SR-4	1SR-4	1SR-3	1SR-2

Cylinder Cams For Mortise Locks

SARGENT Conventional Cylinders

• Standard

an ASSA ABLOY Group company. All rights reserved



Std Cam (13-0664)for all functions except for 50 and the Inside cam for 16 & 92 function



-105 Cam (13-0665)16 & 92 Function Inside Cylinder



-115 Cam (13-2045) 50 Function Hotel Cam, supplied with 50 function cylinders

SARGENT Large Format Interchangeable Core Cylinders

- 6300 Cams are factory installed and are not removable
- 6300 Cams are not sold separately
- Specify required Cam as a suffix: 63-44-105 cam
- · For Standard Cam: no suffix is required



Std 6300 Cam for all functions except for 50 and the Inside cam for 16 & 92 function



-105 Cam for 6300 Series 16 & 92 function I/S Cylinder



-115 Cam for 6300 Series 50 (Hotel) function, supplied with 50 function cylinders

See Cylinder catalogs for additional information

Strikes & Fronts

8200/R8200/7800 Mortise Locks

ASSA ARI OY

- Curved lip strikes: Brass, bronze or stainless steel
- 877 Open back strike: Brass plated
- To order strikes separately, specify strike part number and finish. Will be furnished with machine screws
- Order strike box 77-1141 separately
- All locks are packed standard with a universal non-handed curved lip ANSI 4-7/8" (124mm) strike
- Specify part number when ordering with complete lock
- Open back strike not available for deadbolt functions

Curved Lip Strike

Door Thickness	Part No.	Lip Length
1-3/8" - 1-1/2" (35mm) (38mm)	82-0109	1-1/8" (29mm)
1-5/8" - 1-3/4" (41mm) (44mm)	82-0110 Standard	1-1/4" (32mm)
1-7/8" - 2" (48mm) (51mm)	82-0111	1-3/8" (35mm)
2-1/8" - 2-1/2" (54mm) (64mm)	82-0112	1-5/8" (41mm)
2-5/8" - 3" (67mm) (76mm)	82-0113	1-7/8" (48mm)
3-1/8" - 3-1/2" (79mm) (89mm)	82-0114	2-1/8" (54mm)
3-3/8" - 4" (86mm) (101mm)	82-0115	2-3/8" (61mm)
4-1/8" - 4-1/2" (105mm)	82-0116 (114mm)	2-5/8" (67mm)
4-5/8" - 5" (117mm)	82-0117 (127mm)	2-7/8" (73mm)

877 Open Back Strike

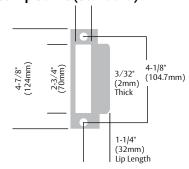
• Strike handed by active leaf

Door Thickness	Part No. RHRB	Part No. LHRB
1-3/4" (44mm)	82-0332	82-0333
2" (51mm)	82-0334	82-0335
2-1/4" (57mm)	82-0336	82-0337
2-1/2" (64mm)	82-0338	82-0339
2-3/4" (70mm)	82-0340	82-0341
3" (76mm)	82-0342	82-0343

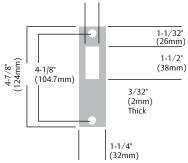
Outside Front Plate 1- Options Fronts - consult factory

Standard 1-1/4" (32mm)	Functions
82-0423	15, 65
82-0424	04, 05, 06, 13, 16, 17, 31, 36, 37, 38, 67
82-0425	03, 20, 21, 22, 23, 28, 29, 30
82-0426	24, 25, 26, 27, 35, 39, 66, 68
82-0427	40, 41, 50, 52
82-0429	45, 46, 47, 48
82-0430	43
82-0424	89, 90, 91, 92
82-0424	70, 71, 72, 73
82-0424	78, 79
82-0427	76, 77
82-0431	95, 96, 97
82-0428	55

Curved Lip Strike (Standard)

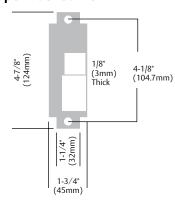


78-0034 Deadbolt Strike

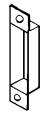


 Provided standard with deadlock functions 03, 20, 21, 22, 23, 28, 29, 30

877 Open Back Strike

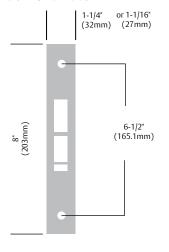


77-1141 Wrought Box Strike



- For both curved and flat lip strikes
- Optional: Specify WBS- when ordering with lock
- If ordering separately, use part #77-1141

Outside Front Plate



No. 677 Rabbeted Door Kits

677 Kit adapts 7800/8200 locks for rabbeted doors consists of rabbeted strip and strike. standard for 1-3/4" to 2" doors.

Specify 2-677 for 2-1/4" thick doors. Hardware finished.

Mechanical Options

8200/R8200/7800 Mortise Locks



Mechanical Options:

Available mechanical options by lock type

Categories	How to Specify	Detailed Description	8200	R8200	780
1-3/8" Door	1-	1-1/16" (27mm) wide front for 1-3/8" (35mm) doors (not available with RX-Option) (1- for 93 + 94 function is a special order)	Х	-	>
Add Strength	3-	Stainless steel hubs with in the mortise lock	Х	-	
	23-	4-7/8" (124mm) ANSI flat lip strike	Х	Х)
Strike Option OBS- Open back strike		Open back strike	Х	Х)
	WBS- Wrought box strike			Х)
Thick Doors	(inside or outside of the door) For doors thicker than 2-1/4" — consult factory.				
C	36-	6 Lobe head security screws (Torx® type)	Х	-	;
Security Fasteners	37-	Spanner head security screw (not available with Studio levers)	Х	-	;
Visual Indicators	49-	Visual Status Indicator or Occupancy indicator with emergency release (not available with escutcheon trim; see page 11 for details)	Х	Х	
	50-	Secured indicator rose (available with rose trim only; see page 11)	Х	-	
	DX-	Deadbolt monitoring — Monitor deadbolt position (not available with LX-)	Х	X	
	LX-	Latchbolt monitor — Monitors latchbolt position (not available with deadbolt functions)	Х	Х	
Electrical Options	RX-**	Request to Exit — Monitors each lever independently (not available with LB-option)	Х	X	
	TL-	SARGuide illuminated inside WT trim with the word EXIT illuminated (4-1/2" pocket depth required)	Х	-	
Lever/Knob	68-	8200 Lock furnished w/lever handle outside x knob inside (not available with the AV-Option or FE Trim)	Х	-	
Combination	69-	8200 Lock furnished w/lever handle inside x knob outside (not available with the AV-Option or FE Trim)	Х	-	
Lead Lining	74-**+	Lead lining or wrapping available with sectional trim only (not available with DX-or LX- Options)	Х	-)
	75-	Tactile Warning — Milled levers or knurled knobs. Inside trim only (not available with Studio & Coastal levers, the A lever & K, N & D knobs)	Х	-	
	76-	Tactile Warning — Milled levers or knurled knobs. Outside trim only (not available with Studio & Coastal levers, the A lever & K, N & D knobs)	Х	-	
Tactile Warnings	77-	Tactile Warning — Milled levers or knurled knobs. Inside & outside trim (not available with Studio & Coastal levers, the A lever & K, N & D knobs)	Х	-	
	85-	Tactile Warning — Abrasive coating inside trim only (not available with D knobs)	Х	X	
	86-	Tactile Warning — Abrasive coating outside trim only (not available with D knobs)	Х	X	
	87-	Tactile Warning — Abrasive coating inside & outside trim (not available with D knobs)	Х	X	
Anti-Vandal Trim AV- 7		Anti-Vandal pull trim (not available with LS & FE trim and Options 1-, 31-, 49-, 50-, 68-, 69-, 76-, 77-, 86-, 87-, DX-or SG-)	Х	-	
Finish Protection	CPC-	Clear Powder Coat (available for 32 & 32D finishes)	Х	X	
Tillisii i Totection	* SG-	MicroShield® antimicrobial clear powder coat	Х	X	
	LB-	ADA Extra large thumbturn; backplate matches rose design chosen	Х	X)
Thumbturns	T1-	Decorative thumbturn; backplate matches rose design chosen	Х	Х	
(See page 7)	T2-	Decorative square thumbturn; backplate matches rose design chosen	Х	Х	
	T3-	Decorative cylinder thumbturn; backplate matches rose design chosen	Х	Х	

^{**} Not available in combination

⁺ Not available with R8200 Series

Cylinder Options

8200/R8200/7800 Mortise Locks

SARGENT ASSA ABLOY

Cylinder Options:

Categories How to Specify		Detailed Description	Cylinder Sizes Available
Conventional Cylinder		SARGENT Conventional Cylinders supplied standard	41-44,46,48,50,52,54,56
	DG1-	SARGENT Degree Key System Level 1 (bump resistant with patented keys)	41-44, 46
	DG1-21-*	Degree Level 1 Construction Master Keying	41-44, 46
	DG1-60-	Degree Level 1 Removable Disposable Construction Core	41-44, 46
	DG1-63-	Degree Level 1 Removable Core	41-44, 46
	DG1-64-	Degree Level 1 Removable Construction Keyed LFIC	41-44, 46
	DG1-65-*	Degree Level 1 Unassembled/Uncombined Core	41-44, 46
	DG1-78-*	Degree Level 1 Exposed Plug (for use with LE3/LE4 escutcheons only)	41-43
	DG2-*+	SARGENT Degree Key System Level 2 (geographically exclusive; bump and pick resistant)	41-44, 46
	DG2-21-*	Degree Level 2 Construction Master Keying	41-44, 46
Degree Key System	DG2-60-*	Degree Level 2 Removable Disposable Construction Core	41-44, 46
	DG2-63-*	Degree Level 2 Removable Core	41-44, 46
	DG2-64-*	Degree Level 2 Removable Construction Keyed LFIC	41-44, 46
	DG2-65-*	Degree Level 2 Unassembled/Uncombined Core	41-44, 46
	DG3-*+	SARGENT Degree Key System Level 3 (geographically exclusive; UL437 certified; bump and pick resistant)	41-44, 46
	DG3-21-*	Degree Level 3 Construction Master Keying	41-44, 46
	DG3-60-*	Degree Level 3 Removable Disposable Construction Core	41-44, 46
	DG3-63-*	Degree Level 3 Removable Core	41-44, 46
	DG3-64-*	Degree Level 3 Removable Construction Keyed LFIC	41-44, 46
C:	10-*	SARGENT Signature Key System (not available with other key systems)	41-44,46,48,50,52,54,56
Signature Key System	10-21-*	SARGENT Signature Construction Key System (Lost Ball)	41-44,46,48,50,52,54,56
Signature Large Format Interchangeable Core (Removable Core)		SARGENT Signature LFIC (removable) Core Cylinder	42, 43, 44 & 46
XC- Key System	11-*	XC Key System (not available with other key systems, unless specified)	41-44,46,48,50,52,54,56
AC- Key System	11-21-*	XC- Construction Key System (Lost Ball)	41-44,46,48,50,52,54,56
	11-60-*	Hardware to accept XC- Permanent LFIC (removable core), disposable plastic core provided	42, 43, 44 & 46
XC- Large Format Interchangeable Core	11-63-*	Hardware provided with XC- LFIC (removable core) cylinder — (Includes masterkeying, grand masterkeying)	42, 43, 44 & 46
(Removable Core)	11-64-*	Hardware provided with keyed construction core to accept XC- LFIC (removable) permanent core ordered separately	42, 43, 44 & 46
	11-70-7P-*	Hardware to accept XC- SFIC (7-Pin) XC- permanent cores, disposable plastic core provided	43 & 46
XC- Small Format	11-72-7P-*	Hardware to accept XC- SFIC (7-Pin keyed construction core provided) cylinder permanent core ordered separately	43 & 46
Interchangeable Cores	11-73-7P-*	Hardware provided with XC- Small format 7-Pin interchangeable core (Includes masterkeying, grand masterkeying)	43 & 46
	11-65-73-7P-*	Hardware provided to accept XC- Uncombinated 7-Pin SFIC (permanent) core — (packed loose)	43 & 46
Construction Key	21-*	SARGENT Lost Ball Construction keying for conventional, XC and Signature Series (N/A with 63- or 73-)	-
System	22-*	SARGENT Construction Split Key System for conventional cylinders (existing systems only) (N/A with 10-, 11-, 63- or 73-)	-
alls. I	51-*	Removable core cylinder (Old style) provided (existing systems only)	142,143,144,146
Old Style Removable Core	52-*	Removable construction core (Old style) permanent core ordered separately (existing systems only)	142,143,144,146

^{*} Options not available with 50 function lockout cylinder

Note: Interchangeable core and removable core cylinders do not meet Security Grade 1 requirements

Cylinder Options

8200/R8200/7800 Mortise Locks

SARGENT

Cylinder Options:

Categories	How to Specify	Detailed Description	Cylinder Sizes Available		
Large Format	60-	Hardware to accept SARGENT permanent LFIC (removable core), disposable plastic core provided (permanent cores ordered separately)	42, 43, 44 & 46		
Interchangeable Core	63-	Hardware provided with LFIC (removable core) cylinder - (Includes masterkeying, grand masterkeying)	42, 43, 44 & 46		
	64-	Hardware provided with Keyed construction core to accept LFIC (removable) permanent core (ordered separately)	42, 43, 44 & 46		
	70-*	Hardware to accept 6- or 7-Pin SFIC permanent cores, disposable plastic core provided	43 & 46		
	72-*	Hardware to accept 6- or 7-Pin SFIC (keyed construction core provided) cylinder (permanent core ordered separately)	43 & 46		
	73-*	Hardware provided with 6-Pin SFIC (Includes masterkeying, grand masterkeying)	43 & 46		
Small Format Interchangeable Cores	65-73-*	Hardware provided to accept uncombinated 6-Pin SFIC (permanent) core — (packed loose for field keying)	43 & 46		
	65-73-7P-*	Hardware provided to accept uncombinated 7-Pin SFIC (permanent) core — (packed loose for field keying)	43 & 46		
	73-7P-*	Hardware provided with Small Format 7-Pin interchangeable core (Includes masterkeying, grand masterkeying)	43 & 46		
	81-*	Hardware provided with housings to accept Keso (83) & Keso F1 (F1-83-) removable cores (permanent cores ordered separately)	172-174,176		
	82-	Hardware provided with SARGENT Keso security cylinder	71-74,76		
Keso & Keso F1	F1-82-	Hardware provided with SARGENT Keso F1 security cylinder (patented)	71-74,76		
Reso & Reso I I	83-*	Hardware provided with SARGENT Keso security removable core cylinder	172-174,176		
	F1-83-*	Hardware provided with SARGENT Keso F1 security removable core cylinder (patented)	172-174,176		
	84-*	Hardware provided with SARGENT Keso construction cores (permanent cores ordered separately)	172-174,176		
Additional Security	BR-	Bump resistant cylinder (available with conventional & conventional XC cylinders only)	-		
Less Cylinder	LC-	Less cylinder – SARGENT supplies standard blocking rings for 1-1/8" cylinders (for longer cylinders order collars/rings separately)	-		
Schlage Keyways	SC-*^	Schlage C keyway cylinder, 0 bitted	#41 Only		
Schlage Keyways	SE-*^	Schlage E keyway cylinder, 0 bitted	#41 Only		
Note: For V-10 Cylinders and information contact ASSA					

 $[\]mbox{\ensuremath{^{\Lambda}}}$ Options not available with Freewheeling Trim

Note: When using Interchangeable Core Cylinders, the ANSI/BHMA Cylinder Grade determines the grade of the lock, even if the lock is certified ANSI/BHMA Grade 1 with a standard cylinder

without	Cylinder Length	SARGENT Cylinder Sizes	Keso Cylinder Sizes	Keso R/C Cylinder Sizes
or in part	1-1/8"	#41	#71	N/A
orir	1-1/4"	#42	#72	#172
whole	1-3/8"	#43	#73	#173
.⊆	1-1/2"	#44	#74	#174
Reproduction	1-3/4"	#46	#76	#176
epro	2"	#48	N/A	N/A
~ [2-1/4"	#50	N/A	N/A
	2-1/2"	#52	N/A	N/A
	2-3/4"	#54	N/A	N/A
	3"	#56	N/A	N/A

^{*} Options not available with 50 function lockout cylinder

How To Order, Finishes, Packaging & Security Screw Chart

8200/R8200/7800 Mortise Locks



How to Order 8200, R8200 & 7800 Mortise Locks

10-	82	71	12VDC	TR	MJ	15	RHR
Options*	Series	Function	Voltage	Roses/ Escutcheons	Trim	Finish	Hand
For all			12VDC		Levers — Pages 5-6, 8		RHR
available	82 R82	1 27100 1 0	Pages 7-12 (With R8200,	FW Trim — Page 13, Push/Pull Trim —	Page 33	RH	
options see Pages	ges Mortise Lock Tor Details Must be specified specified roseless desi	specify "R" for roseless design)	Page 14-15,	Page 33	LHR		
30-32					Knobs — Page 16		LH

^{*} Multiple options can be selected

Finishes

Standard Levers & Knobs	BHW Trim	BHL Trim	BHD Trim	Studio Collection Lever Trim	8200 Coastal Series™ Trim and 8200 Freewheeling Trim	7800 Push/Pull Trim	Description	ANSI/BHMA
03				03	03	03	Polished brass, clear coated	605
04				04	04	04	Satin brass, clear coated	606
09				09	09	09	Polished bronze, clear coated	611
10				10	10	10	Satin bronze, clear coated	612
10B				10B	10B	10B	Oxidized bronze, oil rubbed	613
10BE				10BE	10BE		Dark oxidized satin bronze, equivalent	(613E)
10BL				10BL	10BL		Oxidized satin, bronze, clear coated	614
14				14	14		Polished nickel, clear coated	618
15 *				15 *	15 *		Satin nickel, clear coated	619
20D				20D	20D		Statuary dark bronze, clear coated	624
26				26	26		Polished chrome	625
26D *				26D *	26D *		Satin chrome	626
32	32	32	32	32		32	Polished stainless steel	629
32D *	32D *	32D *	32D *	32D *		32D *	Satin stainless steel	630

^{*} MicroShield® — optional designate SG- option (Available on 15, 26D, and 32D Finishes only) Split Finishes — specify outside finish first, then inside finish example: US26D (outside) / US04 (inside)

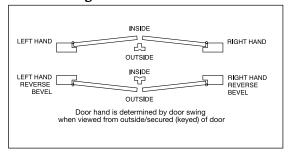
6 Lobe & Spanner Bit packs

	Part Number	Descriptions
82-3855 6 Lobe Bit Pack 6 bits		6 Lobe Bit Pack 6 bits
	82-3856	(sizes- T8, T9, T10, T15, T20, T25, T27) 9/32" Driver Spanner Bit Pack 5 bits (sizes- 6, 8, 10, 12, 14) 1/4" Driver

Packaging

8205 x LNL	approx. 6.1 lbs. (2.7kg)/box	6 boxes/case
8205 x WTL	approx. 7.2 lbs. (3.1kg)/box	6 boxes/case

Door Handing



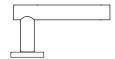
^{*} Multiple options available Wrought Box Strike optional — must order with lockset as WBS- option

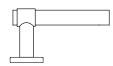
How to Order Gramercy Series Levers

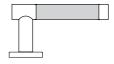


8200 Mortise Locks

Gramercy Series Levers







REM, RGM

RCM

RAG, RAL, RAM**, RAS, RAW

Gramercy Finish Codes

ANSI/BHMA Finish	SARGENT Finish	Gramercy Code*	Description
630	32D	30	Satin Stainless Steel
629	32	29	Bright Stainless Steel
N/A	N/A	ВН	Maple (wood insert)
N/A	N/A	ВК	Black (Santoprene™ or leather insert)
N/A	N/A	BN	Brown (leather insert)

^{*}Code used to specify Gramercy Series finishes only. Use available finishes list to specify desired finish when ordering.

Gramercy Lever Descriptions & Available Finishes

Lever Designation	Lever Description	Available Finishes (AS ORDERED)
RAG	Grooved Insert	2929 or 3030
RAL	Leather Insert	29BK29, 29BN29 or 30BK30, 30BN30
RAM	Satin Metal Insert	2930** only (SEE NOTATION)
RAS	Santoprene Insert	29BK29 or 30BK30
RAW	Wood Insert	29BH29 or 30BH30
RCM	Raised Band	2929, 3030 or 2930**
REM	Plain	2929 or 3030
RGM	Two Grooves	2929 or 3030

^{**}Two-tone finish — grip of lever is 32D, balance of lever is 32. Rose/escutcheon and lock finish will be 32

To order Gramercy Series levers with SARGENT products, see the examples below. When specifying finish, use the last two digits of the BHMA standard finish code, i.e. use "29" for polished stainless, BHMA finish 629

How to Order 8200 Mortise Locks with Gramercy Levers

Options	Series	Function	Voltage	Rose/ Escutcheon	Lever	Finish	Hand
Select from pages 27-29	82	Select from pages 15-21	Specified for electrical functions	Select from pages 5-6	Leather insert	Bright stainless steel with brown leather	RHR, RH, LHR, or LH
10-	82	71	12VDC	LN	RAL	29BN29	RH

 $Gramercy\ Levers\ are\ available\ with\ E2,\ E3,\ E4,\ O,\ CO,\ TO,\ LN,\ CR,\ TR\ roses\ and\ CE,\ TE,\ LE1\ escutcheons$

SARGENT ...

ASSA ABLOY

Multi-Functional Lockbody

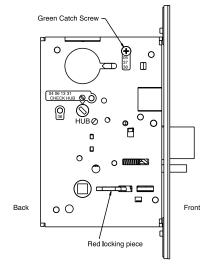
8200/R8200/7800 Mortise Locks

How to Change Lock Function:

The Green Catch Screw must be located in the designated location as specified on the lock case to produce the desired function.

There are three locations: one location for 05, 37 & 38 functions; one location for 04, 06, 13, & 31 functions; and one location for 36 function.

Note: To change to functions 04, 06, 13, & 31, the hub must be at the 45° position as specified on the case before screwing in the green catch screw.



Function & Part Listing for the Multifunction Lockbody

Function	#41 Cylinder	Cyl. Collars	Lever/Knob Requirements	Thumb turn
04 Store Room / Closet (F07)	1	* 1 - 1KB	** Inside Trim Set & *** Outside Trim Set	Not used
05 Office / Entry (F04)	1	* 1 - 1KB	** Inside Trim Set & *** Outside Trim Set	++ 1
06 Store Room / Service	1	* 1 - 1KB	+ Trim One Side Kit, Inside Lever/ Knob & Rose/Escutcheon	Not used
13 Communicating / Exit	Not used	Not used	+ Trim One Side Kit, Inside Lever/ Knob & Rose/Escutcheon	Not used
31 Utility	1	* 1 - 1KB	+ Trim One Side Kit, Inside Lever/ Knob & Rose/Escutcheon	Not used
36 Closet	1	* 1 - 1KB	+ Trim One Side Kit, Inside Lever/ Knob & Rose/Escutcheon	Not used
37 Classroom (F05)	1	* 1 - 1KB	** Inside Trim Set & *** Outside Trim Set	Not used
38 Classroom Security (F32)	2	* 2 - 1KB-2	** Inside Trim Set & *** Outside Trim Set	Not used

*Cylinder Collars: Noted are based on 1-3/4" Thick Doors with standard #41 size cylinders. Other sized doors and cylinders will required different collar sizes and possibly blocking rings - see chart on page 30 of this catalog for details

++ Thumb turn: Rose trims use 130KB thumb turn for Levers, and 130W thumb turn for Knobs.

Escutcheon trims require escutcheon to be ordered according to function/design, to receive thumb turn affixed to it

	Kit Part Number	
Trim One Side Kit	E, O, KW, LN & LW1 (Standard trim only — not for use with Studio levers)	82-3208
Trim One Side Kit	KE & LE (1 & 3) (Standard trim only — not for use with Studio levers)	82-3209
Trim One Side Kit	L Rose & WT	82-3210
Trim One Side Kit	Blank Rose	82-4023

Note: 8200/R8200/7800 mortise locks are certified for all functions including electrical functions and trims without exceptions.

^{**} Inside trim sets include: Inside lever/knob, inside rose or escutcheon, trim pack (spindles, through-bolt screws, set screw, inside adapter plate assembly), trim finish screws (for escutcheons)

^{***} Outside trim sets include: Outside lever/knob, outside rose or escutcheon, outside mounting plate, two through-bolt studs, washers, retaining nut, and cylinder rosettes (for cylinder functions only)

⁺ Trim One-Side Kit includes: adapter assembly, spindle, through-bolt screws and plate adapter assembly. An inside lever is always used with this kit and is used on either side of the door as required

Architectural Specifications

8200/R8200/7800 Mortise Locks

ASSA ABLOY

2.1 Heavy Duty Mortise Locks

- A. Heavy duty mortise locks shall be 8200/ R8200/7800 Series as manufactured by SARGENT Manufacturing Company, New Haven, CT.
- Locks shall meet or exceed the requirements of ANSI/BHMA A156.13 Series 1000, Operational Grade 1, and Security Grade 1 with all standard trims.
- C. Locks shall be easily re-handed without opening the lockbody.
- Locks shall comply with UL 10C positive pressure requirements.
- Locks required for fire doors shall be listed by Underwriters Laboratories for ratings of A label (3 hours) and less, for doors up to 4'0" $(1.2m) \times 10^{\circ} (3.05m)$ and pairs of doors 8'0" (2.4m) x 10'0" (3.05m).
- Construction:
 - 1. Lock functions shall be manufactured in a single-sized case formed from 12 gauge steel minimum.
 - 2. Lock cases shall be closed on all sides and
 - 3. Locks shall have field adjustable, beveled, armored front, with a .125 inch (3mm) thickness minimum.
 - 4. Locks shall have a one piece, 3/4" inch (19mm) throw anti-friction stainless steel
 - 5. Deadbolts, where specified, shall be full one inch (25mm) throw made of onepiece hardened stainless steel.
 - 6. Where required by the Federal Bureau of Prisons, locks can be furnished optionally with stainless steel hubs.
- G. Locks shall have a 2-3/4" (70mm) backset, standard.
- Strikes shall be non-handed with a curved lip.
- To ensure proper alignment, trim, knobs or levers, shall be through-bolted and fully interchangeable between rose and escutcheon.
- Locks shall have brass 6-Pin cylinder,
- Locks shall have a 10 year limited warranty. 2 year limited warranty on electrified locks. Behavioral Health, Mortise: ANSI/BHMA A156.13, Series 1000, Operational and Security Grade 1 mortise type manufactured to accepted OMH requirements with ligature-resistant lever and escutcheon trim. Locksets to be manufactured with a corrosion resistant, formed steel case. Levers and escutcheons are manufactured from stainless steel material. Provide optional lead-lining (lock body), Torx® fasteners, and Antimicrobial coating as specified in Hardware Sets.

M. Behavioral Health, Mortise: ANSI/BHMA A156.13, Series 1000, Operational and Security Grade 1 mortise type manufactured to Office of Mental Health (OMH) requirements with behavioral health lever and rose trim. Locksets to be manufactured with a corrosion resistant, formed steel case. Levers and roses are manufactured from stainless steel material. Provide optional lead-lining (lock body), Torx® fasteners, and Antimicrobial coating as specified in Hardware Sets.

2.2 EcoFlex™ Electrified Mortise Locks

- A. SARGENT 8200/R8200 Electrified Mortise
 - 1. General: ANSI/BHMA certified extra heavy duty, lever type mortise lock conforming to ANSI/BHMA 156.13 Series 1000, Grade 1 requirements and ANSI A117.1 accessibility guidelines. All functions manufactured in a single sized case formed from a minimum 12 gauge steel. Lockset is field-adjustable for handing without opening the lock body with a beveled armored front that is 0.125" minimum thickness and utilizes a onepiece 3/4" anti-friction stainless steel latchbolt. To insure proper alignment, all trim, shall be thru-bolted and fully interchangeable between rose and escutcheon designs. Lock is UL listed and labeled for use on up to 3 hour fire rated openings.
 - a. Backsets: 2-3/4".
 - b. Deadbolt: Optional 1" throw made of stainless steel and 2 hardened steel roller inserts.
 - c. Strikes: Provide wrought boxes and strikes with proper lip length to protect trim but not to project more than 1/8" beyond trim, frame or inactive leaf. Where required, provide open back strike and protected to allow practical and secure operation.
 - 2. Provide access control mortise lock series, type and functions where specified in hardware groups, with provisions below:
 - a. Emergency override access capability with key cylinder retraction of lock latch bolt without necessary electronic activation.
 - b. Inside lever retracts latch and deadbolt simultaneously for free egress.
 - c. Refer to "KEYING" specification section for keying system requirements.
 - d. Lever and finish to match corresponding mechanical locking hardware.

- 3. Locking and unlocking of the lever handle by electronic operation contained completely within the body of the mortise
 - a. Field configurable Fail Safe /Fail Secure by means of an external DIP switch setting.
 - b. Operationally voltage-insensitive 12 to 24 VDC.
 - c. Energy Performance: Maximum standby current required for functional operation not to exceed 50 mA at 24 VDC limiting potential inductive kickback or the need for external
 - d. Functional locking operation not affected by cable runs greater than 500 feet using a minimum 22 AWG wire.
- 4. Monitoring: Optional real time monitoring of latchbolt, deadbolt, door open/closed status and valid egress where specified. Valid egress signaled by activation of the Request-to-Exit (RX) micro switch integral to the inside lever of the lockset on the unsecure side of the door capable of shunting external alarms. Door open/ closed status provided by monitoring the deadlatch and latchbolt in series with optional integrated magnetic door position switch.
- 5. Perform centralized control of the integrated locking functions by means of a single cable run to the access control panel independent of any proprietary power supplies, interface boards or controllers.
 - a. End of line termination points by means of factory pre-wired Molex® connectors and harnesses.
 - b. Source power electrical hard wiring and connections by others.
- 6. Specified Manufacturer: Sargent Manufacturing (SA) — 8200/R8200 Series.



SARGENT Manufacturing Company 100 Sargent Drive New Haven, CT 06511 USA 800-727-5477 www.sargentlock.com ASSA ABLOY is the global leader in door opening solutions, dedicated to satisfying end-user needs for security, safety and convenience