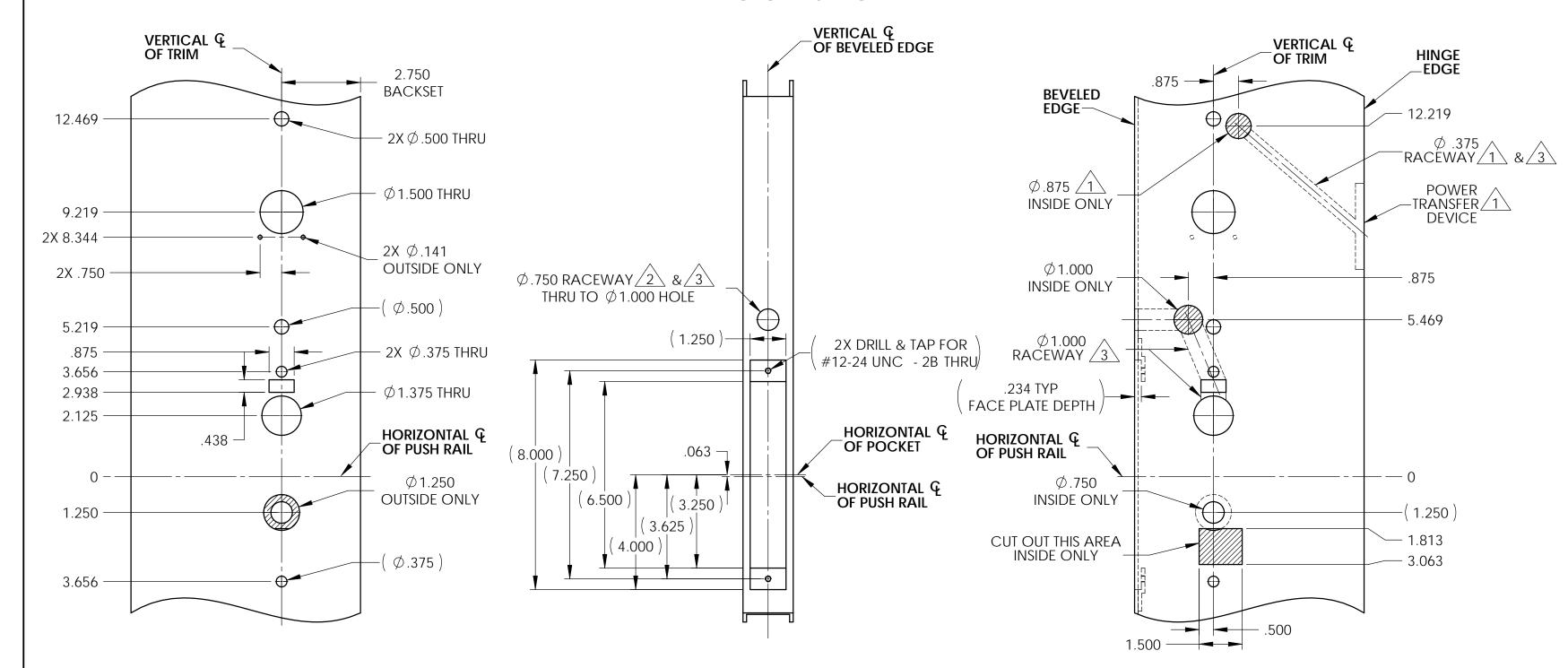
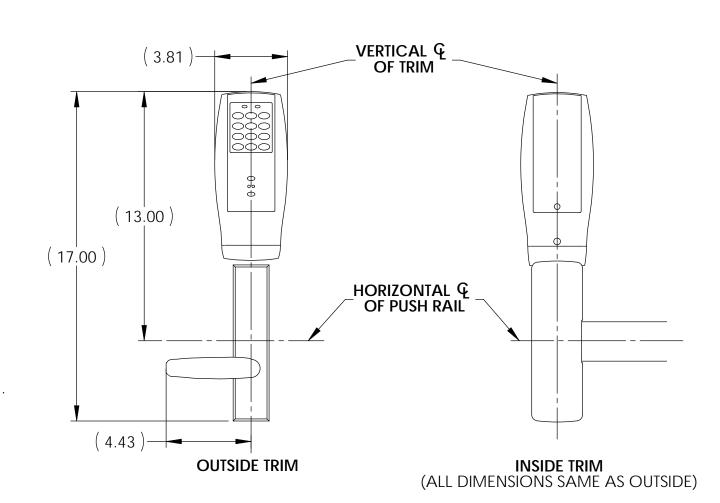
METAL DOOR LHRB DOOR SHOWN



OUTSIDE OF DOOR

INSIDE OF DOOR



BEVELED EDGE EDGE-

HINGE

INSIDE RHRB DOOR

NOTES:

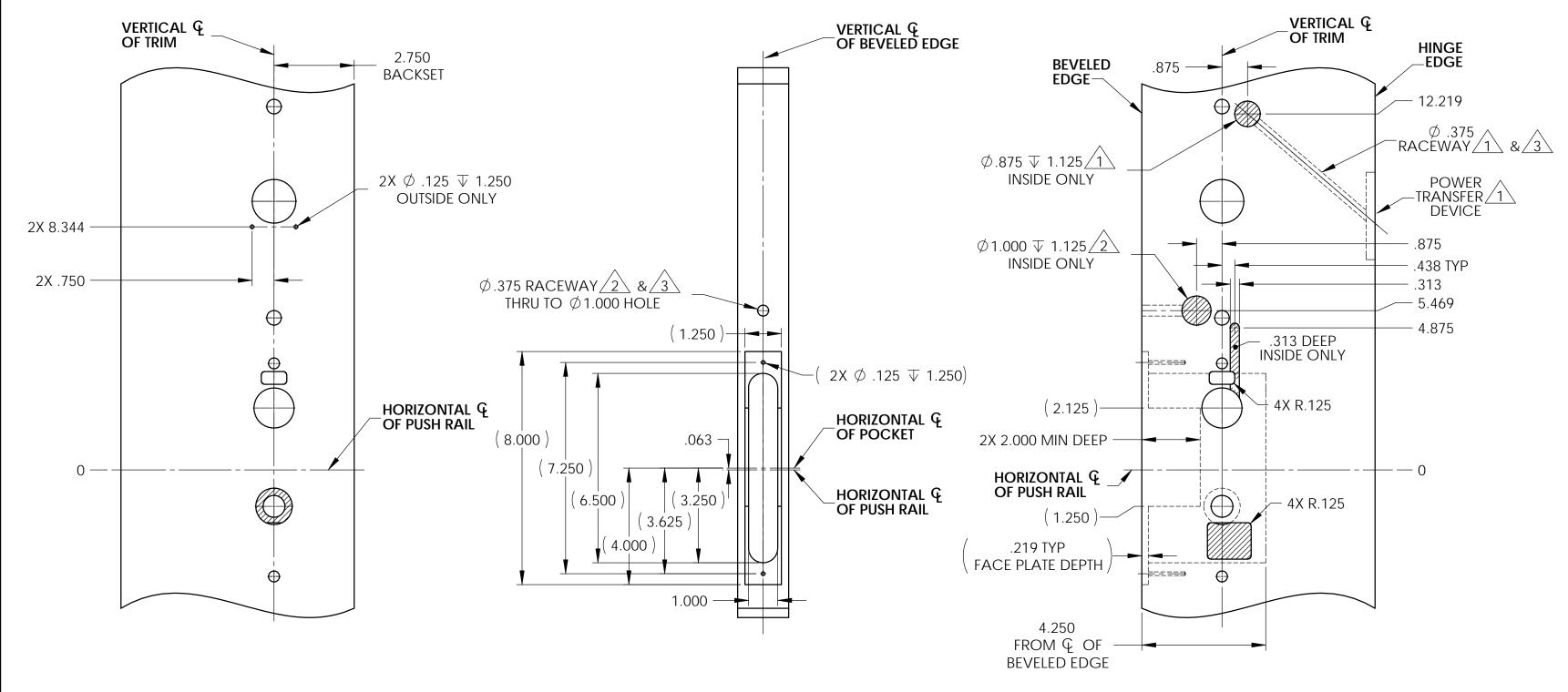
- 1. FEATURES FOR **N1-** (WIEGAND), **S1-** (POWER OVER ETHERNET), AND **91-** (HARD WIRED) PREFIXES ONLY. a. \emptyset .375 RACE WAY FOR ELECTRO LYNX APPLICATIONS REFER TO MCKINNEY TRANSFER CATALOG. b. DOOR MANUFACTURE TO PROVIDE CLEARANCE THRU REINFORCEMENT TO ALLOW INSERTION
 - OF ELECTRICAL HINGE.
- C. CONSULT WITH POWER TRANSFER MANUFACTURER FOR DEVICE CUTOUT.
 FEATURES FOR **\$1-** (POWER OVER ETHERNET), **\$2-** (Wifi) ,AND **N2-** PREFIXES ONLY (DOOR POSITION SWITCH PREP).
 PROVIDE AREA TO BE FREE OF OBSTRUCTION FOR WIRE HARNESS THRU DOOR.
- SUITABLE REINFORCEMENT REQUIRED FOR METAL DOORS.
- BEVEL REQUIRED (NOT SHOWN), PREP TO ANSI A115 SPECIFICATIONS.
 FOR MORTISE LOCK BODY PREP REFERENCE DIMENSIONS REFER TO ANSI/BHMA SPECIFICATION A156.115.
- TOLERANCE ALL DIMENSIONS ±.015.
- FOR WOOD DOOR PREP SEE SHEET 2.

SARGENT Sargent Manufacturing Company 100 Sargent Drive New Haven, CT 06511

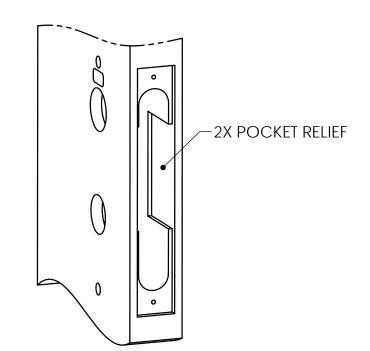
DOOR MANUFACTURE TEMPLATE 8900 MORTISE EXIT DEVICE PROFILE SERIES

release date 21-NOV-11 FEMPLATE NO. 4641 G METAL DOOR (SHEET 1 OF 2)

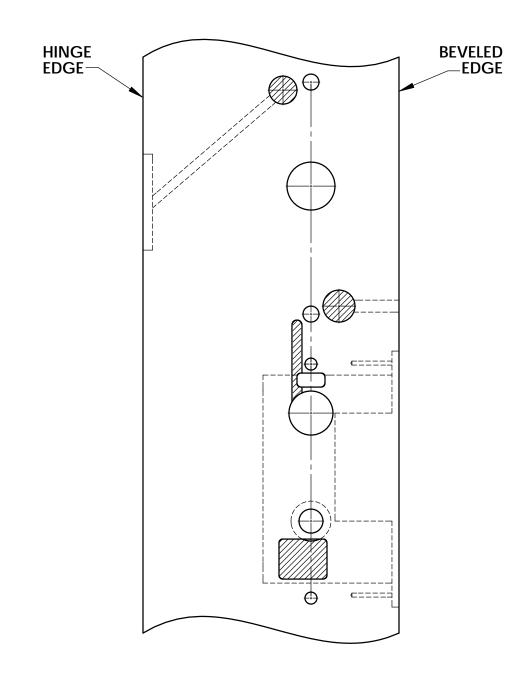
WOOD DOOR LHRB DOOR SHOWN



OUTSIDE OF DOOR



INSIDE OF DOOR



INSIDE RHRB DOOR

SARGENT Sargent Manufacturing Company 100 Sargent Drive New Haven, CT 06511

DOOR MANUFACTURE TEMPLATE 8900 MORTISE EXIT DEVICE

release date 21-NOV-11 PROFILE SERIES
WOOD DOOR (SHEET 2 OF 2) EMPLATE NO. 4641 G

NOTES:

FOR BORED MORTISE BODY PREP REFERENCE DIMENSIONS REFER TO ANSI/BHMA SPECIFICATION A156.115W.
 FOR ALL OTHER DIMENSIONS AND NOTES NOT SHOWN REFER TO SHEET 1.