PREMIUM ELECTRIC STRIKES

ASSA ABLOY

 \bigcirc

YOJAA ASSA



| | ES-5 |
|--|------|
|--|------|

VOLTAGE

Field selectable to match power source of 12, 16, or 24 VAC/VDC.

| CURRENT DRAW/AMPS | | | |
|-------------------|------|-------|--|
| Volts | AC | DC | |
| 12 | .163 | .440 | |
| 16 | .228 | .458* | |
| 24 | .084 | .230 | |

*Requires 16 VDC adapter (P/N VA 7400-16VDC)

Opens
electrically
under 35lbs.
of preload!



Listed for Burglary Resistance (UL1034)

Case

Approx. 1" x 3-3/8" x 1-1/16" deep. Zinc-aluminum alloy.

▼ Fail-Safe/Fail-Secure

Field selectable at time of installation.

Strike Opening

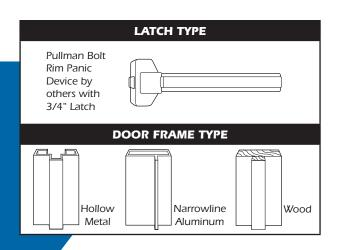
5/8" x 1-7/16" x 9/16" deep. Bolt retainer jaw is stainless steel. Strike accepts Pullman bolt of exit devices without deadlocking bolts.

Mounting Plate/Housing

Measures 1-3/4" x 9" x 11/16" deep. Made of zinc/aluminum alloy. Standard finish in Ritecoat epoxy to match Clear, Dark Bronze Anodized and Black Anodized finishes.



ANSI/BHMA Type EO9321 (Grade 1)



Function

A semi-mortised strike for rim exit devices having 3/4" Pullman type bolts without auxiliary bolts. Provides electrical remote control allowing door to open without actuation of the exit device.

This non-handed strike features an ultra-compact design and a stainless steel split-jaw with over 2400lbs. of holding force in fail-secure mode. The strike releases electrically with up to 35lbs. of door "preload" (pressure exerted on doors by air conditioning systems, warping or misaligned hardware which can disable common electric strikes). Single solenoid operates on 12, 16, or 24 volt AC/DC power. Strikes are equipped with a quick connect plugin type connector.



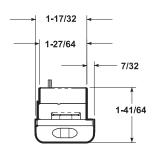


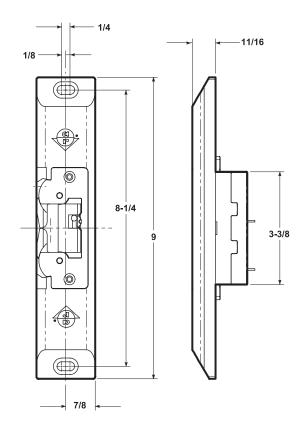
74R1 Electric Strikes

DIMENSIONS

INCHES MILLIMETERS

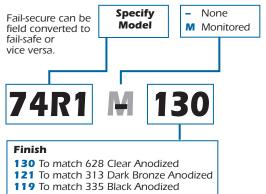
Nominal, subject to tolerance extremes.



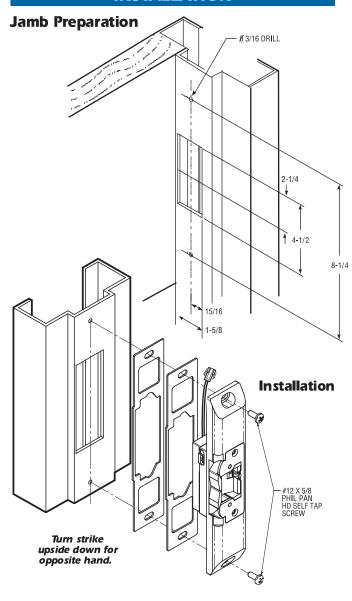


HOW TO ORDER

Specify quantity and the following information.
Order related hardware separately.



INSTALLATION



Individually boxed with mounting plate shims, mounting screws and installation instructions. Shipping weight approx. 2lbs.

OPTIONS

Monitoring - Two internally mounted switches (Form "C") to indicate when the latchbolt is engaged in the strike jaws and a locked/unlocked solenoid status. See page ES-7 for more details.

Power Sources - 4605/4606 Transformer, 4603 Rectifier, and PS-1 Power Supply. See page ES-7 for more details.

ELX-ElectroLynxTM Adapter - Connects Adams Rite electrified products to ElectroLynx system.

16 VDC Adapter - VA7400-16VDC required when using 16VDC power.